UNITED STATES DISTRICT COURT FOR THE DISTRICT OF COLUMBIA

UNITED STATES OF AMERICA,

Plaintiff,

v.

PHILIP MORRIS USA INC., f/k/a PHILIP MORRIS INC., <u>et al.</u>,

Defendants.

Civil Action No. 99-CV-02496 (GK)

WRITTEN DIRECT EXAMINATION

OF

ROBERT J. DOLAN, Ph.D.

SUBMITTED BY THE UNITED STATES PURSUANT TO ORDER #471

Written Direct Testimony of Robert J. Dolan, Ph.D.

Table of Contents

I.	EXPERTISE	1
II.	SUMMARY OF CONCLUSIONS	. 24
III.	THE THREE PURPOSES OF MARKETING	
A.	Stage 1: Analyze the Opportunity and Select Your Customers	. 27
B.	Stage 2: Design a Marketing Program	. 30
C.	Stage Three: Manage and Adopt Marketing Program Over Time	. 41
D.	Marketing Is a Powerful Tool	43
IV.	PURPOSES OF TOBACCO COMPANY MARKETING	. 45
A.	The Cigarette Market	
B.	Defendants' Public Statements About the Purpose of Their Marketing Activities	. 56
C.	Actual Purposes of Defendants' Cigarette Marketing	. 61
D.	Defendants Market to Starters Who Are Primarily Teenagers	. 67
1	. Defendants Set Marketing Objectives Aimed At Starters	. 67
2	. Defendants Track Starters	. 75
3	. Defendants Research Teenagers	. 79
4		
5		
	Financial Success	
6	b b	
E.		
1	· · · · · · · · · · · · · · · · · · ·	
2		104
3		
	Marketing Tool in Deterring Smokers From Quitting	
4		
5	Č.	
F.	Defendants Market to Increase the Consumption Rate	
1		
2		137
G.	Defendants Use Marketing to Increase Public Perceptions of Corporate	
	"Responsibility"	141
	DEFENDANTS' ADAPTATION OF MARKETING PROGRAMS AS MARKET	
C	CONDITIONS CHANGE	143

1 <i>I</i> .	EXPERTISE

- 2 Q. Dr. Dolan, please introduce yourself to the Court.
- 3 A. My name is Robert J. Dolan.
- 4 Q. Have you provided the Court with a copy of your curriculum vitae?
- 5 A. Yes, at U.S. Exhibit 78,528.

6 Q. What is your understanding of the expertise for which you are being offered in this
7 case?

- 8 A. I understand that I am being offered as an expert on marketing, and on the tobacco
- 9 companies' marketing practices in particular.
- 10 Q. Your education and professional experience have been in marketing, is that correct?
- 11 A. Yes. Over my professional career, I have researched, consulted on and taught marketing.
- 12 A. <u>Education</u>

13 Q. Please tell the Court about your educational background.

14 A. In 1969, I received a Bachelors degree in Mathematics from Boston College. In 1976, I

15 received a Masters of Science degree in Business Administration from the University of Rochester,

16 Graduate School of Management. In 1977, I received a Ph.D. from the University of Rochester,

17 Graduate School of Management.

18 Q. What was the topic of your Ph.D. dissertation?

A. My dissertation was entitled "Priority Pricing Models for Congested Systems." Generally, it covered how one could use pricing to best administer a system when there was more demand than supply available. When a system gets congested, a waiting line forms. It makes sense to serve the customers whose cost of waiting is very high before others. My system set the price of service in such a way that waiting customers will truthfully reveal their costs of waiting.

1	Q.	What are some possible applications of your ideas?		
2	A.	The two major ones were in setting airport landing fees and in pricing computer time – back		
3	in the days of centralized computers.			
4	Q.	Was this dissertation work published?		
5	A.	An article I wrote relating to the dissertation was published in the Bell Journal of		
6	Economics.			
7	Q.	What, if any, honorary degrees do you hold?		
8	A.	I was granted an honorary Master's degree from Harvard University in 1986. At the time, it		
9	was the practice that if you were promoted to the rank of full professor with tenure at Harvard, you			
10	were	also granted an honorary masters degree.		
11		B. <u>Employment Positions</u>		
12	Q.	After receiving your Ph.D., where were you first employed?		
13	A.	At the University of Chicago Graduate School of Business.		
14	Q.	What position did you hold there?		
15	A.	From September 1976 to July 1980, I was an Assistant Professor of Management Science		
16	and Marketing. I had a joint appointment, dividing my time between marketing and management			
17	science. Management science is essentially quantitative analysis for business. I taught and did			
18	research in both marketing and management science. Over time, as my interest in marketing grew, I			
19	decided that Harvard Business School, with its links to the practical side of business, would be a			
20	better fit for me. I joined the faculty there with an appointment as an Associate Professor in the			
21	marketing area in 1980.			
22	Q.	For what period of time were you employed at Harvard Business School?		

A. From June 1980 through July 2001, I was employed at the Harvard University Graduate
 School of Business Administration, which I will refer to as the Harvard Business School.

3

Q. Did you hold different positions at the Harvard Business School?

A. Yes. For all my 21 years at Harvard, I had an appointment in the marketing area. From July
1980 to June 1985, I was an Associate Professor of Business Administration. In 1985, I was
promoted to professor with tenure at the school. In 1990, I was named a chaired professor, the
Edward W. Carter Professor of Business Administration.

8 Q. Can you explain the responsibilities you had in those three positions?

9 A. Generally, my duties at Harvard Business School involved research, teaching and course 10 development, and administration. I conducted research on marketing issues, and published my 11 findings in books, journals and technical notes. In addition, through the time period, I developed 12 teaching materials, designed courses and taught students.

13 Q. Could you describe your teaching responsibilities at the Harvard Business School?

14 A. When I started at the Harvard Business School, I was an instructor in the marketing course 15 required of all MBA students in their first year at the school. It was a very comprehensive course 16 that covered all aspects of marketing. I later developed and taught my own elective course on new 17 product development that was offered to MBA students in their second year. I then taught 18 marketing in Harvard's senior executive program, the Advanced Management Program, for a 19 number of years. Finally, in the four years just before I left Harvard, I served as course head and an 20 instructor in the marketing management course required of all MBA students in their first year at 21 the school.

Q. Did you teach both undergraduate and graduate students at the Harvard BusinessSchool?

A. At Harvard Business School we offered no undergraduate courses so I taught only graduate
 students (MBAs) and executives. I also was regularly involved teaching Ph.D. students.

3 Q. Can you estimate the number of graduate students you have taught?

4 A. Something on the order of 3000 over the twenty-eight years I have been teaching.

5 Q. What were your responsibilities as course head at the Harvard Business School?

6 A. In addition to teaching my own group of 85 students, I had overall responsibility for the

7 development and delivery of the course to the entire MBA class of over 800 students. In this

8 capacity I led a team of five or six faculty in the development of the course and its delivery to

9 students. I had to decide what topics we would cover and the specific teaching materials we would

10 use. A significant part of my job was training the faculty assigned to me in the art of case method 11 teaching for which Harvard Business School is noted. The teaching group met for about five hours 12 per week to go over the teaching approach we would use in each of the classes for the week. I also

sat in on many of the professors' classes so I could provide "on-the-job" training in teachingmethods.

15 Q. Did you also hold administrative positions at the Harvard Business School?

16 A. Yes.

17 **Q.** What positions?

A. From 1986 to 1994, I was the Marketing Area Chairman. From 1996 to 1997, I served as
one of the MBA Program Faculty Chairs.

20 Q. Please explain your responsibilities as the Marketing Area Chairman at the Harvard
21 Business School.

A. We had about 20 marketing faculty at the Harvard Business School. My responsibility was
to develop a strategy for the group of marketing faculty and manage its day-to-day operations. I

1 consulted with the Dean and other senior administrators at the school to develop the plan via which 2 the marketing area could deliver the maximum value to the school. This involved being aware of 3 the latest marketing developments and working with firms so we could sense where the marketing 4 field was headed. This was a key to our faculty recruiting plan as we had to identify the type of 5 marketing expertise we wanted to have in the group. For example, we might look to see if we 6 needed to attract a scholar on Internet marketing issues, on international marketing, or on marketing 7 ethics. I was also responsible for the professional development of all the marketing faculty in the 8 group. I worked with them to ensure the success of their research programs. I was ultimately 9 responsible for the full set of marketing courses we offered to the students at the school and which 10 marketing faculty had a particular assignment.

11 Q. Please explain your responsibilities as the MBA Program Faculty Chairman at the 12 Harvard Business School.

A. In 1996, we expanded the size of the MBA program so that the program had 11 groups of 85 students each. We decided that was too many for any one faculty member to manage so we split the duties up among three faculty. I had responsibility for four sections. My job was to ensure that the whole educational process was working for these students. If there was a problem in one of the courses, I would consult with the course head for that course to rectify it. I counseled students experiencing academic difficulty and helped with any personal issues impacting their studies.

19 **Q**.

What is your current position of employment?

A. Currently, I am the Dean of the Stephen M. Ross School of Business at the University of
Michigan. I also serve as the Gilbert & Ruth Whitaker Professor of Business Administration at the
school. I am also the President of the William Davidson Institute. This Institute studies issues
related to emerging economies and is located at the University of Michigan.

Q. When did you begin serving as Dean of the University of Michigan Business School?
 A. July 2001.

3 What are your responsibilities as Dean of the University of Michigan Business School? 0. 4 A. I guess the easiest way to explain it is that a Dean is basically the equivalent of a Chief 5 Executive Officer of a company. Our budget is about \$110 million per year; we have about 3,000 6 students, 125 full-time faculty and 75 part-time faculty. My duties include setting a vision and 7 strategy for the school, hiring faculty and staff to execute that strategy, marketing the school to 8 prospective students, managing the finances of the school, coordinating with the central University 9 Administration and fundraising for the school.

10 Q. Could you explain what you mean by setting a vision and a strategy for the school?

A. Sure. It is my job to set the course of the school, i.e. decide what type of institution we want
to be and what kind of contribution we want to make to society. In this, I consult with the faculty,
alumni, and University Administration. I need to bring the faculty together to implement this
strategy. And, I need to make sure the strategy resonates with alumni because we need their
financial support to execute it.

16 Q. What strategy have you set for the University of Michigan Business School?

A. We try to set ourselves apart from other business schools offering MBA degrees. There are
lots of really fine MBA programs in the country. My goal was to set out an identity for ourselves so
we could compete for students, faculty and alumni support with the well-known "brands" in our
business, e.g. private institutions like Harvard Business School, Wharton, University of Chicago,
Northwestern and Stanford. Our approach is captured in our motto of "Leading in thought and
action." We train our students in the essential business concepts. We make sure they have

exposure to the right "thought" in our classrooms. We also give them the opportunity to apply these
 concepts to real-world situations – this is the action part.

3 Q. Could you explain what you mean when you say hire faculty and staff to execute that 4 strategy?

5 A. Business schools are always competing for the top talent. Part of my job is to make sure we 6 have the financial resources to pay competitive salaries, but also I have to help attract the best 7 people to the school with a motivating message about who we are, what we are trying to do and 8 why the school would be a great place for them to work.

9 **Q**. Could you explain what you mean by marketing the school to prospective students? 10 A. We compete with schools like Dartmouth, MIT, Harvard, Wharton, Duke, Chicago, 11 Northwestern and Stanford, among others, for the top students in the world. I first have to make 12 sure that I have a "product" they want, i.e. I need to have the kind of educational experience they 13 are looking for. Then, I have to make sure they know about us and our distinctive approach to 14 business education. Then, I have to figure out how to "price" what we offer, i.e. what tuition we 15 charge. But, this whole process starts with us figuring out what kinds of students we want joining 16 us. We don't just go out and try to attract everyone who is thinking about going to business school. 17 We focus on certain people for example with significant work experience. Once we have focused 18 on a certain group, I have to make sure we have the product to attract them and also that they know 19 about this product. Then I have to make the tuition side works out – offering "need" scholarships to 20 some who cannot afford to pay and "merit" scholarships to some who are really attractive to have as 21 part of the school. So, working with my Director of Admissions and my Communications group, in 22 addition to serving as Chief Executive Officer of the School, I also effectively serve the functions of

the Chief Marketing Officer of the School, applying the marketing lessons I have taught for many
 years.

3 Q. Has your position as Dean provided you additional understanding of the field of 4 marketing?

A. Yes. Since obtaining my Ph.D. in 1976, I have consulted with and advised many companies
on their marketing strategies. For the past three years, as Dean, I have been responsible for actually
doing it myself, i.e. I had to put into practice for the University of Michigan Business School myself
the marketing principles I had espoused to others for years. So, my last three years as Dean really
deepened my understanding of how marketing works.

10 Q. Is the University of Michigan Business School nationally recognized?

A. Yes it is. We received a lot of recognition in September 2004, when we received the largest gift ever given to a business school. This \$100 million gift was over 60% larger than any single gift previously given to a business school. It was something I had been working on with the donor for a couple years. This led to the school being named the Stephen M. Ross School of Business. This news was covered in about 150 newspapers.

Q. Is the University of Michigan Business School nationally recognized for the quality of its programs?

A. Yes. In my mind, the two most important "ratings" in our world are those published
annually by the *Wall Street Journal* and every other year by *Business Week*. The *Wall Street Journal* poll is based on how recruiters judge the quality of your MBA graduates; the *Business Week* poll is roughly one-half recruiters' judgments and one-half student satisfaction. On
September 21, 2004, the *Wall Street Journal* ranked us as the top business school in the country. In

the article about us, it cited our distinctive approach of merging "thought and action." On October
 7, 2004, *Business Week* ranked us sixth, up from the eighth position we held two years ago.

3 Q. What schools were ranked ahead of you in the *Business Week* poll?

4 A. The "top 5" in *Business Week* were the same as two years ago: Harvard, Wharton,

5 University of Chicago, Northwestern, and Stanford. So, it is a strong group.

6 Q. How many students do you have at the University of Michigan Business School?

7 A. We have approximately 860 "day" MBA students, 1000 evening MBA students, 130

8 Executive Program MBA students, and 50 Global MBA students in a program we run in Korea and

9 Japan. In addition, we have 650 undergraduates seeking a BBA degree, 65 students seeking a

10 master's degree in accounting and about 100 Ph.D. students. We also have a non-degree executive

education operation that generates about \$20 million in revenues annually.

12 **Q.**

9. What is the William Davidson Institute, where you serve as president?

13 The William Davidson Institute is a research operation set up in 1992 at the University of A. 14 Michigan to study issues arising in transitional economies, i.e. those moving from communistic to 15 capitalistic systems. We have since broadened our focus to cover emerging markets more 16 generally. The Institute does research and seeks to influence academics, policy makers and 17 practitioners with its findings. For example, recently there has been lots of discussion about 18 outsourcing of jobs by companies to foreign countries like India. We have undertaken research to 19 investigate key questions related to this issue. For example, what types of jobs were really 20 threatened? What incentives does a firm have to pursue outsourcing or "offshoring"? What kind of 21 governmental policies might help the situation? 22 We worked with former Secretary of State Madeleine Albright on these issues and presented

23 a conference on Capitol Hill to inform decision makers. Secretary Albright has been a

Distinguished Scholar at the Institute for the past three years. Currently, we continue our research
 on what we call "globalization of services." We plan to publish papers and hold additional
 conferences.

What are your duties as President of the William Davidson Institute?

A. I oversee the operations of the Institute and work with its Executive Director to set the
strategy for the organization. The Executive Director works full-time on Institute issues and has
day-to-day responsibility for operations. I evaluate the Executive Director's performance and
recommend appointments or renewal of appointments as Executive Director to the Institute's Board.
The current Executive Director and I set the research direction of the Institute and the scope of

10 activities. We also prepare and recommend a budget to the Board.

11

4

Q.

C. <u>Scholarly Work and Publications</u>

12 Q. What is the focus of your scholarly work?

13 A. Since 1980 it has been marketing.

14 Q. Has your academic work been published?

A. Yes, I have authored or co-authored a number of textbooks on marketing management as
shown on my curriculum vitae. I have also authored or co-authored 24 articles. About half of these
articles were written for an academic audience and published in peer-reviewed journals, such as the *Journal of Marketing*. Others were written for a managerial audience. To best reach that audience,
I published in outlets like the *Harvard Business Review*.

20 Q. Have the textbooks that you have authored or co-authored been used at business
21 schools?

A. Yes, they have been. Many schools have relied on the work of myself and Harvard
colleagues as the foundation of their marketing courses.

1	Q.	Generally, what subjects have you written about in these textbooks?
2	A.	For most of my books, the topic is marketing management. These are fairly comprehensive
3	treatm	nents of the major issues one faces as a marketing manager, e.g. how do I:
4	•	Analyze the market to figure out what customers want?
5	•	Select a specific group of people to pursue?
6	•	Design a product to meet customers' needs?
7	•	Get that product made available to customers in an efficient way?
8	•	Develop and compensate a sales force?
9	•	Develop and execute a communications campaign to inform and motivate customers to buy
10		my product?
11	•	Set a price to generate maximum profit?
12	•	Change my program over time as the market changes?
13	Q.	Do any of your books focus on specific areas of marketing?
14	A.	Yes. My book Managing the New Product Development Process is focused on how to
15	gener	ate ideas for new products, test new product concepts with consumers, and then bring a new
16	produ	ct to market. In this book, I brought together the materials I developed at Harvard and some
17	other	materials that I used in my new products class there. The purpose was to provide a book that
18	profes	ssors and students elsewhere could use as the main text in a new products course.
19	Q.	Have you written any other specialized books?
20	A.	Yes. In 1996, I wrote a book on pricing that was directed to marketing managers, and less
21	intend	led for class room use. I wrote this with a professor from Germany so we could together
22	gener	ate a book with international coverage and appeal. It was called <u>Power Pricing: How</u>
23	<u>Mana</u>	ging Price Transforms the Bottom Line.

1 Q. What topics do you cover in your articles?

A. Articles, being shorter than books, tend to be more specialized or focused. So, while I have
expertise in the general area of marketing management and have authored or co-authored books on
that broad topic, the particular areas of focus of my articles have been product policy and pricing.

5 Q.

What do you mean by product policy?

- A. Product policy is a term we use in marketing to cover decisions a firm has to make about the
 array of products to be offered to customers. These questions include:
- 8
- What features should a product have?
- 9 How many varieties of the product should be offered?
- Should the same product be offered worldwide or should different products be
 offered in different countries?

We can look at Coca-Cola's product policy for an example. In 1985 Coca-Cola decided that Coke should be reformulated because it was losing out to Pepsi in taste-tests. Coca-Cola quickly decided this reformulation was a mistake and switched back to the original formulation. It later decided that it would offer many varieties of Coke, e.g. Regular Coke, Diet Coke, Caffeine-free Coke, Cherry Coke, Vanilla Coke, etc. Finally, on the question of standardizing your product around the world or not, Coke markets essentially the same products worldwide. These are all elements of Coca-Cola's product policy.

19

Q. What do you mean by pricing?

A. Pricing is the process of deciding the amount to charge your customers for your product. It involves not only setting the "list price" but also what discounts might be offered (e.g. "20% off if you buy 3 or more") and other terms and conditions of the sale.

Q. Your curriculum vitae lists a number of case studies at pages 2 and 3. What is a case study?

A. A case study is based on research about a firm facing a management problem. In developing the case, the case writer analyzes the situation of the firm and tries to focus on important decisions the firm has. The written case (which would typically run about 15 pages or so) forms the basis for discussion in a classroom setting. Harvard Business School is well known for its case writing activity and for basing virtually its entire MBA program on case discussions.

8 Q. Can you describe the process of writing a case?

9 A. There are two kinds of cases – ones you write with the cooperation of the firm and ones in
10 which you just rely on publicly available information about the firm.

11 Q. Can you describe the process of writing a case when you have the firm's cooperation?

12 A. Probably the best way to answer this is to give a description of a typical situation. One of 13 my cases which is very well known in academic marketing circles is on "Launching the BMW Z3 14 Roadster." I was the head of the required marketing management course at Harvard at the time 15 BMW was introducing its first convertible car, the Z3. I was interested in BMW's marketing 16 strategy for this car which was to really downplay traditional marketing approaches, like advertising 17 on television or in magazines, and instead to introduce the car to the public by having it driven by 18 James Bond in the new spy movie "Goldeneye." This represented an entirely new marketing 19 approach. The objective was to use the product placement in the movie to create "buzz" about the 20 product through a wide set of potential customers. I thought it would be a great situation to discuss 21 in our marketing class. So, I set out to write a case which would serve as the basis for the 22 discussion. I knew some of the senior executives at BMW so I called them to ask if a junior faculty 23 member and I could come talk to them, and possibly develop a case study on the BMW Z3 launch.

1 BMW agreed so this faculty member and I went to BMW's United States headquarters. There, we 2 interviewed relevant senior executives about their decision on marketing the Z3. We asked for and 3 reviewed relevant marketing plans from BMW. We needed to understand the "4 C's": their 4 company's skills and objectives, the customers they were trying to attract, the competitors they 5 would face, and the channels they would use to get the product to market. This is a pretty standard 6 framework I and many others regularly use in analysis of marketing situations. We supplemented 7 the data we obtained from BMW with research in the library and on-line. We then developed a 8 draft of the case which showed us where we needed additional data to complete the study. With this 9 knowledge of additional data needs in hand, we went back to BMW and asked for and received 10 more information. We then completed our draft and sent it to BMW for approval.

11 0

Q. Why did you send the case to BMW for their approval?

12 A. Two reasons. First, it was Harvard Business School policy that once you approached a 13 company for help in researching a case about that company, you could not use or publish the case 14 without their formal permission. Frequently, a company would reveal confidential information to 15 Harvard faculty for background understanding to write a case, but the company did not want that 16 information disclosed in the case because that would make it known to their competitors. Before 17 you "go public" with a case you want to make sure you were not revealing anything the company 18 did not want you to. A good example of a piece of data they wanted kept confidential would be 19 their cost of producing an item. The second reason for sending a case to the company was you 20 wanted the company's check on "did we get this right -have we accurately captured the situation"?

21

Q. Did BMW approve the case?

A. We made a couple of minor changes that BMW requested and then BMW approved it.

23 Q. What happened then?

A. We used the case as the basis for a class discussion at Harvard Business School in the first
 year marketing course I was running. BMW's Vice President of Marketing came and sat in on the
 discussions. The case was a great success.

4 Q. How do you know it was a success?

5 A. First, BMW told us that it really captured the reality of their situation. Then, the class
6 discussions were great – providing deep learning for the students.

- 7 Q. What happens after a case is used at Harvard Business School?
- 8 A. With the permission of the company discussed in the case, Harvard Business School

9 Publishing publishes the case and makes it available for sale to others. It typically charges about

10 \$5.00 per copy. Individuals can buy cases but the major market is professors and students at other

11 schools who use cases in their classes.

12 Q. Did anyone outside Harvard buy the "Launching the BMW Z3" case?

13 A. Yes. It has been one of Harvard's best sellers ever since it was published.

14 Q. How many cases have you researched and written?

A. Nineteen cases or case series. A case series has multiple parts, which we customarily call the "(A) case" and the "(B) case," etc. You might write the (A) case to take the story up to one point in time. Then, you follow it with a (B) case which tells what happened in the next year and then poses new questions. Fourteen of my nineteen cases or case series involved field research with cooperating companies.

20 Q. You mentioned that the BMW Z3 case was officially designated a "best seller" by

21 Harvard Business School Publishing. Are any of your other cases "best sellers"?

- 22 A. Yes. Currently five of my cases are designated as best sellers.
- 23 Q. Are cases peer reviewed prior to publication?

A. Not in the formal way that academic journals are peer reviewed. When developing a case,
 you typically ask colleagues for comments but there is no formal review prior to publication other
 than the company review I described earlier.

4 Q. How do you know what other academics think of the quality of your research efforts
5 on cases?

A. Some people will comment to you, but the best indication of their valuation of your research
on cases is whether they adopt the case for use in their course or not.

8 Q. To your knowledge did many of your colleagues at Harvard or other academics adopt

9 your case studies for use in their courses?

10 A. Yes. My cases are very widely used and have stood the test of time. For example, one of my
11 best seller cases was written in 1982.

12 Q. On pages 3-4, your curriculum vitae lists textual notes you have authored that are also

13 published by Harvard Business School. What is a textual note?

14 A. It is a paper usually written with students in mind to explain some concepts or methods you

15 want them to be familiar with prior to coming to class and engaging in case discussions.

- 16 Q. How many textual notes have you published?
- 17 A. Twenty-two.
- 18 Q. Are any of these on Harvard's "best seller" list?

19 A. Yes, seven. These range from an overview note on developing a marketing strategy to more

- 20 focused notes. For example, two of my widely used notes are specifically on analyzing consumers
- 21 and developing a communications plan.

22 Q. How many copies of your cases and textual notes has Harvard Business School

23 Publishing sold to individuals outside Harvard Business School?

4		XX 7 11 · · · · · ·
	A	Well over one million copies.
-		

2 Q. Do you know the revenue Harvard generated just in the last year selling your

3 materials?

4 A. Yes, over \$300,000.

5 Q. Are some of your materials still used at Harvard Business School?

A. Yes, a number of my cases are still taught and my textual notes are still assigned to students
even though I no longer teach there.

8

D. <u>Editorial Boards and Reviewing</u>

9 Q. Have you served on the editorial board of, or as a reviewer for, any journals?

10 A. Yes, in the past, I was a member of the Editorial Review Board of the *Journal of Marketing*

11 and *Marketing Science*. I was also an Area Editor for *Marketing Science*. My duties as Dean

12 preclude me from maintaining as active a role with journals as in the past but I am currently a

13 member of the *Journal of Public Policy and Marketing*.

14 E. <u>Consulting</u>

15 Q. Have you advised any companies on marketing issues?

A. Yes. As shown on my curriculum vitae, over the years, I have had experience with a wide
range of organizations on marketing issues. For example, I advised a governmental organization,
NASA, on how to price zero-gravity experiments on the space shuttle. At the other end of the

- 19 spectrum, I have advised several start-up companies on how to get a new product developed and
- 20 launched.

21 Q. Have you served on the boards of any publicly traded companies?

1 A. Yes. I have served on three public boards: Warnaco, an apparel manufacturer; Knoll, a

2 manufacturer of office furniture; and Precise Software, a provider of software to companies,

3 enabling them to better manage their data and computer networks.

4 **Q.**

Q. What role did you play on these boards?

5 A. In each situation, I was sought as a director to provide oversight of business operations and

6 also to be a long-term advisor on marketing activities who understood all aspects of the business.

7 Q. Have any organizations engaged you to teach marketing management to their

8 executives?

9 A. Yes, many.

10 Q. Can you name a few?

A. Some examples would be Allied Signal, Bethlehem Steel, Chase Manhattan, Citicorp, the
 Ethicon Division of Johnson & Johnson, Ford Motor Company, General Electric, IBM, 3M, Merrill
 Lynch, and Xerox.

14 Q. What specifically did you teach the executives at these firms?

A. It varied. Sometimes it was pretty general – teaching all aspects of marketing such as
analyzing a market to understand consumer wants, designing products, developing a plan to
communicate to customers, getting the product to consumers, and pricing. My assignment at
Xerox, for example, was of this type.

19 Q. And on other occasions would the firm ask you to focus on a particular topic?

A. Yes, that's right. Often it would be to educate the executives about one of my specialty
areas, product policy or pricing. For example, my work for Allied Signal and 3M was in the pricing
arena. Sometimes a firm would want me to focus on a particular business sector and the marketing
challenges there. For example, lots of the work I did for IBM was general marketing management,

but once IBM asked me to develop a seminar for their sales managers responsible for selling to
retailers, so the sales managers could better understand how retailers worked, the challenges they
faced, and how information technology might help them.

4

Q. How is your consulting work relevant to this case?

A. Working with many of the leading firms in the country, either teaching their executives or
working with them on problems, has enabled me to see how marketing really works – how it gets
done within large corporations. I know the processes a large, multinational company is going to use
to market. And, I know the type of marketing planning documents a firm like Philip Morris or the
other tobacco companies is going to have, and how it developed them.

10

F.

<u>Expert Witness Work</u>

11 Q. Have you served as an expert witness in other litigation?

12 A. Yes. I have served as an expert in over fifteen cases.

13 Q. Have all of these been tobacco related?

14 A. No. I have served as an expert in many cases unrelated to tobacco.

15 Q. Let's talk about those cases first, and then I'll ask you about your tobacco-related

16 expert work. In what types of non-tobacco related cases have you served as expert?

A. I have been involved in a number of cases about different intellectual property issues. My
first case was in the late 1980s for Polaroid in its litigation with Kodak over Kodak's violation of
Polaroid's instant camera patents. The main purpose of my testimony in that case was to describe
how the market would have evolved but for Kodak's entry into the instant camera market. This
involved analyses of research data on consumers, Kodak's marketing activities and Polaroid's
capabilities. I had to develop an opinion of the power of the Kodak brand relative to Polaroid. This

marketing issues in a number of technology-driven fields, e.g. auto-focus cameras, cardiac stents,
 pharmaceuticals and internet browsers.

3 Q. How many of your cases involved analyzing a company or companies selling to 4 individual customers, i.e. the public at large, rather than businesses?

5 A. Many of them. For example, I've worked on three cases involving cameras, one on 6 toothpastes, and another on pens. A number of cases I worked on involved selling both to 7 companies and individuals, e.g. spreadsheet software, Internet browsers, ink-jet printers, and 8 personal computers.

9 **Q.** In how many tobacco-related cases have you served as an expert?

10 A. I was an expert in two state cases, the State of Minnesota and Blue Cross and Blue Shield of

11 Minnesota v. Philip Morris, Inc., et al. and the Commonwealth of Massachusetts v. Philip Morris,

12 Inc., et al. In the Minnesota case, I provided both deposition and trial testimony; in the

13 <u>Massachusetts</u> case, I provided deposition testimony only. In both cases, I described the marketing

14 activities of the firms in the cigarette business in the United States from 1954 onward, and offered

15 conclusions about their marketing practices.

16 Q. As part of your work on the Minnesota case, did you review the deposition and trial

17 testimony that Defendants' employees gave in that case?

A. Yes, I reviewed the testimony of executives such as Geoffrey Bible, James Morgan, Andrew
Schindler, and Lynn Beasley and other testimony of executives related to tobacco company
marketing practices.

21 Q. Do you have a particular methodology that you use in your expert witness cases?

1 A. Yes. I have been doing this type of work for about 15 years now so I have developed an 2 approach or method I apply across very different kinds of issues and different kinds of products. 3 My approach to expert work is very similar to the approach I use in developing my case studies. 4 **Q**. Could you describe that methodology? 5 Yes. In describing a marketing situation, I usually use the 4 C's framework to organize my A. 6 thinking and data collections. I have to understand: 7 Company's goals, strengths, and weaknesses • 8 • Competitors' strategies 9 • Customers' preferences and perceptions 10 Channels' role in the process (i.e. how the company is going to reach customers) • 11 If you can develop a good understanding of what customers are like and what they want, that is a 12 key first step. So, that's the first thing I try to develop, for example in Polaroid, it was critical to 13 figure out how much customers valued the "instant" feature Polaroid cameras offered. In 14 Honeywell v. Minolta, the case, or my part of it anyway, revolved around understanding how much 15 customers valued the "auto-focus" feature that Minolta was first to bring to the market in its camera. 16 Both Polaroid and Kodak had lots of market research data on this which were available to me. 17 Basically, I sorted through enough of it to get a consistent view on consumer behavior. After a 18 while, a pretty coherent picture emerged. I did not read every Polaroid marketing plan, every 19 Kodak market plan, or review every piece of research either did on consumers. But I looked at 20 enough reliable data to be able to sort out any disparities and get to a general conclusion on 21 consumer behavior.

22 Q. How do you look at the "4C's"?

1 A. I look at the "company" and "competitors" together. Most of the time in my expert witness 2 work there is some focal company, e.g. Minolta auto-focus cameras or Hewlett-Packard in printers. 3 I try to understand the strengths that the firms in the industry bring to playing the game. I can 4 usually get a good sense of this from a company's own marketing plans where it often discusses its 5 position in the market and then relative strengths and weaknesses. With regard to the "channels," I 6 analyze how the manufacturers get their goods to the consumer. This is the other component you 7 have to understand to really know how the market works. Do they use partners, like retailers? 8 What functions does each entity perform?

9

Q. And you used this approach in other expert witness assignments?

A. Generally, yes. Sometimes, there is so little germane research on an issue you can look at
all the germane research. For example, there was so little data on the importance of stripes in
AquaFresh toothpaste from company files, you could analyze all of it. Generally, though, in
litigation involving large firms over a number of years, you don't look at all documents relating to a
particular question. You start with what might be key ones and keep going until you have a
consistent view. It is the same thing you do in a consulting assignment or case writing engagement.

16

Q. Can you explain that process further?

A. Yes. There are three steps: (1) make sure that you have sufficient data; (2) make sure that you are using reliable data; and (3) triangulate. By triangulate, I mean: are the different sources of data leading you to the same conclusions? When you look through a different lens, do you still see the same thing? You have to keep looking until you see clearly and are able to resolve any seeming inconsistencies.

22 Q. How are the cases you researched and wrote relevant to your testimony in this case?

1 A. Yes. Through my case writing I have developed an approach or framework for collecting, 2 analyzing and summarizing data about what a firm is doing and why. I generally apply that same 3 basic approach from case writing in my expert witness work, including this case. Before I make 4 any judgments. I have to develop a solid description of what is going on. In most of my case 5 writing, I have direct access to the executives involved for interviews. The parallel in expert 6 witness work is interviews with executives from companies on the side of the case you are on and 7 depositions of executives on the other side. Through my case writing I developed a process of 8 gathering data and boiling it down to essentials to get a concise, yet deep and accurate, portrayal of 9 key facts of the situation. In case writing, this forms the basis for students making judgments in 10 class. In expert witness work, this and my marketing expertise form the basis for my conclusions 11 and judgment.

12

Q. Is the same true for the textual notes you have written?

13 Yes. Collectively, my notes cover just about all aspects of marketing. So, they provided a A. 14 framework for analyzing the tobacco companies' behavior. My note on marketing strategy, for 15 example, explains all the processes a firm should go through to develop its marketing approach to 16 its customers. So, I had all these steps in mind as I went through documents in this case so I could 17 develop a good descriptive sense of what the tobacco companies were doing in terms of their 18 marketing strategies and the data they were relying on. Then I also have more detailed notes on 19 specific elements of marketing which helped me to "drill down." For example, my integrated 20 marketing communications note describes all the possible ways of communicating with prospective 21 customers and how different approaches complement one another. I used the framework of that 22 note to look at the communications activities of the tobacco companies.

23

1 II. SUMMARY OF CONCLUSIONS

2

Q. Can you summarize the conclusions you have reached in this case?

A. Yes. My major conclusions are as follows: 1) contrary to their public statements, the tobacco companies' marketing practices were directed to and did impact the number of people who began smoking; 2) the tobacco companies clearly understood that these "starters" were, to a large degree, teenagers; 3) contrary to their public statements, the tobacco companies' marketing aimed to and did decrease the likelihood that smokers would quit smoking; and 4) contrary to their public statements, the tobacco companies' marketing aimed to increase the average rate of consumption of smokers.

While the tobacco companies claimed that the only goal of their marketing efforts was to impact the brand choice of current smokers, their goal and impact was much broader. The marketing practices of the tobacco companies was not the only factor impacting the likelihood of an individual's smoking. It is well recognized that behavior of other family members and peers also contribute. However, the marketing of the tobacco companies, carried out in a highly sophisticated and heavily financed fashion, was a substantial contributing factor to the number of teenagers who began smoking, the likelihood they continued as smokers, and their consumption rate.

17 Q. Have you reviewed tobacco company documents that explicitly refer to teenagers or
18 young age groups under age 18?

A. Yes. I will cite some of these later. Specific, explicit references to particular age groups
tend to decline over time, however. They are replaced by other terminology to refer to the starting
population.

Q. Are there specific terms that the tobacco companies use in their internal documents to
discuss starters or teenage smokers?

Yes. The most general term is "Young Adult Smokers" with the acronym "YAS." As I will 1 A. 2 discuss, firms understood how brand loyal their customers were. Attracting "YAS" meant attracting 3 a young person before he or she was taken by another brand. R.J. Reynolds coined the term 4 "FUBYAS" meaning "First Usual Brand Young Adult Smokers." The "S" part of FUBYAS was 5 "smoker" included to fit with the public statements of not impacting anyone's decision to start 6 smoking. But, R.J. Reynolds wanted to be the first brand adopted – that's the "FUB" part. So, 7 clearly this term signals a focus on starters. 8 Have you learned why Defendants stopped explicitly referring to teenagers and began 0.

9 using other terms such as YAS or FUBYAS?

10 A. Yes. It is clear from a review of the overall document set that Defendants were aware of the 11 possibility of internal documents becoming public information and they did not want their internal 12 documents to compromise their public statements about marketing practices.

Q. Does the tobacco companies' change in terminology over time change your conclusions
that Defendants market to teenagers?

15 A. No.

16 **Q.** Why not?

17 A. Because it is clear from my consideration of a large set of their plans that share a desire to

18 attract starters and their knowledge of who these starters were, that new terminology was for

19 litigation and public relations purposes, not a true change in policy.

20 III. <u>THE THREE PURPOSES OF MARKETING</u>

21 Q. Could you define "marketing"?

A. "Marketing" is a comprehensive process by which a firm or organization creates value forits customers.

1 Q. Can you give an example?

2 А Just about every firm engages in marketing of some form or another. The Washington 3 Redskins football team "markets" themselves to their fans. They try to build a good team (or 4 "product" in marketing terms) to put on the field. Their public relations office works to generate 5 publicity for the team. They communicate directly to fans and they have a set of pricing plans for 6 tickets. Political candidates market themselves to voters. Schools and universities market 7 themselves to prospective students. We as consumers see marketing directed to us many times per 8 day. Advertisements make us aware of new products and displays at retail outlets educate us on 9 products and make it obvious where we can buy them.

10 **Q.** Is marketing the same thing as advertising?

11 A. Many lay people equate marketing with advertising. Marketing is really a much broader

12 phenomenon than that. Advertising is a part of marketing, but only a small part.

13 Q. Can you explain?

14 Yes. Advertising is one small piece of marketing. For example, for a number of years, I A. 15 taught courses on advertising management at the University of Chicago. I have also taught courses 16 in marketing management – many times, starting with when I was still a graduate student in the 17 early 1970s on through my days at Harvard Business School. These two types of courses are very 18 different. Advertising would be one of many topics covered in a marketing management course. 19 For example, when I was the head of the required marketing course for MBAs at Harvard Business 20 School, we included advertising as one of the topics we would cover with students. However, 21 advertising was the focal point of our discussion less than 10% of the time in our marketing course. 22 **Q**. Would it be appropriate to focus just on advertising in examining the marketing

23 activities of the cigarette companies in this litigation?

A. No. That would be totally inappropriate. Marketing is the full set of activities you
undertake to create value for your chosen customers. One element of this is how you communicate
to customers about the product. Lots of other things go into creating the value – not the least of
which is the product itself. Advertising is only one small piece of the communication plan. To
think you could understand the tobacco companies' overall marketing approach just by analyzing
their advertising would be a grave mistake.

7

Q. How does a firm typically approach marketing?

8 A. It varies some across firms – large firms with annual sales over a billion dollars and an
9 international scope will obviously be a little more sophisticated in their approach than one of the
10 specialty stores in Georgetown. But there are three key stages in marketing.

11 **Q.** What

What are the three stages?

12 A. The three main stages of marketing are:

13 1. Analyze the opportunity and select the customers you want to serve. In marketing terms,

14 this is "target market selection."

15 2. Design the marketing program to deliver value to your selected market segments.

16 Specifying the marketing plan includes identifying the marketing partners (including

17 possibly retailers) you choose to help you reach your chosen customers.

- 18 3. Manage and adapt the marketing program over time as things change.
- 19

A. <u>Stage 1: Analyze the Opportunity and Select Your Customers</u>

20 Q. Could you elaborate on Stage 1?

21 A. The first part of Stage 1 is to analyze the opportunity. Since the objective of marketing is to

22 create something customers perceive to be valuable, you first have to figure out what people want.

23 Sometimes this is pretty easy. For example, automobile manufacturers can be pretty sure that we

would all like to get better gas mileage. They hardly have to conduct a telephone survey of
thousands of us at the dinner hour to figure that out. Similarly, Gillette can be pretty sure its razor
blade customers would like a closer, less irritating shave. Nike can be pretty sure many of its
customers want to be on the "cutting edge," wearing what the professional athletes wear.

5 In other situations, it is not so obvious what customers want and a second consideration is 6 that a firm's potential customers can have different wants or reactions to potential features of a 7 product. For example, the couple with six children living in Reston and the young single person 8 living in Georgetown both want better gas mileage for their cars. However, the two are likely to 9 have very different reactions to the idea of a video screen and DVD player for riders in the back 10 seat.

11 In many situations, one can figure out what potential customers want just by bringing a 12 learning disposition to the everyday conduct of business. In these cases, the idea of "putting 13 yourself in the shoes of the customer" can yield the necessary insights. Staying "tuned in" to 14 emerging trends via publicly available information like magazine articles, and books can be helpful. 15 In other cases, it is less clear what customers want or how much they would be willing to 16 pay for it. For example, most people would like the option to print in color in addition to black-and-17 white, but how much more would they be willing to pay in terms of initial cost and slower printing 18 time? Firms may conduct formal market research in order to answer this type of question. A large 19 number of organizations specializing in market research stand ready to help out with answering 20 these questions. They might propose a quantitative survey of many customers producing answers to 21 questions like "what percentage of people in the Boston area would be willing to pay \$200 for a 22 remote automobile starting system?" Other times, they might assemble a small group of Bostonians 23 to talk about "what do you see as the biggest problems with living in Boston in the winter?" So, the

1 first step is to get a good sense of customers, understanding what different types of individuals are 2 looking for. That is the foundation of the marketing program.

3 0. So, the first part of Stage 1 is "analyzing the opportunity." What is the remainder of 4 Stage 1?

5 The second part of Stage 1 is to take the results of the customer analysis and opportunity A. 6 assessment and decide who you are going to try to serve – or, put another way, who you are going 7 to try to get to be a customer of yours.

8 The opportunity assessment phase will often show you what is pretty common sense – that 9 different people want different things. People can differ in what they want from a product. For 10 example, in buying toothpaste, its ability to "prevent cavities" may be one person's primary 11 consideration, while a second might focus on "freshens breath" and a third "whitens teeth." In 12 marketing, we often use the term "market segment" to refer to a group of customers who will 13 respond similarly to a marketing effort because they have similar wants.

14 **Q**.

How do marketers select market segments?

15 A. It depends on the situation. The toothpaste example above is by "benefit sought." You see 16 the same in coffee – some customers perceive it as a way to wake-up while others see it as a real 17 treat, a respite in their day. Other common ways to define "segments" of the market are by 18 demographics, e.g. geographic location and age. The response of people in Boston to the idea of a 19 remote automobile starter to get the defroster going is likely to be different from the response of 20 people in Phoenix. Sometimes it is useful to segment the market by current product usage, e.g. 21 distinguishing between people who are currently "heavy users," "light users," and "non-users."

22 What do you do after you segment the market? Q.

1 A. You decide which segment or segments you want to focus on. You try to figure out a 2 segment or segments you have a special capability of serving. Sometimes, the answer to the 3 question of which segments a company tries to serve is "all segments." For example, General 4 Motors studies and segments the automobile buyer market to understand different wants of 5 customers and then designs a set of cars to (hopefully) meet the wants of every segment. That's 6 why GM markets so many different brands (Cadillac, Buick, Chevrolet, Pontiac, Oldsmobile, 7 Saturn, Saab, Hummer, and GMC) and car types of a given brand (e.g. seven different Buick 8 models). More typical than trying to serve "all segments" is some focus on a certain segment or 9 segments. Starbucks, for example, does not really try to sell its premium priced coffee to everyone; 10 rather it focuses on the segment of people for whom coffee is something more than just a way to get 11 a quick caffeine boost. For these people, coffee is an experience, a respite in their day. Starbucks' 12 strategy was to have their coffee and stores combine to create a "front porch" for people away from 13 their homes. The Starbucks Company did little formal market research on this. Instead, the founder 14 had the simple idea that the coffee bar concept that he observed to be so prevalent and popular in 15 Europe could find success in the United States.

16

B. <u>Stage 2: Design a Marketing Program</u>

17 Q. Could you elaborate on Stage 2 of marketing?

A. Once you have selected the set of customer groups, or segments, you want to serve, you
have to design the marketing program that results in their perceiving value in what you are offering.
You bring together a number of elements in the marketing program or what we often call the
"marketing mix." Demonstrative #1 is helpful in showing this.

- 22
- 23
- 24 25



11 Q. Can you explain Demonstrative #1, which shows the marketing mix?

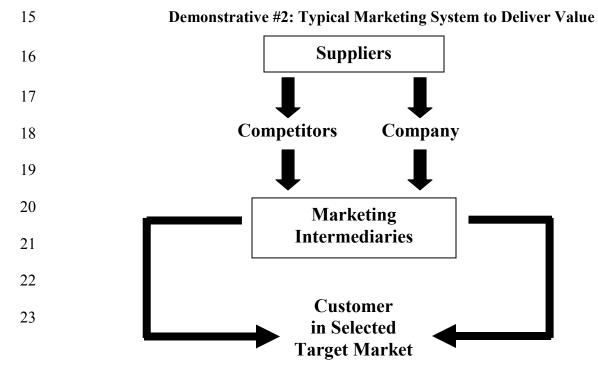
12 The marketing mix is all of the marketing activities that create value for the customer. The A. 13 target customer is at the center of these activities. The most obvious element in creating value for 14 the customer is the product or service itself shown in the lower left of Demonstrative #1. Product 15 design can be a very complicated process, e.g. as in the case of an automobile or cardiac stent. Or it 16 can be pretty simple, e.g. a ball-point pen. The product is designed so it meets customers' wants. 17 Once a product is designed, the organization has to let the target customer know about it and its 18 features. This is done by an Integrated Communications package (shown in the upper left of 19 Demonstrative #1) bringing together multiple ways of communicating with customers to make them 20 aware of the product, understand its features, and communicate the benefits of owning and 21 consuming the product. Sometimes the benefits communicated are quite tangible (e.g. the recent ad 22 stating "The Xerox Phaser 8400 is the fastest color printer in the world for under \$1,000"); other 23 times, the benefits are more emotional (e.g. Nike commercials featuring star athletes suggesting that Written Direct: Robert J. Dolan, Ph.D.: US v. PM, 99-cv-02496 (D.D.C.) (GK) Page 31 of 149

1 with a purchase you too can be a star). Sometimes, communicating the benefits is quite 2 complicated so you need a personal sales call to go over the product. Other times, firms try to 3 stimulate "word-of-mouth" about a product to encourage a customer to talk to others about it.

4

Q. So, referring to Demonstrative #1, can you explain distribution?

5 A. Distribution is the remaining element of the value creation process. Marketers have to 6 figure out how their product is going to get to consumers. For example, General Motors uses an 7 extensive network of local dealers to sell, deliver and service vehicles. A typical marketing system 8 is shown in Demonstrative #2. If we focus on the "Company" at the upper right hand side, the 9 Demonstrative shows that typically the firm does not work alone to deliver value to customers. 10 Often, some important inputs to the production process will come from suppliers (shown at top). 11 These suppliers might also be selling raw materials to the company's competitors as shown. 12 Moving downstream, the company then has to decide if it will get help from other firms in the 13 execution of its marketing or if it will do the whole job itself. It has to select its "marketing 14 intermediaries."



Written Direct: Robert J. Dolan, Ph.D.: US v. PM, 99-cv-02496 (D.D.C.) (GK)

1

О.

Can you give an example of marketing intermediaries?

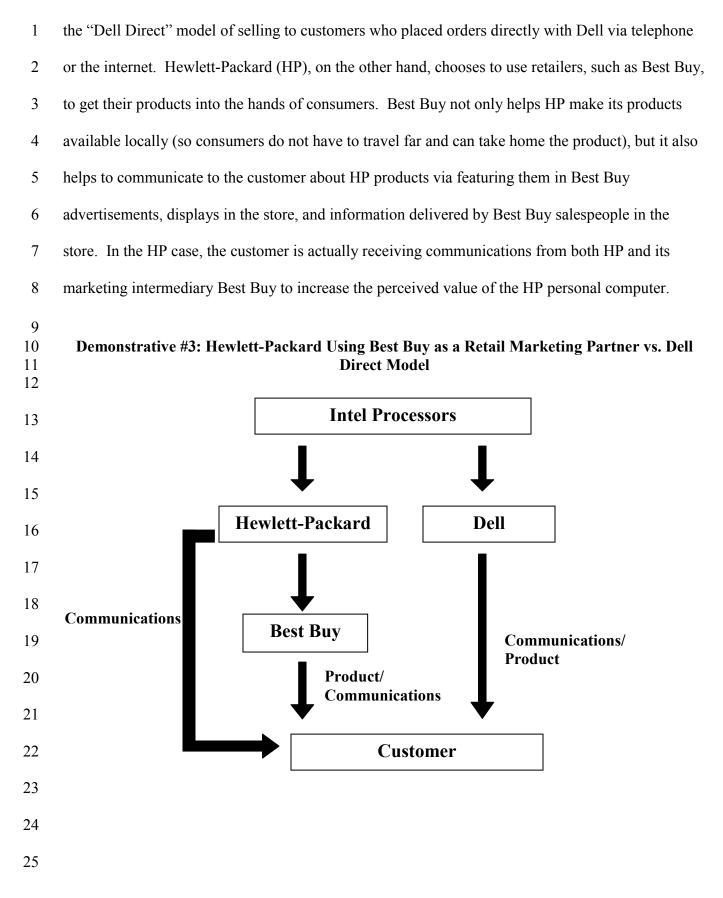
2 А There are two basic kinds. The first type are firms who resell your product for you. 3 Prominent among these are retailers like Walmart, K-Mart, Marshall Fields, Nordstrom, Hechts, 4 Safeway, and CVS. For example, Kodak wants its film to be readily available to consumers 5 whenever and wherever they need it. It really is not practical to have a Kodak film store on every 6 corner so Kodak sells its film through convenience stores, drug stores, mass merchants, and grocery 7 stores. A second kind of "helper" or intermediary is a firm offering supporting services like market 8 research, advertising help, or public relations support. Again, just as your competitors might obtain 9 raw materials from the same suppliers, your competitors might use some of the same intermediaries 10 as you. For example, it is common for a retailer to distribute products from several competitors at a 11 given point in time. A typical drugstore will sell both Kodak and Fuji film; Best Buy sells 12 television sets from General Electric, Toshiba, Samsung, Sony and others; and Hechts sells 13 cosmetics of L'Oreal, Estee Lauder, Clinique and a host of others.

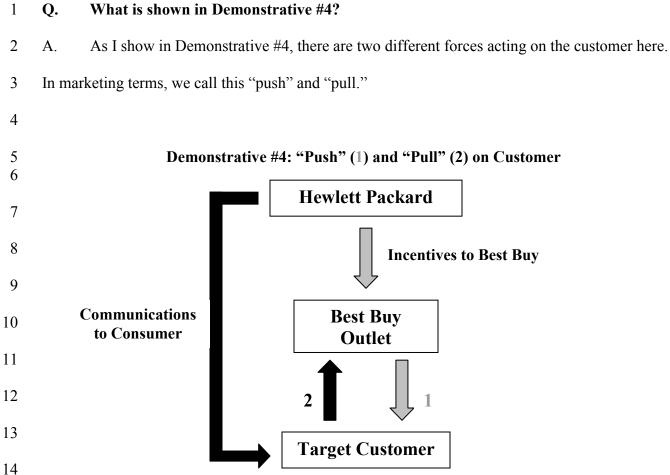
14 Q. Do competing firms choose similar sets of marketing intermediaries?

A. Sometimes. For example, Kodak and Fuji have similar resellers – where you find Kodak
you are likely to find Fuji film and vice-versa. The cigarette manufacturers often share marketing
intermediaries. In other industries or for other products, it can be quite different.

Q. Can you give an example where competitors have made very different decisions about
 their marketing intermediaries?

A. One very well-known situation today is Dell computers. I show the situation in
Demonstrative #3. The demonstrative shows that Dell and a competitor, e.g. Hewlett-Packard, both
obtain at least some supplies from the same source, e.g. Intel processors, but then the route to
chosen customers is different. Dell uses no resellers, instead it does all the marketing by itself using





What is shown in Demonstrative #4? 0.

15 О. **Can you explain Demonstrative #4 further?**

16 As shown, there are two kinds of things HP is doing. It is sending communications (e.g. an A. 17 advertisement) directly to its target customers, who are firms or individuals looking to buy a 18 computer, and it is also providing incentives to Best Buy to sell its computers. In sending messages 19 to customers. HP is trying to increase the value target customers see in the HP product. Marketers 20 call this creating "pull" – creating a preference in customers so they "pull" the product down 21 through the marketing system.

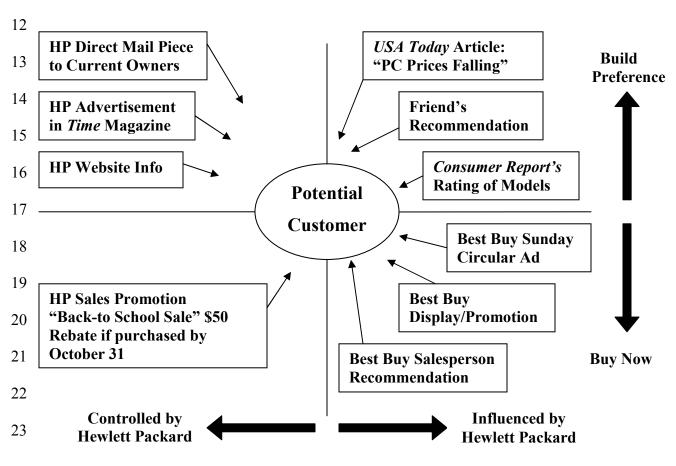
22 HP is also enlisting Best Buy's support to "push" its product, i.e. it is trying to use the 23 intermediary to "push" its product down through the marketing system to the customer. HP enlists 24 Best Buy's support by offering Best Buy a product it can sell at a retail price above what it pays HP.

This difference between the retail price and price paid by Best Buy to HP is referred to as the retailer's margin. HP also will offer Best Buy incentives from time to time. For example, it can offer to share the cost of advertisements run by Best Buy if they feature HP products, give a price discount if certain volumes of HP computers are sold, or give a financial incentive to Best Buy to display its product in a prominent way. These payments are sometimes referred to as "push money." So, in this example, the potential customer is likely to receive a number of communications about HP products.

8 Q. What does Demonstrative #5 show?

9 A. In Demonstrative #5, I continue with the HP example and show the broad range of
10 communications that can impact the potential customer.





Demonstrative #5: Integrated Communications

1	On the left-hand side of Demonstrative #5, I show all the things that HP has direct control
2	over. In the upper-left quadrant, I show the communications HP might direct to customers to build
3	their preference for HP. This is to create customer "pull" by increasing the perceived value of HP
4	products. As a specific example of HP direct "pull" efforts, HP might mail a brochure directly to
5	the home of current HP owners whose addresses and current HP models owned they know from
6	warranty card information provided. (Please note this is just illustrative based on my general
7	knowledge of HP practices from observing and reading about HP; I am not attempting to describe
8	what HP actually did in a given time period.) It could also then advertise in a medium like <i>Time</i>
9	magazine and also suggest people visit the website at www.hp.com for additional information.
10	In the lower left quadrant, I show an effort by HP to get the customer to take action and
11	"buy now." A "promotion" is offered to the customer typically with some kind of incentive to buy
12	by a certain time. For example, HP might offer a \$50 mail-in rebate on a "Back-to-School"
13	promotion on purchases made by the end of October.
14	Q. What is on the right-hand side of Demonstrative #5?
15	A. There I show the communications which HP tries to influence but does not directly control.
16	In the lower right quadrant, I show the activities of a market intermediary it chose to work with,
17	Best Buy. HP provides Best Buy an opportunity to earn a margin from selling products and also
18	offers "push money" for services provided. HP hopes to be on the front page of Best Buy's Sunday
19	Circular, but so do lots of other brands carried by Best Buy. That is why HP will follow a common
20	practice and offer to share the cost of the advertisement if it features HP. Similarly, HP wants great
21	display space and salesperson support so it provides incentives to obtain that from Best Buy.

22 Q. What is in the upper right quadrant?

A. That shows all the other messages a potential customer might get. HP has less direct
influence on these probably but it still does try to impact them. For example, a *USA Today* writer
preparing an article on "PC Prices Falling" is likely to find an HP spokesperson willing to give the
company's point of view on the subject. Similarly, HP will give a ratings type magazine like *Consumer Reports* any relevant product information and perhaps samples of new models for testing.
HP will try to stimulate people to talk to friends about their HP purchase.

7 So, the general point of Demonstrative #5 is that a potential customer accesses information 8 from lots of different sources and the marketer's job (in this example HP) is to make sure that it all 9 "adds up" to have the desired impact on the customers the company is seeking to serve. Sometimes, 10 the messages not controlled by the marketer could be quite damaging. For example, the USA Today 11 article on "PC Prices Falling" might conclude that "with prices falling 30% per year, people would 12 do well to hold on to old models as long as possible since next year's deals will be lots better." The 13 marketer might then try to offset this advice to potential customers to delay purchasing by offering a 14 \$50 mail-in rebate if the purchase is made within the next month.

The marketer has to weave together an integrated communications package of all
communications types to have the best impact possible on the potential customer.

Q. Does the wide variety of communication types shown in Demonstrative #5 happen only
for expensive items like personal computers?

A. No. You could develop a similar diagram for inexpensive everyday purchases. For
example, I wrote a case study on L'Oreal's development and marketing of its new Plentitude brand
of skin care products in mass market outlets like drug stores. L'Oreal had to develop an integrated
communications package including the L'Oreal brand name, advertising for the new line, and store
support that all came together with evaluations in influential magazines.

1

0.

Does Demonstrative #5 give an example of each of the major communication vehicles?

2 A. No. There are many, many more. I did not try to develop an exhaustive list.

3 Communication vehicles are limited only by the imagination – everything from blimps flying above 4 sporting events to flyers handed out on the street corner and sponsorships of everything from the 5 American Ballet Theater to local kid's soccer and baseball teams. The tobacco companies, for 6 example, used a wide variety of communication tools. The media they used changed over time but 7 at one time television, magazines, and outdoor were quite important. Other examples include the 8 fact that the tobacco companies offered free samples of their products. They sponsored parades in 9 ethnic communities, concerts, and "bar nights." They engaged in large-scale public relations 10 campaigns and tried to influence what others were saying about cigarette smoking. "Push money" 11 was used extensively to get good display space and signage at retail outlets.

12 Q. Do many firms engage in communications about corporate social responsibility?

A. It's fairly common and serves a number of purposes. Employee morale is often enhanced by people seeing their firm contributing to worthy causes and it can also help the organization's image with the customers. For example, Exxon Mobil in its business has to be concerned with how customers perceive its concern for the environment. Exxon Mobil set up the Exxon Mobil Foundation which in 2003 donated \$103 million to causes around the world, e.g. underwriting the United States National Safety Council's new global leadership award for corporate excellence in safety, health, and the environment.

- Q. What other purposes are served by a firm's communications about corporate social
 responsibility?
- A. These communications can impact the company's image with customers. A small
 expenditure on a "good cause" trumpeted by the firm can make it a more trusted source, a better

company to buy from in the eyes of potential customers. In short, it increases the customers'
 perception of the value of buying from the firm, customers buy more, thus corporate social
 responsibility expenditures become a route to greater profits.

4

Q. What has been the trend in communications media over time?

5 A. The first important thing to note is the proliferation of options within a type of 6 communications vehicle. For example, not so long ago, television sets had dials that went up to 13 7 and most dial settings got you nothing but static – since the television options were limited to the 8 three networks. Today, ABC, NBC and CBS are joined by CNN, MSNBC, ESPN, MTV and others 9 with somewhat specialized content, and a host of others with a truly particular focus, e.g. the Golf 10 Channel. Even a modest monthly cable TV expenditure gets you over a hundred channels. A 11 similar proliferation happened in magazines, except the specialty magazines did not just join the 12 general interest ones such as *Look* and *Life*, they put the general interest ones out of business.

13 The second trend is the emergence of a much broader set of communication options – e.g.
14 the World Wide Web, information kiosks, and engaging point of purchase displays. Marketers now
15 can communicate with their customers at home (through direct mail, magazines, television, etc.), at
16 the point-of-purchase, and out-of-the-home through a variety of media.

Q. We have just used Demonstratives # 2 to #5 to talk about three of the four overall
elements of Demonstrative #1. Now, let's go back to Demonstrative #1. How does price – the
fourth element shown on Demonstrative #1 – fit in?

A. Product, integrated communications, and distribution are the three elements that come
together to create the perception of value in the mind of the customer. The fourth piece of the story
is price. A firm creates perceived value in the mind of the customer by designing a product which
fits customer wants, by making sure through communications that the customer is made to feel the

1 product does fit his or her wants, and then making it easy to obtain. Pricing is different from these 2 first three elements of the marketing program. The product, integrated communications plan, and 3 distribution all impact the customer's perception of the value of the product. Pricing is about taking 4 part of that created value back to the firm. It's what a customer has to give up to get the perceived 5 benefits. If a firm prices its product above the value a customer perceives, the customer does not 6 buy the product. If the firm sets price below the value, though, a transaction takes place -i.e. the 7 consumer buys the product. Part of the value created is transferred back to the firm via the price it 8 charges. This money can be reinvested in the firm and used to cover the firm's cost of making and 9 marketing the product. Firms seldom charge a price below their cost for long. The key to a 10 sustainable business is the ability to create value in a manner such that the value exceeds your costs. 11 Pulling all four elements of Demonstrative #1 together in a way that resonates with the target 12 customer is what Stage 2 of marketing is all about.

13

C. <u>Stage Three: Manage and Adopt Marketing Program Over Time</u>

14 Q. Let's turn to stage 3 of the marketing process, which you said was to "manage and

15 adapt the marketing program" over time. Can you explain that?

A. In most markets, things are always changing. There are some product categories where
 things are pretty stable – the customers stay the same, no new products are being offered, and
 customers routinely repurchase from the same suppliers based on long-term contracts, but the norm

- 19 is:
- 20 new customers coming into the market
- 21 new communication/distribution options become available
- new products and brands being offered
- customers' attitudes changing

1

- customers' valuation of products changing

Typically, a marketer systematically tracks what is happening in the marketplace and adapts the marketing program to these changes and conditions. As customers' wants change, the most value-producing way to meet these wants changes. Within firms, this is often done in an annual review process to develop the "marketing plan" for the upcoming year.

6 Q. What elements of the marketing plan change over time?

A. In many cases, all elements will change. If the product changes, you have to change the
communication plan to address and inform the customer about changes. Distribution tends to be a
little "sticky" – changing less over time than other elements – but it too can change if the functions
you need to perform to get the product to customers change. Changes in either your cost of doing
business or the value consumers place on the product warrant changing the price of the product.

12

Q. And do customers change also?

13 Sure. Customers are changing all the time. For example, they have experiences using the A. 14 product. If customers like the product, the value they place on it goes up; if they do not like it, the 15 value goes down. Or, maybe customers hear something about the company they do not like, e.g. 16 they read in the newspaper that it just "off-shored" 1,000 jobs to India and put some of its U.S. 17 based employees out of work. The value customers place on the product goes down because they 18 don't like doing business with the company as much. Or maybe what's important to them changes. 19 For example, they just had a child - so maybe they are more sensitive to price because they don't 20 have as much disposable income or are more sensitive to adopting a healthier lifestyle so they will 21 be around to bring up their child.

22 Q. So, how does the marketer adapt?

A. By changing the products – modifying the ones you have or replacing them with new
 models. Marketers also change their communication plans and distribution strategies. Markets are
 always changing so that's why a firm always has to be on top of what's going on and has to adapt.
 It's what makes marketing interesting.

5

D. <u>Marketing Is a Powerful Tool</u>

6 Q. Do firms use marketing as a tool?

A. Yes, and marketing is certainly a powerful tool. It is often the difference between a firm
being quite successful and not surviving.

9 Q. How do companies use marketing as a powerful tool?

10 A. Through the coordination of all elements of the marketing program. This coordination is
11 really key. All elements of marketing campaigns need to be "in sync." A great marketing

12 campaign consists not just of impactful advertising, but has a well-coordinated bundle of products,

13 communications and distribution to create customer value and a pricing strategy in concert with the

14 overall value creation strategy. Marketing can move a consumer through what marketers

15 sometimes call a "hierarchy-of-effects." The hierarchy describes a customer's relationship with the

16 product. An example hierarchy would be:

Unaware → Aware → Knowledgeable → Interested →Trial → Repeat → Loyal About In Purchase Customer 19

20 Different elements of the marketing program are most useful at different stages. For example,

21 advertising is typically effective for making potential customers who are unaware of the product at

- 22 least aware of its existence. The entire integrated communications package, including "push" by
- 23 marketing intermediaries as described above, moves the customer toward a trial purchase as more

24 information is provided. A sales promotion, such as coupon or premium with purchase (e.g., a free

25 hat with purchase), can help generate trial. The customer's experience with the product is typically

1	key to generating repeat purchase, but it is often reinforced by communications providing assurance	ce	
2	to the customer that the right purchase decision has been made.		
3	An effective marketing campaign can:		
4	• Bring new users into a product category as buyers (e.g. by portraying product		
5	benefits).		
6	• Impact choice of a specific brand (e.g. by articulating a brand's advantage over othe	er	
7	brands).		
8	• Turn occasional users into regular users (e.g. by reinforcing benefits or		
9	communicating new usage occasions).		
10	• Help keep people in the category as buyers (e.g. by reassuring of wisdom of		
11	purchase).		
12	Q. Is marketing a science?		
13	A. In some respects, it is: there are scientific elements to marketing. A leading academic		
14	journal in the field is called <i>Marketing Science</i> . When we teach marketing in universities we draw	1	
15	heavily on underlying disciplines such as psychology and economics. But, marketing is an art as		
16	well. It is easy to say that all elements of marketing should be coordinated or integrated. But,		
17	looking at Demonstrative #5, you can see how hard it is in reality to integrate all aspects of		
18	communication. Then, you have to integrate all communications with the product, distribution, ar	ıd	
19	pricing.		
20	Q. In your career, have you had the opportunity to examine many companies' marketing	g	
21	practices and their success or failure?		
22	A. Yes. I have had the opportunity to do this first hand in both my consulting work and case		
23	development. As a case method teacher, every day I walked into class to teach a case, whether it		

was written by me or one of my colleagues, this is what I was doing. Prior to class I prepared
 extensively, understanding the situation, the marketing approach, what was working, what was not,
 in order to discuss the next best steps for the firm.

4 **O**

Q. Is there much variation in the quality of marketing by firms?

A. A tremendous amount – even among firms which are "household names." For some firms, their marketing capability is a key strength. Even a given firm can vary over time in the quality of its marketing. For example, through the 1960s, 1970s and up to the mid-1980s, it would be hard to find many firms who matched Coca-Cola in the excellence of their marketing. But, in 1985, they made a big mistake replacing traditional Coke with a new formulation. And, they are struggling today as customer tastes have changed.

11 IV. <u>PURPOSES OF TOBACCO COMPANY MARKETING</u>

12 A. <u>The Cigarette Market</u>

Q. You generally described marketing as a "comprehensive process" consisting of three stages in which a marketer would: (1) analyze the opportunity and select desired customers; (2) design the marketing program to deliver value, perhaps using marketing intermediaries like retailers; and (3) manage and adapt the marketing program as things change over time. Based on your review of tobacco company documents, do the tobacco companies market in this fashion?

A. Yes. The tobacco companies regularly and systematically analyzed the market to identify
opportunities and threats to their business. They understood the challenge of bringing in new
people including teenagers into the market and they focused on increasing the perceived value of
their products to achieve this. In addition, they marketed to current smokers to help keep them in
the market. The tobacco companies also designed programs to have the dual forces of "push" and

"pull" operating as outlined in Demonstrative #4. And, they regularly reviewed and dynamically adapted their marketing programs over time. They introduced new products such as low tar cigarettes, adopted their marketing messages and how they were delivered, and innovated with new programs. They introduced many new products, innovated in marketing approaches, effectively mixed advertising and promotion activity and got great support from intermediaries they chose to work with, particularly the retailers of their products.

7

0.

Is marketing a powerful tool in the cigarette business?

A. Absolutely. Philip Morris in its own Annual Reports has attributed its own success to its
superior marketing capability and its ability to "build a brand." Cigarette manufacturers have
pursued very sophisticated marketing programs. The Marlboro brand created by Philip Morris is
often mentioned as one of the most valuable brands in the world by third parties.

12 Q. What have you concluded about Defendants' marketing skills?

A. In my judgment, the tobacco companies were very skilled in the art and science of
marketing. Based on my examination of the documents in this case and my experience with many
marketing situations, I would say the tobacco companies were very sophisticated practitioners of the
craft of marketing.

17 Q. You testified that Defendants innovated by introducing new products. Can you

18 explain?

A. Much is in fact going on in the cigarette market. For one thing, information about the health
impact of cigarettes was changing and impacting customers' desires. A notable example was the
1964 Report of the Surgeon General. At that time, 61% of the cigarettes smoked in the United
States were filter cigarettes. By 1995, this percentage increased to 97% as firms changed their
product mix given customers' concerns. In 1967, only 2% of the cigarettes smoked in the United

States had 15 milligrams or less of tar by the FTC Method. By 1995, the percentage was 73%.
Firms introduced many product line extensions. Line extensions are new varieties under the same
brand name, e.g. Coca-Cola has Coke, Diet Coke, and Caffeine-free Coke. Philip Morris "lineextended" Marlboro, introducing Marlboro Lights, Marlboro Extra Lights, and Marlboro Ultra
Lights. Firms also brought out new brands, particularly ones with low tar and nicotine, e.g. Philip
Morris introduced the new brand Merit and later offered line extensions of it. In another vein, new
brands were introduced to appeal to specific segments.

8 Q. Did Defendants manage their marketing programs over time?

9 A. Both for their cigarette businesses as a whole and for individual cigarette brands in 10 particular, the tobacco companies engaged in the managing and adapting of marketing programs 11 over time. For example, Philip Morris increased its total spending over time and reallocated it 12 across categories. For example, Philip Morris's \$1.06 billion in total brand spending on Marlboro 13 in 1997 increased to \$3.7 billion by 2002. Philip Morris's direct to consumer spending dipped 14 slightly from \$591 million to \$583 million over the time period but spending on promotions to 15 influence what happened at retail skyrocketed from less than \$500 million to over \$3 billion. 16 2085298045-8095 at 8082 (U.S. Ex. 25,249). Philip Morris's line extension strategy mentioned 17 above resulted in multiple products under the Marlboro brand name umbrella as shown in 18 Demonstrative #6.

Over time, more than 20 Marlboro varieties were offered to meet customers' varying tastes.
 As Demonstrative #6 shows, Marlboros were found all across the spectrum of nicotine levels:
 Marlboro; Marlboro Lights introduced in the 1970s; Marlboro Mediums introduced in 1992;
 Marlboro Extra Lights; and Marlboro Ultra Lights introduced in 1998.

23

Marlboro	Marlboro Medium	Marlboro Lights	Marlboro Extra Lights	Marlboro Ultra Lights	Marlboro Filter	Marlboro Green Menthol Filter	Marlboro Red King
	100's	King Size			Hard Box		
	100's Box	100's			Filter		
					King 25		
	Filter	100's Box			100's-		
	King				Hard Box		
	Filter	Filter					
	King Box						
		Filter Box					
		Filter					
		King 25					
		Menthol					
		100's Box					
		Menthol					
		Filter					
		King Box					

Demonstrative #6: Listing of Marlboro Varieties

2

1

Thus, Philip Morris was dynamically evolving the product line, communications and
intermediary support for Marlboro. The marketing planning process of tobacco companies shows

5 this adaptation was an ongoing process.

6 Q. You also mentioned that Defendants innovated new marketing approaches. Can you 7 explain?

A. If you go back to the time of the 1964 Report of the Surgeon General, cigarettes were sold
like a lot of other household items. The majority of the communications budget was spent on
television, e.g. the industry spent \$170 million of the total \$261 million expenditures on television
in 1964. (Federal Trade Commission Report to Congress for 1997) (U.S. Exhibit 76,080).
Newspapers and magazine advertisements heavily supported the television spending. Over time,
the companies used new methods, partly in response to the marketing restrictions imposed or
adopted and also because they saw more effective ways to get their message across. Outdoor

Written Direct: Robert J. Dolan, Ph.D.: US v. PM, 99-cv-02496 (D.D.C.) (GK)

Page 48 of 149

advertising (billboards) was brought to new heights by the tobacco companies. The tobacco
 companies used event marketing extensively, where a program of communication is built around an
 event. Sponsorships are a form of event marketing.

4

Q. What are sponsorships?

A. A sponsorship is when a firm associates its name (usually for a fee) with an event such as the Winston Cup in car racing or the Virginia Slims tennis tour. Sponsorships are part of the integrated communications strategy. All those attending the event or seeing advertising for the event see the brand name and some of the brand's imagery in a different context. The tobacco companies also sponsored community events like parades.

10 Q. Can you give an example of event marketing that is not sponsorship?

A. Philip Morris sponsored what they called "Bar Nights" where they would go into bars to set
up special nights with special signage, contests, and giveaways. They also ran sweepstakes where
winners would have a chance to go to the Marlboro Ranch or the Marlboro Racing School.

14 Q. Are there examples of other marketing innovations by Defendants?

A. The tobacco companies began using continuity programs. These are programs whereby a
customer collects proof-of-purchase, like a UPC code from the package and with a certain amount
of purchases gets to select a free product from a catalog. The companies also began sophisticated
direct mailing operations.

19 Q. Are there other marketing innovations in the tobacco industry?

A. Over time, promotions to consumers became very important. This was a way to overcome
customer resistance to price increases and also have buyers "stock up." For example, Marlboro ran
promotions such as "Buy 3, Get 2 Free" and "But 2, Get 1 Free," referring to packs of cigarettes.
Distribution of coupons to customers was also important, e.g. in 2001, Marlboro used "45 cents off"

and "50 cents off" per pack coupons. They effectively pulled together advertising and promotions
 such as these.

3 Q. What type of distribution did the tobacco companies have?

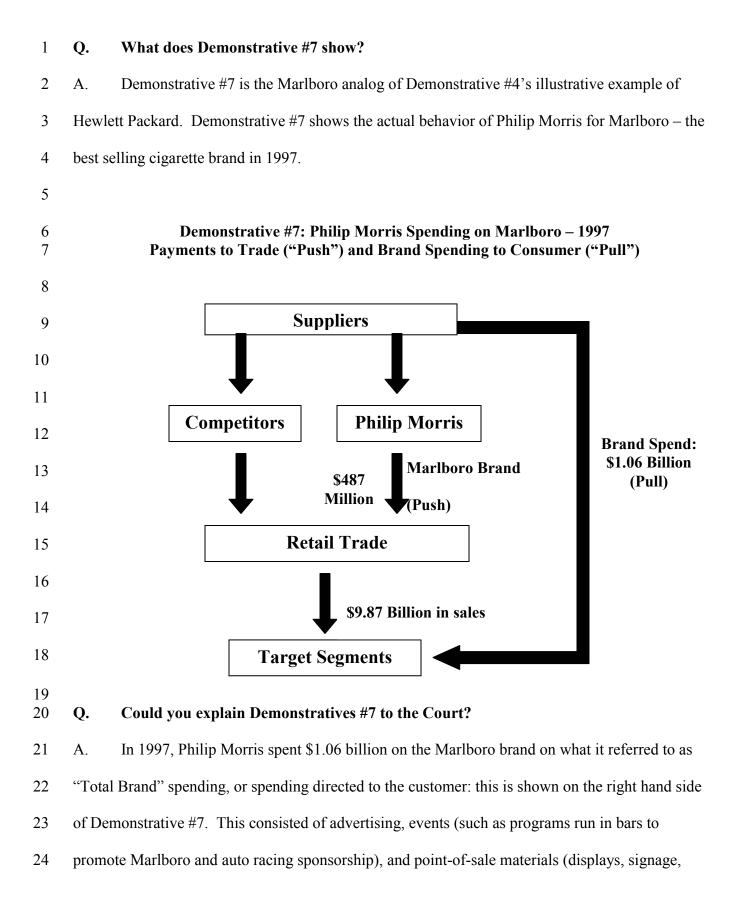
A. The tobacco companies want their products to be easily available at many retail outlets.
This they achieved by their distribution in convenience stores, drug stores, grocery stores, service
stations, and general merchandise stores. Their products are not only available at these outlets, but
were prominently displayed. They gained good retail visibility.

8 Q. What is retail visibility?

9 A. Retail visibility refers to how prominently displayed the products are at the point-of10 purchase. How much shelf-space does the product get? Is it at eye-level so it is easily noticed by
11 customers? Is it in the middle of dominant traffic flow, e.g. near the cash register where everyone
12 has to go?

Q. Were the tobacco companies successful in obtaining retail distribution, displays, and support?

15 A. Yes, extremely successful. For example, in 1999, Philip Morris conducted a research 16 program which led it to conclude that "Marlboro is clearly the leading brand in terms of perceived retail visibility, not only as compared to other brands of cigarettes, but across categories as well. . . . 17 18 Even brands as big as Coke and Budweiser lag significantly behind Marlboro's retail visibility, as 19 perceived by adult smokers." 2073970827-0848 at 0831-0832 (U.S. Ex. 43,390). Thus, the leading 20 brand in the cigarette category got better visibility and impact on the people coming in the store 21 than any other product offered. While Philip Morris's achievement for Marlboro retail visibility 22 was the best of all cigarettes at this point in time, other cigarette brands also commanded good shelf 23 and display space.

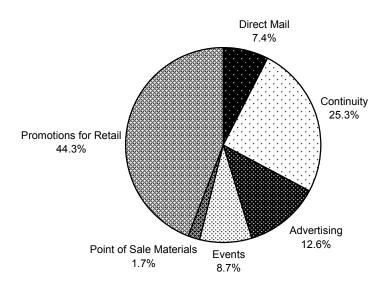


racks at retail outlets) advertising Philip Morris brands. It also included the cost of direct mail, a
continuity program where a customer could turn in "proofs-of-purchase" for items in a catalog, and
promotions such as "buy 2, get one free." In addition, Philip Morris made \$486.9 million in
payments (\$373.8 million of this to retailers) to support the Marlboro brand at retail, e.g. to
reimburse retailers for offering a lower price than the regular price to customers. This helped to
generate \$9.87 billion in revenues for Marlboro in 1997. 2085296400-6461 at 6412 (U.S. Ex.
45,702).

8 Q. What does Demonstratives #8 show?

9 A. In Demonstrative #8, I show a "pie-chart" to capture the breakdown of the spending by
10 category.

11 Demonstrative #8: Breakdown of 1997 Philip Morris Spending to Consumer for Marlboro



13 Q. Could you explain Demonstrative #8 to the Court?

14 A. Demonstrative #8 covers the breakdown of Philip Morris's spending on Marlboro's

15 consumer marketing in 1997. Note that advertising represents only 12.6% of the total Marlboro

16 communications spending. This shows how important it is not to confuse advertising and

¹²

1	marketing.	Advertising is only a small part of even the communications piece of marketing. As		
2	discussed, Philip Morris made many marketing innovations in communication elements such as			
3	continuity programs and events.			
4	Q. Was	s the \$1.06 billion Philip Morris spent on marketing Marlboro in 1997 an unusually		
5	large amou	nt?		
6	A. Mar	lboro was, at the time, by far the best-selling brand and its marketing spending was well		
7	above that of other cigarette brands.			
8	Q. You	said Defendants approach marketing systematically. How do they do this?		
9	A. By c	creating marketing plans. Plans for individual cigarette brands are typically established		
10	annually. A	an example is R.J. Reynolds's 1985 Marketing Plan for its Salem brand. The table of		
11	contents for	this 264 page document shows the structure and issues considered:		
12	I.	Overview		
13	II.	Business Analysis		
14	III.	Problems and Opportunities		
15	IV.	Business Review		
16	V.	Marketing Objectives		
17	VI.	Marketing Strategy Summary		
18	VII.	Positioning Statement		
19	VIII	. Financial Information		
20	IX.	Product Development		
21	Х.	Advertising Plan		
22	XI.	Promotion Plan		
23	XII.	1		
24	XIII	. Other Marketing		
25	XIV			
26	XV.	Action Programs		
27				
28	503938209-	8212 at 8209 (U.S. Ex. 50,529).		
29	Wha	t we see here are the first two stages in what I set out earlier as the comprehensive		
30	process of r	narketing. R.J. Reynolds is analyzing the opportunity (sections II-IV) and then setting		
31	out the integ	grated marketing plan to accomplish the resulting objectives.		

1	Q. WI	nat types of topics are covered in marketing plans?
2	A. As	an example, Philip Morris U.S.A. developed a "Five Year Plan" in 1973 on "Tobacco
3	Marketing	" The plan covered the following topics and made the observations shown under each
4	heading:	
4 5 6 7 8 9 10 11 12 13 14 15 16 17 18 19 20 21 22 23 24 25	I. I. II.	 "Industry Trends" For 1973, estimated that unit sales in industry would grow by 2.1% to 561 billion units. The 15-19 year old age group, "the primary source of new smokers" will grow only 1.9%. State taxes on cigarettes increasing by 9% per year on average. Demographic profile of customers attracted by each of the six major companies. (at 9043-9051) "Assessment of Competition" In the last two years, the industry launched 18 new products. Total advertisement spending by industry increased to \$219 million; \$90.5 million in magazines and \$53 million in outdoor were two major mediums used. (at 9052-9055) Line Analysis Increasing responsibilities at retail store level, e.g. expanded promotions, display requirements will result in increase of "retail manpower strength" of approximately 3% per year over the next 5 years. Supermarkets account for 38% of industry sales and will continue to grow in importance.
25 26 27 28 29 30 31 32 33 34 35 36 37 38 39 40 41		 Convenience stores offer the best opportunity for merchandising. They "lean favorably" toward cigarette merchandising. Philip Morris's "merchandising position" within convenience outlets is excellent. The sales organization is organized as follows: Director of sales - Regional Managers - Section Sales Managers - Area Managers - Division Managers - Sales Representatives Sales representatives are responsible for: gaining distribution of brands merchandising products of store fixtures setting up special displays placing point-of-sale advertising placing special items, e.g. clocks

 The arena in which we compete for the consumers' attention "grows ever nearer the retail cigarette outlet". By 1977, Philip Morris projected to have: 6 Regional Sales Managers 24 Section Sales Managers 16 Division Managers for Chain Stores 50 Area Managers for Chain Stores 51 Atta Area Managers for Distributors 21 Military Representatives 60 G91 Sales Representatives 61 Sales Representatives 61 Sales Representatives 61 Sales Representatives 62 Current merchandising techniques will continue, e.g. paying for shelf space and counter displays. - Vending machines account for 20% of industry sales. - Chain drug stores account for 60% of industry sales. - Media: mass oriented magazines, e.g. Saturday Evening Post, Look, Life, Saturday Review, This Week disappearing. New publications are more specialty oriented. Outdoor is an effective vehicle to build reach. (at 9057-9091) Brand Analysis - New product introductions important though difficult post broadcast ban. - Present five year plan for individual brands: 1. Mariboro's demographics reflect the brand's youthful appeal." - "Marlboro's demographics reflect the brand's youthful appeal." - "Warlboro's demographics reflect the brand's youthful appeal." - "Warlboro's demographics reflect the brand is not dollar expenditure, will continue to be a major determinant of Marlboro's future success." 2 Enson and Hedges 3 . Virginia Silms - "In number of women smoking is not declining; women are haveing [sie] less success in their efforts to stop smoking." Therefore, "if brand advertising, if supported at a significant dollar expenditure, wird mad advertising continues to deliver brand image" the growth rate should continue. - Virginia Silms is a "most dynamic brand" and "pressure must be kept up on the consumer." 	1		The same in a list and some the first the same and it the disc "same in the
3 - By 1977, Philip Morris projected to have: 4 6 Regional Sales Managers 5 24 Section Sales Managers 6 116 Division Managers for Distributors 7 45 Area Managers for Distributors 9 21 Military Representatives 10 691 Sales Representatives 11 - Current merchandising techniques will continue, e.g. paying for shelf space and 12 counter displays. 13 - Vending machines account for 20% of industry sales. 14 - Chain drug stores account for 60% of industry sales. 14 - Chain drug stores account for 60% of industry sales. 15 - Media: mass oriented magazines, e.g. Saturday Evening Post, Look, Life, Saturday 16 Review, This Week disappearing. New publications are more specialty oriented. 17 Outdoor is an effective vehicle to build reach. 18 (at 9057-9091) 19 - New product introductions important though difficult post broadcast ban. 21 - New product introductions important though difficult post broadcast ban. 22 - Present five year plan for individual brands: 23 1 Marlboro's demographics reflect the brand's youthful appeal." 24			· · ·
4 6 Regional Sales Managers 5 24 Section Sales Managers 6 116 Division Managers for Chain Stores 8 50 Area Managers for Distributors 9 21 Miltary Representatives 10 691 Sales Representatives 11 - Current merchandising techniques will continue, e.g. paying for shelf space and counter displays. 13 - Vending machines account for 60% of industry sales. 14 - Chain drug stores account for 60% of industry sales. 15 - Media: mass oriented magazines, e.g. Saturday Evening Post, Look, Life, Saturday Review, This Week disappearing. New publications are more specialty oriented. 17 Outdoor is an effective vehicle to build reach. 18 (at 9057-9091) 20 IV. Brand Analysis 21 - New product introductions important though difficult post broadcast ban. 22 - Present five year plan for individual brands: 23 1. Marlboro's demographics reflect the brand's youthful appeal." 24 - "Marlboro's advertising continues to be the primary tool in motivating the consumer." 24 - Similar presentation for: 25 - Similar presentation for: 26 - Similar present and for:	2		•
5 24 Section Sales Managers 6 116 Division Managers 7 45 Area Managers for Chain Stores 8 50 Area Managers for Distributors 9 21 Military Representatives 10 691 Sales Representatives 11 - Current merchandising techniques will continue, e.g. paying for shelf space and counter displays. 13 - Vending machines account for 60% of industry sales. 14 - Chain drug stores account for 60% of industry sales. 15 - Media: mass oriented magazines, e.g. Saturday Evening Post, Look, Life, Saturday Vendia Review, This Week disappearing. New publications are more specially oriented. 16 Review, This Week disappearing. New publications are more specially oriented. 17 Outdoor is an effective vehicle to build reach. 18 (at 9057-9091) 20 IV. Brand Analysis 21 - New product introductions important though difficult post broadcast ban. 22 - Present five year plan for individual brands: 23 1. Marlboro's demographics reflect the brand's youthful appeal." 24 - "Marlboro's advertising continues to be the primary tool in motivating the consumer." 25 - Similar presentation for: 26 <td></td> <td></td> <td></td>			
6 116 Division Managers 7 45 Arca Managers for Distributors 8 50 Arca Managers for Distributors 9 21 Military Representatives 10 691 Sales Representatives 11 - Current merchandising techniques will continue, e.g. paying for shelf space and counter displays. 12 counter displays. 13 - Vending machines account for 20% of industry sales. 14 - Chain drug stores account for 60% of industry sales. 15 - Media: mass oriented magazines, e.g. Saturday Evening Post, Look, Life, Saturday Review, This Week disappearing. New publications are more specialty oriented. 17 Outdoor is an effective vehicle to build reach. 18 (at 9057-9091) 19 - New product introductions important though difficult post broadcast ban. 21 - Present five year plan for individual brands: 23 1. Marthoro 24 - "Marlboro's advertising continues to be the primary tool in motivating the consumer." 25 - "Marlboro's advertising continues to be the primary tool in motivating the consumer." 26 - "Marlboro's advertising continues to be the primary tool in motivating the consumer." 27 - Similar presentation for: 28			
7 45 Area Managers for Chain Stores 8 50 Area Managers for Distributors 9 21 Military Representatives 10 691 Sales Representatives will continue, e.g. paying for shelf space and 11 - Current merchandising techniques will continue, e.g. paying for shelf space and 12 counter displays. 13 - Vending machines account for 20% of industry sales. 14 - Chain drug stores account for 60% of industry sales. 15 - Media: mass oriented magazines, e.g. Saturday Evening Post, Look, Life, Saturday 16 Review, This Week disappearing. New publications are more specialty oriented. 17 Outdoor is an effective vehicle to build reach. 18 (at 9057-9091) 19 - New product introductions important though difficult post broadcast ban. 21 - New product introductions important though difficult post broadcast ban. 22 - Present five year plan for individual brands: 23 1. Marlboro's demographics reflect the brand's youthful appeal." 24 - "Marlboro's davertising continues to be the primary tool in motivating the consumer." 25 - Similar presentation for: 26 . Marlboro's advertising continues to deliver brand image" the growth rate should c			
8 50 Area Managers for Distributors 9 21 Military Representatives 10 691 Sales Representatives 11 - Current merchandising techniques will continue, e.g. paying for shelf space and 12 counter displays. 13 - Vending machines account for 20% of industry sales. 14 - Chain drug stores account for 60% of industry sales. 15 - Media: mass oriented magazines, e.g. Saturday Evening Post, Look, Life, Saturday 16 Review, This Week disappearing. New publications are more specialty oriented. 17 Outdoor is an effective vehicle to build reach. 18 (at 9057-9091) 19 . 20 IV. Brand Analysis 21 - New product introductions important though difficult post broadcast ban. 22 - Present five year plan for individual brands: 23 1. Mariboro 24 - "Mariboro's demographics reflect the brand's youthful appeal." 25 - "Mariboro's demographics reflect the brand's youthful appeal." 26			•
9 21 Military Representatives 10 691 Sales Representatives 11 - Current merchandising techniques will continue, e.g. paying for shelf space and counter displays. 13 - Vending machines account for 20% of industry sales. 14 - Chain drug stores account for 20% of industry sales. 15 - Media: mass oriented magazines, e.g. Saturday Veening Post, Look, Life, Saturday Review, This Week disappearing. New publications are more specialty oriented. 17 Outdoor is an effective vehicle to build reach. 18 (at 9057-9091) 20 IV. Brand Analysis 21 - New product introductions important though difficult post broadcast ban. 22 - Present five year plan for individual brands: 23 1. Marlboro 24 - "Marlboro's demographics reflect the brand's youthful appeal." 25 - Warlboro's advertising continues to be the primary tool in motivating the consumer." 28 will continue to be a major determinant of Marlboro's future success." 29 - Similar presentation for: 30 2. Benson and Hedges 31 - "The number of women smoking is not declining; women are haveing [sic] less success in their efforts to stop smoking." Therefore, "if brand advertrising continues to deliver brand image" the growth r			45 Area Managers for Chain Stores
10 691 Sales Representatives 11 - Current merchandising techniques will continue, e.g. paying for shelf space and counter displays. 13 - Vending machines account for 20% of industry sales. 14 - Chain drug stores account for 60% of industry sales. 15 - Media: mass oriented magazines, e.g. Saturday Evening Post, Look, Life, Saturday Review, This Week disappearing. New publications are more specialty oriented. 17 Outdoor is an effective vehicle to build reach. 18 (at 9057-9091) 19 - New product introductions important though difficult post broadcast ban. 21 - New product introductions important though difficult post broadcast ban. 22 - Present five year plan for individual brands: 23 1. Marlboro 24 - "Marlboro's demographics reflect the brand's youthful appeal." 25 - "Marlboro's devertising continues to be the primary tool in motivating the consumer." 26 - Similar presentation for: 27 - Similar presentation for: 28 - Similar presentation for: 30 2. Benson and Hedges 31 3. Virginia Slims 32 - "The number of women smoking is not declining; women are havering [sic] less success in their efforts to stop smok	8		50 Area Managers for Distributors
11 - Current merchandising techniques will continue, e.g. paying for shelf space and counter displays. 13 - Vending machines account for 20% of industry sales. 14 - Chain drug stores account for 60% of industry sales. 15 - Media: mass oriented magazines, e.g. Saturday Evening Post, Look, Life, Saturday Review, This Week disappearing. New publications are more specialty oriented. 16 Review, This Week disappearing. New publications are more specialty oriented. 17 Outdoor is an effective vehicle to build reach. 18 (at 9057-9091) 20 IV. Brand Analysis 21 - New product introductions important though difficult post broadcast ban. 22 - Present five year plan for individual brands: 23 1. Marlboro 24 - "Marlboro's demographics reflect the brand's youthful appeal." 25 - "Marlboro's demographics reflect the brand's youthful appeal." 26 - "Marlboro's demographics reflect the brand's wouthful appeal." 27 - "Our advertising, if supported at a significant dollar expenditure, will continue to be a major determinant of Marlboro's future success." 29 - Similar presentation for: 30 2. Benson and Hedges 31 3. Virginia Slims 31	9		21 Military Representatives
11 - Current merchandising techniques will continue, e.g. paying for shelf space and 12 counter displays. 13 - Vending machines account for 20% of industry sales. 14 - Chain drug stores account for 60% of industry sales. 15 - Media: mass oriented magazines, e.g. Saturday Evening Post, Look, Life, Saturday 16 Review, This Week disappearing. New publications are more specialty oriented. 17 Outdoor is an effective vehicle to build reach. 18 (at 9057-9091) 20 IV. Brand Analysis 21 - New product introductions important though difficult post broadcast ban. 22 - Present five year plan for individual brands: 23 1. Marlboro 24 - "Marlboro's demographics reflect the brand's youthful appeal." 25 - "Our advertising, if supported at a significant dollar expenditure, will continue to be a major determinant of Marlboro's future success." 29 - Similar presentation for: 31 3. Virginia Slims 32 - "The number of women smoking is not declining; women are haveing [sic] less success in their efforts to stop smoking." Therefore, "if brand advertising continues to deliver brand image" the growth rate should continue. 36 - Virginia Slims is a "most dynamic brand" and "press	10		691 Sales Representatives
12 counter displays. 13 - Vending machines account for 20% of industry sales. 14 - Chain drug stores account for 60% of industry sales. 15 - Media: mass oriented magazines, e.g. Saturday Evening Post, Look, Life, Saturday Review, This Week disappearing. New publications are more specialty oriented. 17 Outdoor is an effective vehicle to build reach. 18 (at 9057-9091) 20 IV. 21 - New product introductions important though difficult post broadcast ban. 22 - Present five year plan for individual brands: 23 1. Marlboro 24 - "Marlboro's demographics reflect the brand's youthful appeal." 25 - "Marlboro's demographics reflect the brand's youthful appeal." 26 - "Marlboro's demographics reflect the brand's youthful appeal." 27 - "Marlboro's demographics reflect the brand's youthful appeal." 28 - "Marlboro's demographics reflect the brand's youthful appeal." 29 - Similar presentation for: 30 2. Benson and Hedges 31 3. Virginia Slims 32 - "The number of women smoking is not declining; women are havering [sic] less success in their efforts to stop smoking." Therefore, "if brand advertising continues to deliver bra	11		
 Vending machines account for 20% of industry sales. Chain drug stores account for 60% of industry sales. Media: mass oriented magazines, e.g. Saturday Evening Post, Look, Life, Saturday Review, This Week disappearing. New publications are more specialty oriented. Outdoor is an effective vehicle to build reach. (at 9057-9091) IV. Brand Analysis - New product introductions important though difficult post broadcast ban. - Present five year plan for individual brands: 1. <u>Marlboro</u> "Marlboro's demographics reflect the brand's youthful appeal." "Marlboro's demographics reflect the brand's youthful appeal." "Marlboro's demographics reflect a significant dollar expenditure, will continue to be a major determinant of Marlboro's future success." Similar presentation for: <u>Benson and Hedges</u> <u>Virginia Slims</u> "The number of women smoking is not declining; women are haveing [sic] less success in their efforts to stop smoking." Therefore, "if brand advertising continues to be diver brand "and "pressure must be kept up on the consumer." <u>Virginia Slims</u> <u>Alpine</u> (at 9093-9162) V. Economic Forecast U. S. population by age (at 9164-9168) 			
14 - Chain drug stores account for 60% of industry sales. 15 - Media: mass oriented magazines, e.g. Saturday Evening Post, Look, Life, Saturday Review, This Week disappearing. New publications are more specialty oriented. 16 Outdoor is an effective vehicle to build reach. 18 (at 9057-9091) 20 IV. 21 - New product introductions important though difficult post broadcast ban. 22 - Present five year plan for individual brands: 23 1. Marlboro's demographics reflect the brand's youthful appeal." 24 - "Marlboro's devertising continues to be the primary tool in motivating the consumer." 25 - "Marlboro's advertising continues to be the primary tool in motivating the consumer." 26 will continue to be a major determinant of Marlboro's future success." 29 - Similar presentation for: 30 2. Benson and Hedges 31 3. <u>Virginia Slims</u> 32 - "The number of women smoking is not declining; women are haveing [sic] less success in their efforts to stop smoking." Therefore, "if brand advertising continues to deliver brand image" the growth rate should continue. 33 - Virginia Slims is a "most dynamic brand" and "pressure must be kept up on the consumer." 34 4. <u>Parliament</u> 35 <t< td=""><td></td><td></td><td></td></t<>			
15 - Media: mass oriented magazines, e.g. Saturday Evening Post, Look, Life, Saturday 16 Review, This Week disappearing. New publications are more specialty oriented. 17 Outdoor is an effective vehicle to build reach. 18 (at 9057-9091) 20 IV. 21 - New product introductions important though difficult post broadcast ban. 22 - Present five year plan for individual brands: 23 1. Marlboro's demographics reflect the brand's youthful appeal." 24 - "Marlboro's demographics reflect the brand's youthful appeal." 25 - "Marlboro's demographics reflect the brand's youthful appeal." 26 - "Marlboro's demographics reflect the brand's youthful appeal." 27 - "Marlboro's advertising continues to be the primary tool in motivating the consumer." 28 will continue to be a major determinant of Marlboro's future success." 29 - Similar presentation for: 30 2. Benson and Hedges 31 3. Virginia Silms 32 - "The number of women smoking is not declining; women are haveing [sic] less success in their efforts to stop smoking." Therefore, "if brand advertising continues to deliver brand image" the growth rate should continue. 35 - Virginia Silms is a "most dynamic brand" and "pressur			
16 Review, This Week disappearing. New publications are more specialty oriented. 17 Outdoor is an effective vehicle to build reach. 18 (at 9057-9091) 20 IV. Brand Analysis 21 - New product introductions important though difficult post broadcast ban. 22 - Present five year plan for individual brands: 23 1. Marlboro 24 - "Marlboro's demographics reflect the brand's youthful appeal." 25 - "Marlboro's advertising continues to be the primary tool in motivating the consumer." 26 - "Marlboro's advertising continues to be the primary tool in motivating the consumer." 27 - "Our advertising, if supported at a significant dollar expenditure, will continue to be a major determinant of Marlboro's future success." 28 3. Virginia Slims 31 3. Virginia Slims 32 - "The number of women smoking is not declining; women are haveing [sic] less success in their efforts to stop smoking." Therefore, "if brand advertising continues to deliver brand image" the growth rate should continue. 36 - Virginia Slims is a "most dynamic brand" and "pressure must be kept up on the consumer." 38 4. Parliament 39 5. Alpine 40 6. Multifilter 41 <			
17 Outdoor is an effective vehicle to build reach. (at 9057-9091) 19 IV. 20 IV. 21 - New product introductions important though difficult post broadcast ban. 22 - Present five year plan for individual brands: 23 1. 24 - "Marlboro's demographics reflect the brand's youthful appeal." 25 - "Marlboro's advertising continues to be the primary tool in motivating the consumer." 26 - "Our advertising, if supported at a significant dollar expenditure, will continue to be a major determinant of Marlboro's future success." 29 - Similar presentation for: 30 2. 31 3. 32 - "The number of women smoking is not declining; women are haveing [sic] less success in their efforts to stop smoking." Therefore, "if brand advertising continues to deliver brand image" the growth rate should continue. 36 - Virginia Slims is a "most dynamic brand" and "pressure must be kept up on the consumer." 38 4. 41 (at 9093-9162) 42 - 43 V. 45 (at 9164-9168)			
18 (at 9057-9091) 19 . New product introductions important though difficult post broadcast ban. 21 - New product introductions important though difficult post broadcast ban. 22 - Present five year plan for individual brands: 23 1. Marlboro 24 - "Marlboro's demographics reflect the brand's youthful appeal." 25 - "Marlboro's advertising continues to be the primary tool in motivating the consumer." 26 - "Marlboro's advertising continues to be the primary tool in motivating the consumer." 27 - "Our advertising, if supported at a significant dollar expenditure, will continue to be a major determinant of Marlboro's future success." 29 - Similar presentation for: 30 2. Benson and Hedges 31 3. Virginia Slims 32 - "The number of women smoking is not declining; women are haveing [sic] less success in their efforts to stop smoking." Therefore, "if brand advertising continues to deliver brand image" the growth rate should continue. 36 - Virginia Slims is a "most dynamic brand" and "pressure must be kept up on the consumer." 38 4. Parliament 39 5. Alpine 40 6. Multifilter 41 (at 9093-9162) 42 V. Economic Forecast<			
19 IV. Brand Analysis 20 IV. Brand Analysis 21 - New product introductions important though difficult post broadcast ban. 22 - Present five year plan for individual brands: 23 1. Marlboro 24 - "Marlboro's demographics reflect the brand's youthful appeal." 25 - "Marlboro's advertising continues to be the primary tool in motivating the consumer." 26 - "Marlboro's advertising, if supported at a significant dollar expenditure, will continue to be a major determinant of Marlboro's future success." 29 - Similar presentation for: 20 2. Benson and Hedges 31 3. Virginia Slims 32 - "The number of women smoking is not declining; women are haveing [sic] less success in their efforts to stop smoking." Therefore, "if brand advertising continues to deliver brand image" the growth rate should continue. 36 - Virginia Slims is a "most dynamic brand" and "pressure must be kept up on the consumer." 38 4. Parliament 39 5. Alpine 40 6. Multifilter 41 (at 9093-9162) 42 V. Economic Forecast 45 (at 9164-9168)			
20IV.Brand Analysis21- New product introductions important though difficult post broadcast ban.22- Present five year plan for individual brands:231.24- "Marlboro's demographics reflect the brand's youthful appeal."25- "Marlboro's advertising continues to be the primary tool in motivating the consumer."26- "Our advertising, if supported at a significant dollar expenditure, will continue to be a major determinant of Marlboro's future success."29- Similar presentation for:302.313.32- "The number of women smoking is not declining; women are haveing [sic] less success in their efforts to stop smoking." Therefore, "if brand advertising continues to deliver brand image" the growth rate should continue.36- Virginia Slims is a "most dynamic brand" and "pressure must be kept up on the consumer."384.395.395.406.41(at 9093-9162)42-43V.44- U.S. population by age (at 9164-9168)			(at 9057-9091)
21 - New product introductions important though difficult post broadcast ban. 22 - Present five year plan for individual brands: 23 1. Marlboro 24 - "Marlboro's demographics reflect the brand's youthful appeal." 25 - "Marlboro's advertising continues to be the primary tool in motivating the consumer." 26 - "Our advertising, if supported at a significant dollar expenditure, will continue to be a major determinant of Marlboro's future success." 29 - Similar presentation for: 30 2. Benson and Hedges 31 3. Virginia Slims 32 - "The number of women smoking is not declining; women are haveing [sic] less success in their efforts to stop smoking." Therefore, "if brand advertising continues to deliver brand image" the growth rate should continue. 36 - Virginia Slims is a "most dynamic brand" and "pressure must be kept up on the consumer." 38 4. Parliament 39 5. Alpine 40 6. Multifilter 41 (at 9093-9162) 42 - U.S. population by age (at 9164-9168)			
 Present five year plan for individual brands: Marlboro "Marlboro's demographics reflect the brand's youthful appeal." "Marlboro's advertising continues to be the primary tool in motivating the consumer." "Our advertising, if supported at a significant dollar expenditure, will continue to be a major determinant of Marlboro's future success." Similar presentation for: <u>Benson and Hedges</u> <u>Virginia Slims</u> "The number of women smoking is not declining; women are haveing [sic] less success in their efforts to stop smoking." Therefore, "if brand advertising continues to deliver brand image" the growth rate should continue. Virginia Slims is a "most dynamic brand" and "pressure must be kept up on the consumer." <u>Alpine</u> <u>Multifilter</u> (at 9093-9162) V. Economic Forecast - U.S. population by age (at 9164-9168) 		IV.	
23 1. Marlboro 24 -"Marlboro's demographics reflect the brand's youthful appeal." 25 - "Marlboro's advertising continues to be the primary tool in motivating the consumer." 26 - "Our advertising, if supported at a significant dollar expenditure, will continue to be a major determinant of Marlboro's future success." 29 - Similar presentation for: 30 2. Benson and Hedges 31 3. Virginia Slims 32 - "The number of women smoking is not declining; women are 33 Mariboro is a avertising continues to deliver brand image" the growth rate should continue. 36 - Virginia Slims is a "most dynamic brand" and "pressure must be kept up on the consumer." 38 4. Parliament 39 5. Alpine 40 6. Multifilter 41 (at 9093-9162) 43 V. Economic Forecast 44 - U.S. population by age 45 (at 9164-9168)			
24 -"Marlboro's demographics reflect the brand's youthful appeal." 25 - "Marlboro's advertising continues to be the primary tool in motivating the consumer." 26 - "Our advertising, if supported at a significant dollar expenditure, will continue to be a major determinant of Marlboro's future success." 29 - Similar presentation for: 30 2. Benson and Hedges 31 3. Virginia Slims 32 - "The number of women smoking is not declining; women are haveing [sic] less success in their efforts to stop smoking." Therefore, "if brand advertising continues to deliver brand image" the growth rate should continue. 36 - Virginia Slims is a "most dynamic brand" and "pressure must be kept up on the consumer." 38 4. Parliament 39 5. Alpine 40 6. Multifilter 41 (at 9093-9162) 43 V. Economic Forecast 44 - U.S. population by age (at 9164-9168)			
 - "Marlboro's advertising continues to be the primary tool in motivating the consumer." - "Our advertising, if supported at a significant dollar expenditure, will continue to be a major determinant of Marlboro's future success." - Similar presentation for: 2. Benson and Hedges 3. <u>Virginia Slims</u> - "The number of women smoking is not declining; women are haveing [sic] less success in their efforts to stop smoking." Therefore, "if brand advertising continues to deliver brand image" the growth rate should continue. - Virginia Slims is a "most dynamic brand" and "pressure must be kept up on the consumer." 4. <u>Parliament</u> 5. <u>Alpine</u> 6. <u>Multifilter</u> 41 (at 9093-9162) 43 V. Economic Forecast - U.S. population by age (at 9164-9168) 			
26motivating the consumer."27- "Our advertising, if supported at a significant dollar expenditure, will continue to be a major determinant of Marlboro's future success."29- Similar presentation for: 30302. Benson and Hedges 31313. Virginia Slims32- "The number of women smoking is not declining; women are haveing [sic] less success in their efforts to stop smoking." Therefore, "if brand advertising continues to deliver brand image" the growth rate should continue.36- Virginia Slims is a "most dynamic brand" and "pressure must be kept up on the consumer."384. Parliament 9395. Alpine (at 9093-9162)43V. Economic Forecast (at 9164-9168)	24		-"Marlboro's demographics reflect the brand's youthful appeal."
 - "Our advertising, if supported at a significant dollar expenditure, will continue to be a major determinant of Marlboro's future success." - Similar presentation for: 2. Benson and Hedges 3. <u>Virginia Slims</u> - "The number of women smoking is not declining; women are haveing [sic] less success in their efforts to stop smoking." Therefore, "if brand advertising continues to deliver brand image" the growth rate should continue. - Virginia Slims is a "most dynamic brand" and "pressure must be kept up on the consumer." 4. <u>Parliament</u> 5. <u>Alpine</u> 6. <u>Multifilter</u> 41 (at 9093-9162) 43 V. Economic Forecast - U.S. population by age (at 9164-9168) 	25		- "Marlboro's advertising continues to be the primary tool in
28 will continue to be a major determinant of Marlboro's future success." 29 - Similar presentation for: 30 2. Benson and Hedges 31 3. Virginia Slims 32 - "The number of women smoking is not declining; women are 33 Marine for: 34 - "The number of women smoking is not declining; women are 35 - "The number of women smoking is not declining; women are 36 - "The number of women smoking is not declining; women are 37 - "The number of women smoking is not declining; women are 38 - Virginia Slims is a "most dynamic brand" and "pressure must be 37 kept up on the consumer." 38 4. Parliament 39 5. Alpine 40 6. Multifilter 41 (at 9093-9162) 42 - 43 V. Economic Forecast 44 - U.S. population by age 45 (at 9164-9168)	26		motivating the consumer."
28will continue to be a major determinant of Marlboro's future success."29- Similar presentation for:302. Benson and Hedges313. Virginia Slims32- "The number of women smoking is not declining; women are33haveing [sic] less success in their efforts to stop smoking." Therefore,34"if brand advertising continues to deliver brand image" the growth35rate should continue.36- Virginia Slims is a "most dynamic brand" and "pressure must be37kept up on the consumer."384. Parliament395. Alpine406. Multifilter41(at 9093-9162)43V.43V.44- U.S. population by age45(at 9164-9168)	27		- "Our advertising, if supported at a significant dollar expenditure,
 Similar presentation for: 2. Benson and Hedges 3. <u>Virginia Slims</u> - "The number of women smoking is not declining; women are haveing [sic] less success in their efforts to stop smoking." Therefore, "if brand advertising continues to deliver brand image" the growth rate should continue. - Virginia Slims is a "most dynamic brand" and "pressure must be kept up on the consumer." 4. <u>Parliament</u> 5. <u>Alpine</u> (at 9093-9162) V. Economic Forecast - U.S. population by age (at 9164-9168) 	28		
302. Benson and Hedges313. Virginia Slims32- "The number of women smoking is not declining; women are haveing [sic] less success in their efforts to stop smoking." Therefore, "if brand advertising continues to deliver brand image" the growth rate should continue.36- Virginia Slims is a "most dynamic brand" and "pressure must be kept up on the consumer."384. Parliament395. Alpine406. Multifilter41(at 9093-9162)42- U.S. population by age (at 9164-9168)	29		
313. Virginia Slims32- "The number of women smoking is not declining; women are haveing [sic] less success in their efforts to stop smoking." Therefore, "if brand advertising continues to deliver brand image" the growth rate should continue.36- Virginia Slims is a "most dynamic brand" and "pressure must be kept up on the consumer."384. Parliament 9395. Alpine (at 9093-9162)41(at 9093-9162)424343V. Economic Forecast (at 9164-9168)	30		•
 32 - "The number of women smoking is not declining; women are haveing [sic] less success in their efforts to stop smoking." Therefore, "if brand advertising continues to deliver brand image" the growth rate should continue. 36 - Virginia Slims is a "most dynamic brand" and "pressure must be kept up on the consumer." 38 4. <u>Parliament</u> 39 5. <u>Alpine</u> 40 6. <u>Multifilter</u> 41 (at 9093-9162) 42 43 V. Economic Forecast 44 - U.S. population by age 45 (at 9164-9168) 			-
 haveing [sic] less success in their efforts to stop smoking." Therefore, "if brand advertising continues to deliver brand image" the growth rate should continue. Virginia Slims is a "most dynamic brand" and "pressure must be kept up on the consumer." 4. <u>Parliament</u> 5. <u>Alpine</u> 6. <u>Multifilter</u> (at 9093-9162) V. Economic Forecast U.S. population by age (at 9164-9168) 			
 34 "if brand advertising continues to deliver brand image" the growth 35 rate should continue. 36 - Virginia Slims is a "most dynamic brand" and "pressure must be 37 kept up on the consumer." 38 4. <u>Parliament</u> 39 5. <u>Alpine</u> 40 6. <u>Multifilter</u> 41 (at 9093-9162) 42 43 V. Economic Forecast 44 - U.S. population by age 45 (at 9164-9168) 			
35 rate should continue. 36 - Virginia Slims is a "most dynamic brand" and "pressure must be kept up on the consumer." 37 4. Parliament 39 5. Alpine 40 6. Multifilter 41 (at 9093-9162) 42 - U.S. population by age 45 (at 9164-9168)			
36- Virginia Slims is a "most dynamic brand" and "pressure must be kept up on the consumer."374. Parliament395. Alpine406. Multifilter41(at 9093-9162)424343V.44- U.S. population by age (at 9164-9168)			
$\begin{array}{cccc} 37 & & & & & & \\ 38 & & & 4. \underline{Parliament} \\ 39 & & 5. \underline{Alpine} \\ 40 & & & 6. \underline{Multifilter} \\ 41 & & & (at 9093-9162) \\ 42 & & & \\ 43 & V. & Economic Forecast \\ 44 & & - U.S. population by age \\ 45 & & & (at 9164-9168) \end{array}$			
$\begin{array}{cccc} 38 & 4. \underline{Parliament}\\ 39 & 5. \underline{Alpine}\\ 40 & 6. \underline{Multifilter}\\ 41 & (at 9093-9162)\\ 42 \\ 43 & V. Economic Forecast\\ 44 & - U.S. population by age\\ 45 & (at 9164-9168)\\ \end{array}$			
39 5. Alpine 40 6. Multifilter 41 (at 9093-9162) 42 - 43 V. 44 - 45 (at 9164-9168)			1 1
40 6. Multifilter 41 (at 9093-9162) 42 - 43 V. 44 - 45 (at 9164-9168)			
41 (at 9093-9162) 42 43 V. 44 - U.S. population by age 45 (at 9164-9168)			
4243V.44- U.S. population by age45(at 9164-9168)			
43V.Economic Forecast44- U.S. population by age45(at 9164-9168)			(at 9095-9102)
44 - U.S. population by age 45 (at 9164-9168)		N7	
45 (at 9164-9168)		ν.	
46			(at 9164-9168)
	46		

1 1005159031-9168 (U.S. Ex. 26,207).

*B. Defendants' Public Statements About the Purpose of Their Marketing Activities*Q. Did the cigarette manufacturers ever publicly state the purpose of their marketing
activities?

5 A. Yes, quite frequently.

6 Q. What did they say publicly?

7 A. Their message was quite consistent. It was that all of their marketing activities had one and 8 only one purpose: to impact the brand choice of adults who had already chosen to smoke. There are 9 two elements to brand choice. The first is to influence someone smoking another brand to switch to 10 your brand. The second is to keep those people who are smoking your brand loyal to you rather 11 than switch to a competitor. The tobacco companies also regularly stated that they did not wish to 12 impact teenagers and in fact only marketed to adults. The tobacco companies expressly stated they 13 had no interest in either (1) increasing the likelihood of anyone's beginning to smoke or (2) 14 decreasing the likelihood that a current smoker would quit.

Q. Can you give any examples from the 1970s where Defendants made such public statements?

A. Yes. In 1979, the Tobacco Institute's pamphlet "Fact or Fancy?" stated: "the tobacco
industry does not try to persuade anyone to smoke. Nor does it discourage anyone who makes up
his of her mind to quit. Smoking is an adult custom, to be decided by mature, thinking persons."
TIMN0133740-3798 at 3786 (U.S. Ex. 21,280).

Also in 1979, the Secretary of Health, Education and Welfare received letters from both R.J.
Mulligan, the President of Liggett, and C.I. McCarthy, the Chairman of Brown & Williamson, to
this effect. Specifically, Mulligan wrote in a letter dated May 18, 1979: "this Company does not

promote or advertise its cigarette products to children or young people under twenty-one years of
 age, nor are promotional activities and advertising aimed at encouraging such children and young
 people to begin smoking or even continue smoking." 1003058023-8024 at 8023 (U.S. Ex. 20,149).

McCarthy of Brown & Williamson wrote in a letter dated June 1, 1979: "We maintain a
strict policy against promoting cigarettes to persons under 21 years of age." 660008960-8961 at
8960 (U.S. Ex. 21,524).

7 Q. What do the Defendants' statements you have just cited communicate to the public?

A. They state two important things that the tobacco companies claim <u>not</u> to do. First, they
declare that they do not market to anyone under the age of 21. Second, they say the tobacco
companies make no attempt to encourage anyone to begin smoking nor do the tobacco companies
try to deter anyone from quitting. This means there is only one thing, according to their statements,
that the tobacco companies marketing aims to do. That is to influence the brand choice of someone
who is already smoking.

Q. Can you cite any instances from the 1980s where the Defendants made similar public statements?

A. Again, there are many but I will just cite a few. In fact, it is the tobacco companies public position today that nothing they do impacts the number of people smoking at a given time but rather impacts only just the brand choice of those who smoke. In a 1981 pamphlet entitled "Smoking Issues," British American Tobacco stated: "BAT and other major tobacco companies have adopted a policy of neither promoting their products to children nor of making their cigarettes attractive to them." 109358710-8719 at 8716 (U.S. Ex. 34,861).

In 1984, R.J. Reynolds stated in a document entitled "Questions and Answers": "We do not target our advertising to minors. . . . We do not develop marketing plans against young people, we do not advertise to young people, we do not conduct consumer surveys among young people, and
 we have no intention of ever making any efforts to bring them into our market." 502276627-6637
 at 6633 (U.S. Ex. 20,698).

In 1984, the Tobacco Institute spoke for the industry saying: "we do not want youngsters
smoking cigarettes. That has been our policy for many years and it is a policy which has guided
and will continue to guide our industry's marketing, promotion and advertising practices."

7 TIMN0053189-3191 at 2189 (U.S. Ex. 77,043).

12

0.

A Tobacco Institute publication from January 1989 entitled "The Anti-Smoking Campaign: Enough is Enough" stated: "Fact: the purpose and function of cigarette advertising is to maintain brand loyalty or promote brand switching among people who already smoke." 507635309-5348 at 5331 (U.S. Ex. 66,484).

A. They show how consistent the companies have been over the years in saying their marketing
is meant to have no impact on young people and that the only impact is on the brand choice of those
who already smoke.

What do the Defendants' statements you have just cited communicate to the public?

Q. Can you cite any examples from the 1990s showing that Defendants continued to make
 similar public statements?

A. Again, there are many but I will just cite a couple. In 1991, a Philip Morris advertisement
read: "smoking is an adult decision. . . . Philip Morris USA does not market cigarettes to children
because smoking is an adult choice." 2022881503-1503 (U.S. Ex. 20,365).

Another example is a British American Tobacco statement from 1993 in a document entitled
 "Statement of Business Conduct" that "tobacco advertising and marketing programs are used to

- cause existing adult smokers to switch from one brand to another and are not to encourage young
 people to start smoking." 503074962-4985 at 4979 (U.S. Ex. 21,869).
- At the <u>Minnesota</u> tobacco trial in 1998, Lynn J. Beasley, Executive Vice President for
 Marketing at R.J. Reynolds, was asked if "getting new smokers into the market" was ever an
 objective of R.J. Reynolds's marketing. She replied: "No it has never been." Testimony of Lynn J.
 Beasley, <u>State of Minnesota v. Philip Morris Inc., et al.</u>, April 20, 1998, C1-94-8565, 35:16-20.
- 7 Q. What do the Defendants' public statements you have just cited communicate?

A. They show the continuation over another decade of the many public statements that none of the millions (and recently billions) of dollars the tobacco companies spent on marketing every year – on new products, on gaining retail visibility, on coupons to provide "cents-off" at retail, on advertising, on having a large sales force, on public relations – have any impact at all on the number of smokers at a given time. The tobacco companies claim absolutely no interest in or effort to gain new smokers. And, the tobacco companies declare explicitly that they do not market to young people, new smokers, or teenagers in any way.

Q. Have Defendants changed their public position on the purpose of their marketing since 16 1998 when they entered into the Master Settlement Agreement?

A. No. The companies still declare the industry position that smoking is an adult custom and
the only impact of their cigarette marketing is to influence the brand choice of adults who have
already chosen to smoke, i.e. tobacco companies publicly state that they engage in marketing for
brands only to draw smokers from other brands to their brand and to protect their brand from similar
incursion by others.

Q. Dr. Dolan, did you have a chart created that shows many of Defendants' public statements?

A. Yes. Because of its length, it is attached at the end of my testimony and labeled
 Demonstrative #9.

3 Q. Does your Demonstrative #9 include any of Defendants' public statements that the 4 cigarette market is a "mature market"?

A. Yes. For example, I cite to a public statement made by Tobacco Institute spokesperson
Brennan Dawson on *CBS News Nightwatch*, broadcast on February 27, 1990. Dawson stated:
"advertising doesn't cause smokers . . . And advertising in a mature market doesn't create the urge
to run out and buy a pack of cigarettes." CORTI1731-1738 at 1734, 1737 (U.S. Ex. 87,735).

9 Q. Have Defendants described the cigarette market as a "mature market" in other 10 contexts?

A. Yes. Defendants described the cigarette market as a "mature market" in their Final
Proposed Findings of Fact, filed July 1, 2004, citing to their expert Richard Semenik. Defendants'
Findings state: "Dr. Semenik explains that cigarettes, as a 'mature product,' for [sic] advertising and
marketing expenditures cannot and do not affect primary demand." Defendants' Final Proposed
Findings of Fact (R. 3416; filed July 1, 2004) at Chapter 6, ¶ 256.

16 Q. What does the term "mature market" mean in a marketing context?

A. Some people use it to refer to a market in which not much is going on in terms of changes.
As I mentioned above, some categories are "pretty stable" in the sense that no new products are
being introduced, customers pretty much stay the same and they routinely purchase the same
products. These markets tend to be situations in which the buyer is a business, not an individual.
Often the buyer and seller will negotiate a long-term contract because neither the products available
nor the buyer's requirements are changing. The need to adapt your marketing program due to
market change is by far a more common phenomenon than the market maturity phenomenon

because more often new customers enter the market, existing customers' needs change, new
 varieties of product are offered and the rest of the marketing program is adapted.

3 Q. Is a mature market one in which the overall size of the market is declining over time?
4 A. No. Some people make that mistake. You can have a market where unit sales are declining
5 over time but the market is still quite dynamic.

6 Q. Would you describe the cigarette market as a "mature market"?

7 A. No.

8 Q. Why not?

9 A. I regard it as a poor characterization to describe the cigarette market as a mature market. I 10 do realize that the general trend in consumption of cigarettes per capita in the United States has 11 been on a decline since 1973, but to characterize it as a mature market misses the fact that new 12 consumers are entering the market all the time, smokers' concerns and attitudes are changing, the 13 tobacco companies are introducing new brands, and many smokers are actively trying to quit. It's a 14 very dynamic market with the trend of total marketing spending by the tobacco companies on a 15 steady increase. For example, since 1994, Defendants' marketing spending went from \$6 billion to 16 almost \$12 billion in 2001 – as noted by Defendants in their opening statement in this case.

17

C. <u>Actual Purposes of Defendants' Cigarette Marketing</u>

18 Q. Now that you've discussed some of Defendants' public statements about their

19 marketing, what conclusions have you reached about the purpose and impact of Defendants'

20 marketing?

A. The tobacco companies' cigarette marketing had many purposes and impacts. One aspect of
the tobacco companies' marketing was directed to and did impact brand choice. Marketing could
reinforce a brand's value to a user, thus decreasing the likelihood that the user would switch to

another brand. It could also increase the attractiveness of a brand, increasing its ability to draw
current smokers away from his or her brand. But the purpose and impact of the tobacco companies'
marketing was broader than just brand switching among adult smokers. In addition to impacting
brand choice, the tobacco companies' marketing activities created a perception of value and
convenience in acquiring and using the product that also: 1) brought new people including teenagers
into the market; 2) kept people from quitting; and 3) increased the average rate of use of smokers.

Q. Did cigarette manufacturers face any special challenges in their marketing of cigarettes?

9 A. Yes. There were at least four characteristics of cigarettes and the cigarette market that 10 presented special challenges for Defendants to deal with in their marketing. The first was that there 11 is a narrow age window for attracting someone into the product category. Market research showed 12 all the tobacco companies that, unless an individual began smoking by age 18, it was very unlikely 13 that he or she would ever start. So there was only a limited time in which to induce a person to 14 begin smoking.

Second, most potential customers when first trying smoking did not enjoy the taste or product experience. Thus, the tobacco companies knew that other benefits of smoking, like its role in showing your independence or maturity, had to be established in the mind of the consumer.

Third, and again this is something which was well known to the cigarette companies from their own market research, cigarettes are a product category with high brand loyalty. This means that once a person picks a particular brand, he or she tends to stick with it. Brand switching, i.e. a consumer switching from one brand to another, is a pretty uncommon phenomenon in the cigarette market. So, it is a challenge in the sense that if a competitor gets a new customer, it will be hard for another tobacco company to lure them away. Fourth, the vast majority of those who do start smoking eventually want to quit. This
 potential problem for cigarette manufacturers was somewhat offset by the addictive nature of
 cigarettes, making it difficult to quit. But still, this desire to quit presented an added burden or task
 to cigarette marketers as compared to most product categories.

5 Q.

. Given these four known factors, how did Defendants approach marketing?

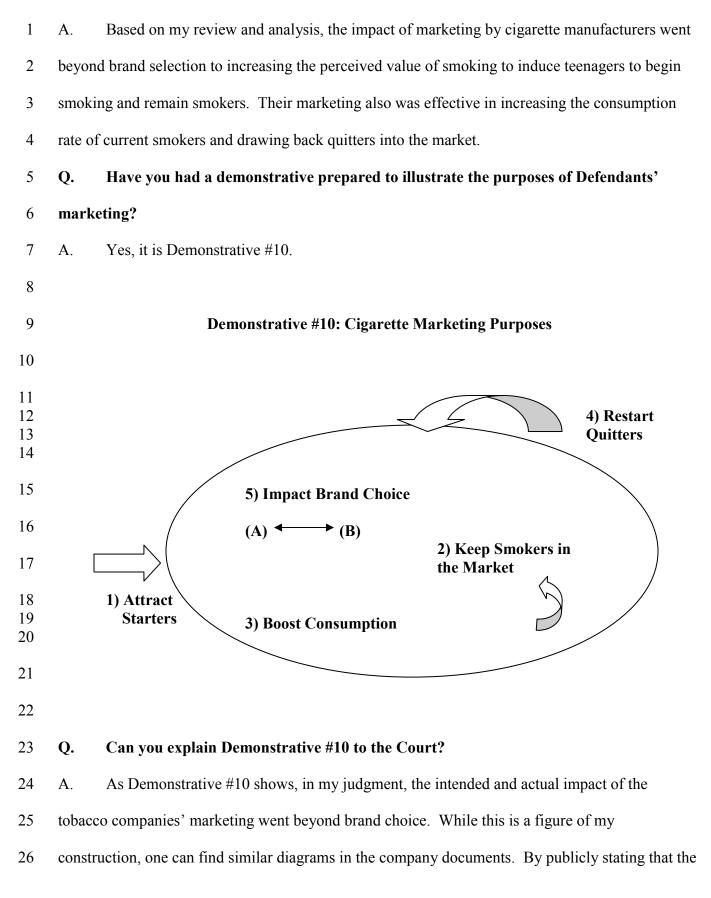
6 A. From these four aspects, which the tobacco companies understood quite well, they 7 developed an understanding of what it would take to be successful. Given that once the tobacco 8 companies got someone to smoke their brand, they were likely to keep them smoking that brand, the 9 tobacco companies wanted to get people as they entered the market. Second, the time to get 10 someone to enter the market was as a teenager. If the tobacco companies did not get a person to 11 begin smoking and begin smoking their brand as a teenager, they likely never got that person as a 12 customer. This showed the importance of "starters" to the tobacco companies. Finally, the tobacco 13 companies had to be aware of the fact that there was the chance a smoker would quit smoking and 14 they had to counteract that. This was the model of success the tobacco companies pursued quite 15 systematically as shown in their marketing plans.

16 Q. Was encouraging brand switching among adult smokers the sole purpose of

17 **Defendants' marketing?**

A. No, encouraging brand switching among adult smokers was not the sole intended impact of the marketing programs of cigarette manufacturers. Based on my review and analysis, both the intended and actual impact were broader – increasing the perceived value of smoking to induce teenagers to begin smoking, attracting them as "starters," and encouraging them to remain smokers; increasing the rate at which smokers consumed cigarettes; and to a lesser extent, restarting quitters.

23 Q. What was the actual impact of Defendants' marketing programs?



1	only impact (intended and actual) of their marketing is to impact brand choice, the manufacturers		
2	are stating publicly they do not care in any way about the size of the market overall, i.e. the number		
3	of cigarettes consumed in a year. The tobacco companies publicly say that they are not concerned		
4	with c	or attempt in any way to influence:	
5	1.	the number of new people including teenagers entering the market and becoming smokers	
6		("Attract Starters" in Demonstrative #10)	
7	2.	the number of current smokers who quit ("Keep Smokers In the Market" in Demonstrative	
8		#10)	
9	3.	the consumption rate of people who do smoke (i.e. the number of cigarettes per day) ("Boost	
10		Consumption" in Demonstrative #10)	
11	4.	the number of people who have quit "restarting" as smokers ("Restart Quitters" in	
12		Demonstrative #10)	
13		In my judgment, contrary to their repeated public statements which I have cited from the	
14	1970s	s, 1980s and 1990s, the companies did seek to influence the overall number of cigarettes sold	
15	in a ti	me period by impacting each of these four factors. This is in addition to the "Brand Choice"	
16	purpo	se, which is shown as purpose #5 in Demonstrative #10.	
17	Q.	How did Defendants seek to influence the overall number of cigarettes sold by	
18	impa	cting these four factors?	
19	A.	Through their marketing activities. First, they used a wide variety of marketing approaches	
20	to esta	ablish the value and appeal of smoking. They knew precisely the teenage groups likely to start	
21	smoki	ing and marketed to these "starters." Once a person started, the tobacco companies sought to	
22	provide reassurances that any negative health issues were really in doubt and "not proven" to keep		
23	that si	moker smoking. They worked to provide the greatest opportunity for smoking and to	

encourage the public to accommodate smokers to keep smoking rates from dropping. Though many
smokers expressed a desire to quit, most attempts to quit were unsuccessful. This was due to the
addictive nature of the product which the companies designed and the health reassurances they
offered. In this way, and in the same ways used to deter smokers from quitting in the first place,
companies brought temporary quitters back into the market.

6 Can you explain briefly how attracting starters is a purpose of cigarette marketing? Q. 7 A. The tobacco companies knew that if they did not attract starters, the market would contract 8 as current smokers died or quit. Marketing helped them establish the intangible benefits of smoking 9 to the young. Tobacco companies knew that with marketing, cigarette smoking becomes not only a 10 physical experience but also is an expression of adulthood and a contributor to one's self image. 11 The tobacco companies understood the special motivations of those they knew to be most likely 12 "new" smokers - teenagers.

Q. Can you explain briefly how boosting consumption as you show in Demonstrative #10 is a purpose of the tobacco companies' cigarette marketing?

15 A. A smoker's rate of use of cigarettes is a function of a number of things. The tobacco 16 companies sought to make sure that a smoker never "ran out" of cigarettes. They did this by 17 making cigarettes available at an extensive array of retail outlets. Also, as mentioned above, they 18 offered deals on purchases of multiple packs so the smoker would maintain an inventory at home. 19 They fought excise tax increases to keep the price down, making it cheaper to smoke than it 20 otherwise would be. Defendants knew from research that tax increases had an important impact on 21 consumption rates. They also worked to afford the smoker as many opportunities to smoke as 22 possible by defeating proposals on smoking bans, e.g. bans at work and in restaurants. They 23 worked to keep smoking a "socially acceptable" phenomenon.

Q. Can you explain briefly how keeping users in the market is a purpose of the tobacco companies' cigarette marketing?

A. Cigarette smoking is kind of an unusual practice in that most of the people who do it want to quit. Defendants knew this and wanted to decrease this urge to quit. They did this by marketing to downplay the health risks of cigarette smoking, offering low tar brands to provide what they called "health reassurance" even though they knew low tar cigarettes were in fact no better for you than regular cigarettes, and offering supportive advertising messages.

8 Q. How important was successful marketing to Defendants?

A. It was vital. Just consider how valuable a "pack-a-day" customer is to a cigarette
manufacturer. Using numbers from R.J. Reynolds' website, the average retail price of a package of
cigarettes in 2003 (through November) was \$3.76. \$1.74 of this represented taxes of various forms
meaning \$2.02 was left for the wholesaler/retailer ("the intermediaries") and manufacturer. The
revenue to the manufacturer was \$1.71 per pack, making a pack-a-day customer worth \$661 per
year in revenues. If a customer smoked for 50 years, he or she would represent \$33,000 in revenues
to a firm.

16

D. Defendants Market to Starters Who Are Primarily Teenagers

17

1. <u>Defendants Set Marketing Objectives Aimed At Starters</u>

Q. We will cover each of Defendants' efforts in more detail. Let's begin with the
attraction of new people into the market from your Demonstrative #10. You have just
testified that Defendants marketed their cigarettes to starters. What do Defendants mean by
"starters"?

A. The term "starters" is used in quite a few of the Defendants' documents. A starter is
someone who is new to the market, someone who begins smoking. The companies knew that the

outcome of their marketing was that "starters" were typically teenagers. That's why they publicly
 claimed to have no interest in the phenomenon and claimed to do absolutely nothing which
 increased anyone's likelihood of beginning to smoke.

4 Q. What is your basis for concluding that cigarette manufacturers market to starters who
5 are primarily teenagers?

A. I have based this conclusion on my examination of internal company documents. While the
companies' public statements during this time period were that their marketing programs were not
directed to starters, the documents including tobacco company marketing plans I have reviewed
show otherwise. Companies typically created annual marketing plans setting out objectives for the
year. I described the contents of a typical plan earlier. These plans were the basis for discussion
within the company and approved by senior management to guide the activities for the year.

Q. Can you provide an example of such a document which indicates a concern or
objective with respect to new smokers or "starters"?

A. Yes. R.J. Reynolds's "1969 Camel Filter Marketing Plan" listed under "Objectives" for
15 1969: "Camel Filter's relative ability to attract switchers and new smokers should be maintained at
present levels" and identified R.J. Reynolds's "Sales Promotion Plan Strategy" as: "[t]o attract and
hold new male smokers." 502324051-4079 at 4062, 4067 (U.S. Ex. 49,120).

18 Q. What is important about this plan?

A. In this marketing plan, R.J. Reynolds is saying that its objective for Camel Filter is to attract
two distinct groups. First are "switchers," i.e. people who are already smoking other brands who
R.J. Reynolds wants to get to switch to Camel. The plan then goes on to name explicitly and
unambiguously a second group, i.e. "new smokers," who R.J. Reynolds also wants to attract to
smoking its brands. This is a direct contradiction of their public statements about having no interest

in new smokers. This document does not itself reference an age of the "new smokers." However,
Defendants knew very well who these new smokers were. As I mentioned earlier, there was a very
narrow window of time during which to attract people. The tobacco companies know that if you
didn't start smoking as a teenager, you were unlikely to ever start.

5

О.

How do you know that Defendants were aware of this fact?

A. The documents show that Defendants both researched this point and cited research carried
out by others. As a specific example, a widely circulated report at R.J. Reynolds noted that "less
than one-third of smokers start after age 18." 507241613-1838 at 1617 (U.S. Ex. 20,774).

9 Q. Can you provide another example of a document showing that Defendants set

10 marketing objectives aimed at teenagers?

A. Yes. R.J. Reynolds's "Winston Menthol 1969 Marketing Strategy" noted that the "brand's
marketing effort will be aimed at . . . [one of three listed] Appealing to new adult smokers."

13 501161582-1582 at 1582 (U.S. Ex. 48,728).

14 Q. Why do you point to this strategy document?

A. Again, while R.J. Reynolds is saying publicly it has no interest in new smokers, here is a plan for one of its brands which clearly states that the marketing effort for Winston Menthol is to be "aimed at" new smokers. In this case, it does say "new adult smokers" but the document again shows that R.J. Reynolds's marketing objective is more than just brand switching, and the company knows that the majority of new smokers are teenagers.

20 Q. Can you provide another example?

21 A. Yes. An R.J. Reynolds "Winston SKS [Super King Size] 1969 Marketing Strategy" state

that the "marketing effort will be directed at . . . [one of four listed] Attracting new adult smokers

23 to Winston SKS." 501161585-1585 at 1585 (U.S. Ex. 48,729).

1

Q. How is this marketing strategy document important?

A. This is similar to the last R.J. Reynolds strategy document I cited. The previous marketing
plan was for Winston Menthol. This is for Winston Super King Size saying that R.J. Reynolds's
aim is attracting "new" smokers.

5 **O**.

Can you provide another example?

A. Yes. A July 16, 1969 R.J. Reynolds marketing plan entitled "1970 Salem Brand Marketing
Plan Final Draft" indicated that "[t]he brand's marketing effort will be directed at . . . [one of five
listed] Appealing to new adult smokers entering the market for the first time," and that "Salem must
continue to recruit new young adult smokers entering the cigarette market for the first time. . . . this
may be Salem's best potential source of new users to replace those who leave the brand by 'giving
up' smoking altogether." 500782015-2026 at 2017, 2019 (U.S. Ex. 48,445).

12

Q. What is the relevance of this marketing plan?

A. This plan is important because it talks about another R.J. Reynolds brand – Salem – and shows that with regard to that brand, at about the same time, R.J. Reynolds had a "new smoker" objective. The document makes explicit who R.J. Reynolds's marketing efforts will be "directed at." The plan makes it very clear as it not only says that R.J. Reynolds must "recruit new" people to smoke Salem but also goes on to elaborate that these should be people "entering the cigarette market for the first time, ..."

19 Q. Can you provide another example?

A. Yes. R.J. Reynolds's "Salem Cigarettes 1971 Marketing Plan" dated June 30, 1970 stated
under the heading "Marketing Strategy Summary" that "[t]he Salem brand's marketing efforts will
be directed at: . . . [one of five listed] Appealing to the young adult smokers (under 25) entering the
market for the first time." The plan also noted, in reference to the above group, "this source of new

business should be protected and, if possible, expanded . . ." 500781987-2014 at 1994, 2006 (U.S.
 Ex. 48,444).

3

Q. How is this marketing plan important?

A. In this Salem plan dated June 30, 1970, again, R.J. Reynolds's effort for Salem is to be
directed to those "entering the market for the first time." This shows that the recognition of the
importance of those entering the market (who were known to be predominantly teenagers) as a
"source of new business" was not just a fleeting thing. Rather, it was a consistent theme. There
was regular recognition of the importance of "starters" and a brand's ability to generate them.

9 Q. Did this Salem objective continue into the future?

A. Yes. R.J. Reynolds's "Salem 1971 Annual Marketing Plan" stated that the "[m]arketing effort will be directed to . . . [one of six listed] Appealing to young adult smokers who are 'new' to the market." One of four promotion plan strategies listed was "[m]aintaining competitive pressure in the market place to capture new smokers . . ." 501140435-0494 at 0445, 0461 (U.S. Ex. 48,724).

14 Q. W

Why do you point to this plan?

A. This is the Salem plan for 1971. So, in the last three documents we have seen R.J. Reynolds
plans dated 1969, 1970, and 1971 make a consistent effort directed to those "new to the market."

Q. Was this directing of efforts to those "new to the market" a continuing phenomenon for other R.J. Reynolds's brands as well as Salem?

19 A. Yes. Picking up with Winston, for which we earlier looked at 1969 plans, an August 24,

20 1971 document prepared for R.J. Reynolds by the William Esty Co., Inc. entitled "Winston 1972

- 21 Media Objectives and Spending Strategy" stated that "Winston will allocate 10% of total working
- 22 media to major market areas which contain the highest concentration of 'new smokers'." Under the

heading "Spending Summary," the plan suggested allocating 30% of total budget to "[a]ttract new 1 2 users." 500729229-9238 at 9235, 9238 (U.S. Ex. 48,355).

3 0.

Can you provide another example?

4 A. Yes. R.J. Reynolds's "Total Winston 1977 Marketing Plan Summary" listed as part of the 5 "Marketing Strategy": "Utilize advertising, the 'Candid' campaign [an advertising campaign] and 6 media as the principal vehicle for strengthening the loyalty of current smokers and for persuading 7 new/competitive smokers to switch to Winston." 500372548-2560 at 2550 (U.S. Ex. 48,188).

8 Why do you point to this marketing plan? 0.

9 A. Here we jump ahead six years with Winston to 1977. There is a mention of using 10 advertising to "strengthen loyalty of current smokers" and getting "competitive smokers to switch to 11 Winston." These are the two components of the single brand switching goal stated by Defendants 12 as the sole impact of their marketing. But their public statements say brand switching is the only 13 goal. This document, continuing the theme that started with documents from 1969 referenced 14 above, explicitly states another purpose of "persuading new" smokers to smoke Winston.

15 **Q**. Can you provide another example from another brand?

16 Yes. An R.J. Reynolds document entitled "Kool Family Utopian Objectives, 1979-1985" A. 17 emphasized that "Kool must achieve a user image that is acceptable to the majority of young adult 18 and starter smokers." 680559149-9162 at 9149 (U.S. Ex. 54,048).

19 Q. How does this document inform your conclusions?

20 The objective is to get an image that resonates not with "current adult smokers" who are the A. 21 only group that Defendants regularly say they are concerned with in their marketing efforts. Here, 22 it quite explicitly says an added, important objective is the individual who is a "starter."

1 О. Earlier you quoted the testimony of Lynn Beasley, Executive Vice President for 2 Marketing at R.J. Reynolds, at the 1998 Minnesota trial, stating that R.J. Reynolds never had 3 an objective of "getting new smokers into the market." What conclusion do you draw from 4 this testimony in light of these R.J. Reynolds documents? 5 I don't believe one can reconcile that the Executive Vice President said that R.J. Reynolds A. 6 never sought new smokers or directed marketing activity to this end with these documents. It is an 7 example of the disconnect between their public statements and actual internal plans. 8 You have provided some examples from R.J. Reynolds. Did other companies have 0. 9 similar documents? 10 A. Yes. For example, a British American Tobacco Company document from 1985 entitled 11 "The Current Group R&D Projects" stated under the heading "BAT: General Marketing Policies" 12 that "[o]verall BAT strategy will be market specific and multi-brand but within each major market 13 major effort behind one brand aimed at starters/young adults." 109870521-0561 at 0536 (U.S. Ex. 14 21,925). 15 Why do you point to this document? **Q**. 16 BAT is saying that in "every major market" – this means geographic region around the A. 17 world – they would have a brand "aimed at" starters. It is another concrete example of how the 18 tobacco companies' public statements about having no interest in starters are simply not true. 19 **Q**. Can you provide an example from any other companies? 20 Yes. Lorillard's "Newport 1992 Strategic Marketing Plan" stated that the Newport brand A. 21 should position itself as "[t]he leading entry level, full flavor cigarette brand in the freshness 22 segment." The marketing plan also stated that the "Consumer Sales Promotion Objective" was 23 "delivering impactive incentives ... to reward current smokers and generate interest and trial

amongst entry-level smokers and competitive users." 92011118-1156 at 1125, 1137 (U.S. Ex.
 22,352).

3 Q. How is this plan significant?

4 A. Newport was a Lorillard menthol brand that had the freshness/coolness image like R.J. 5 Reynolds's menthol brand Salem. Here, Lorillard distinguishes between two groups: (1) 6 competitive users and (2) those entering the market. Lorillard's consumer promotions for Newport 7 were designed not only to "reward current smokers" and appeal to "competitive users" but also to 8 "generate interest and trial amongst entry-level smokers." Newport sought to be the leading "entry 9 level" brand in the freshness or menthol segment. Impacting the "entry" process is one of 10 Lorillard's key concerns. Again, companies understood these "entry" people were predominantly 11 teenagers.

12 Q. Can you sum up the many documents you've just discussed about starters?

13 The tobacco companies could not be more clear and consistent in their public statements A. 14 about their proclaimed purpose and impact of their marketing programs. Their public statements 15 are clear: the brand choice impact is the one and only one impact of their marketing. No one who is 16 not already smoking is supposed to be impacted in any way. No teenager is to be impacted by any 17 of their marketing. Despite industry marketing spending in the billions of dollars in recent years, no 18 one is supposed to be more likely to begin smoking due to any marketing efforts of the companies 19 or their retail partners. While these are their public statements, the internal documents tell a 20 different story. Marketing efforts are directed to (quoting from these documents, cited above) those 21 who are: "new smokers"; "entering the market for the first time"; "new to the market"; "new users"; "starter smokers"; "starters"; "entry-level smokers." The documents show that the tobacco 22 23 companies consistent public statements about the purpose of their marketing are false.

1

2. <u>Defendants Track Starters</u>

2	Q.	Why were "starters" so important to the tobacco companies?
3	A.	First, the tobacco companies needed new people to replace those leaving the market due to
4	death o	or quitting. Second, they knew that the brand loyalty phenomenon was operating – so a
5	capture	ed "starter" was likely to stay with you and be a source of profit for a long time.
6	Q.	What impact did this recognition of brand loyalty and the importance of starters have
7	on the	tobacco companies?
8	A.	It led them to measure and track performance on starters, e.g. how many they were
9	attracti	ing. And they attached the long-term success of a brand to how well it did in attracting
10	starters	S.
11	Q.	Is this reflected in the Defendants' documents?
12	A.	Yes. In marketing plans that I have reviewed, the tobacco companies set out objectives for
13	starters and described their importance. Some of these plans show that tobacco companies tracked	
14	their p	erformance via the percentage of their volume of cigarettes sold attributable to new starters
15	and the	e share of starters it attracted.
16	Q.	Can you provide an example of such a plan?
17	A.	Yes. A 1973 Camel Filter Marketing Plan included a chart describing "Source Of
18	Gain/L	Loss" for Camel Filter, these sources of gains and losses included: "Stopped Smoking" and
19	"New	Smokers." 501496947-6983 at 6959 (U.S. Ex. 48,902).
20	Q.	What does this plan show?
21	A.	It shows that R.J. Reynolds was tracking how it was doing with starters, not just competitive
22	adult s	witchers. R.J. Reynolds was measuring how much of their business came from "new
23	smoke	rs." Again, this is while claiming publicly to have no interest in new smokers.

1 Q. Can you provide another example?

A. Yes. An R.J. Reynolds document entitled "Camel Filter 1973 Annual Marketing Plans"
stated: "Camel Filter continues to perform better than the NFF category in terms of switching gains
and gains from new smokers." 500781016-1089 at 1026 (U.S. Ex. 48,386) (emphasis added).

5 Q. Ho

How is this plan significant?

A. Again, R.J. Reynolds is tracking gains from two distinct sources: switchers and new
smokers, despite claiming no interest in, or efforts to attract, new smokers.

8 Q. Can you provide another example?

9 A. Yes. The 1974 Winston Annual Marketing Plan under the heading "Why Sample Winston"

10 stated: "[t]o maintain Winston's No. 1 position, we must improve our current percentage of <u>New</u>

11 <u>Smokers</u> versus Competitors." 502365820-5988 at 5823 (U.S. Ex. 49,126) (emphasis in original).

12 Q. What does this plan show?

A. It shows R.J. Reynolds considered its performance with respect to new smokers the key to
maintaining their #1 position. So, giving away free samples was not just to induce switching but
also to help garner new smokers.

16 Q. Can you provide another example?

17 A. Yes. A June 16, 1977 plan entitled "Kool 1978 Marketing Plan" prepared for Brown &

18 Williamson by the Ted Bates Advertising Agency lists "Kool has a high starter index" as a brand

19 strength. 674150758-0776 at 0765 (U.S. Ex. 53,900). Brown & Williamson soon after developed a

- 20 Kool marketing plan. The "Brown & Williamson Tobacco Corp. 1979 Marketing Plans Complete
- 21 Brand Plans" noted that Kool needs "significant improvement to maintain starter attraction."

22 680067329-7537 at 7357 (U.S. Ex. 53,988).

23 Q. Why do you point to these plans?

A. They show another tobacco company's focus on starters and the strategic significance the
 firms placed on starters.

3 Q. Can you provide another example?

A. Yes. The "Winston Lights 1980 Annual Marketing Plan" contained a chart describing
"Winston Lights Business Analysis. . . . 1978 Gains/Losses," in which consumers are separated into
the categories "Total," "New," "Stopped" and "Switched." 502245626-5722 at 5636 (U.S. Ex.
49,087).

8 Q. What is the significance of this plan to your conclusion?

9 A. Earlier we saw R.J. Reynolds tracking new smokers for Camel in 1973; here they are doing

10 the same for Winston in 1980. So, it was not a "one-time" thing. On a continuing basis, R.J.

11 Reynolds was assessing its performance with a starter group it publicly claimed to have no interest

12 in. They make a clear distinction between "switched" and "new."

13 Q. Can you provide another example?

A. Yes. Brown & Williamson's "Kool Strategic Brand Plan" from 1980 listed "target
audiences" in "priority order" as: "a) Current Kool ethnic franchise b) Young adult starting
smokers." 670624652-4705 at 4654 (U.S. Ex. 20,973).

17 Q. Why do you point to this plan?

18 A. This shows continued focus on starters by Brown & Williamson. Here it specifically refers
19 to "starting smokers" as one of its "target audiences."

20 Q. Can you provide another example?

21 A. Yes. In the "1985 Winston Marketing Plan," an R.J. Reynolds observation listed under

22 "Conclusions" is: "Marlboro's ability to attract and keep new/young adult smokers offsets its

23 switching losses." 504403375-3435 at 3396 (U.S. Ex. 50,606).

1 Q. How is this plan important?

A. In this case, it is one company, R.J. Reynolds, looking at a competitor, Philip Morris, to
figure out why the competitor has been so successful with its Marlboro brand. One factor R.J.
Reynolds saw in the Philip Morris success was its ability to attract "new" smokers to Marlboro.

5 Q.

Can you provide another example?

A. Yes. The "Salem 1985 Marketing Plan" noted that "Salem significantly increased first usual
brand selectors, helping fuel Salem's gains among younger adults" and also looked at incidence
trends for the following four groups: "New"; "Quit"; "Switched Into"; and "Switched Out."
503938209-8347 at 8222, 8232 (U.S. Ex. 50,529) (U.S. Ex. 50,530).

10 Q. What does this plan show?

A. It shows the continuing interest in "new" smokers as well as switchers at R.J. Reynolds.
Here we also see the terminology of "first usual brand selectors" effectively meaning starters.

13 Q. Can you provide another example?

A. Yes. In a September 16, 1986 Philip Morris memorandum about the "Benson & Hedges
1987 Marketing Plan" to Bob Roper, International Vice President of Marketing at Philip Morris,
and Rick Stirlen, Director and Brand Manager at Philip Morris, from Renee V.H. Simons, Brand
Manager for Benson & Hedges, Simons expressed concern over the fact that "it is expected that
start rates for younger smokers will weaken in this important segment [smokers between the ages of
18-24], making it more difficult for the brand to attract new smokers." 2043641067-1083 at 1068
(U.S. Ex. 38,325).

21 Q. Why do you point to this plan?

A. It shows Philip Morris's concern with "start rates." The industry professed repeatedly that
no tobacco company cared about the number of starters. Here we see planning for a brand impacted

by the fact that, with "start rates" weakening, it would be difficult for Philip Morris to obtain new
 smokers.

3 Q. Can you provide another example?

A. Yes. R.J. Reynolds's "Strategic Plan 1990-1992" stated that "[e]very brand and company in
the cigarette industry on a long-term growth trend can trace success to attracting first usual brand
smokers." 507533003-3035 at 3011 (U.S. Ex. 51,220).

7 Q. What does this plan show?

8 A. This shows that R.J. Reynolds believed that attracting starters before they found a first brand 9 was key to success for any brand. This is due to the well understood brand loyalty phenomenon. If 10 a company gets a starter, it is likely to be able to keep him or her.

11 Q. Can you provide another example?

A. Yes. A 1993 Brown & Williamson document entitled "Kent Key Business Issues" tied
Kent's "long term rate of decline" to "Product Positioning and brand image not strong enough to
attract new smokers." 94258307-8313 at 8307 (U.S. Ex. 74,520).

15 Q. How is this plan significant?

A. It shows that Brown & Williamson, like R.J. Reynolds, regarded an inability to attract
"new" people as very detrimental to a brand. Notable here is that it ties Kent's "long term" rate of
decline to its inability to attract new smokers.

19

3. <u>Defendants Research Teenagers</u>

20 Q. Did the tobacco companies understand who these starters typically were?

- A. Yes, they knew that starters were teenagers due to the extensive tracking they had done on
- 22 youth smoking behavior.

23 Q. Is this reflected in Defendants' documents?

A. Yes. The tobacco companies undertook many studies of teenagers. While the companies
 publicly maintained they were interested only in "adult smokers," they collected extensive data on
 teenagers and their smoking behavior.

4 Q. Can you provide an example where Defendants collected data on teenagers?

5 Yes. A December, 1958 Research Summary prepared for R.J. Reynolds by William Esty A. 6 Co. entitled "The Youth Research Institute Study Regarding Cigarette Smoking Among 8,112 High 7 School and College Students in 82 Cities Throughout the United States, October-November, 1958" 8 showed the number of surveyed students as "High School Students: Freshman-Sophomore Classes-9 1,066; Junior Senior Classes-1,986" and "College Students: Freshman-Sophomore Classes-2,914; 10 Junior-Senior Classes-2,146." The report collected data on smoking incidence (e.g. finding that 11 58% of high school students smoked) and brand preferences of teenagers. 501113743-3749 at 12 3744, 3746-3749 (U.S. Ex. 22,362). In a similar Research Summary prepared in December 1959, 13 the breakdown was "High School Students: Freshman-Sophomore Classes-812; Junior Senior 14 Classes-1,889" and "College Students: Freshman-Sophomore Classes-2,424; Junior-Senior Classes-15 2,396." 501113724-3730 at 3725 (U.S. Ex. 20,672). Therefore, over two years, this survey studied 16 the smoking behavior of almost six thousand high school students.

17 Q. What do these reports show?

A. They show that R.J. Reynolds engaged a market research company to collect data on a large
number of high school students including freshmen. From this data, they knew 58% of high school
students smoked for example.

21 Q. Was this an isolated document for R.J. Reynolds?

A. No. R.J. Reynolds often studied the smoking behavior of young people including teenagers.

Q. Please provide further examples of the R.J. Reynolds documents you have just
 described and briefly explain each one's significance.

3 A. There are many possible studies to cite. For example:

First, an April, 1971 R.J. Reynolds meeting summary entitled "Summary of Decisions Made
in MRD-Esty Meeting on April 7, 1971 Concerning Spring NFO Tobacco Products Survey,"
pointed out that for "Respondents Aged 13 and Younger: Cards are to be punched for those who are
cigarette smokers, to provide a count, by year of the very young smokers reported." The summary
also noted that "[s]moking incidence and brand preference, by age, of the under-20 respondents to
the new questionnaire. Age breaks to be used are 14-15, 16-17, 18-20." 500347108-7111 at 7108
(U.S. Ex. 20,628).

What this shows is that data were broken out to show the particular behavior of those 13 years of age and younger. R.J. Reynolds also wanted to separately understand the behavior of two other "all teenage" groups, including those between 14 and 15 years old and those between 16 and 17.

Second, a 1972 R.J. Reynolds document entitled "Young Adult Male Market" stated "[i]t is
also interesting to note that 61% of males 14-20 years old prefer the 85 mm NFF category."

17 501496947-6983 at 6949 (U.S. Ex. 48,902).

Here is another example of R.J. Reynolds studying the preferences of teenagers. R.J.
Reynolds is looking at the likes/dislikes of those as young as 14 years of age. The report title is
"Young Adult Male Market" and here we see R.J. Reynolds considered 14-year olds as part of this
"young adult" group and studied their tastes.

Third, a September 26, 1972 R.J. Reynolds memorandum from Joseph H. Sherrill, Director
of Marketing Research at R.J. Reynolds, to William S. Smith of the Tobacco Institute Advertising

Committee, entitled "Share of Smokers: By Age – Top Ten Brand Items," included a chart that
 tracked the share of market by age group including 14-17 year olds. 502353747-3750 at 3749 (U.S.
 Ex. 49,122).

This shows R.J. Reynolds's concern with those as young as 14 years of age was not a "onetime thing" but a continuing phenomenon.

Fourth, in an October 30, 1975 product research report sent to T.L. Ogburn entitled "Share
of Smokers by Age Group" authored by J.M. Wallace, an R.J. Reynolds Marketing Research
Department employee, Wallace gives an "annual update of trends in share of smokers by age,"
based on National Family Opinion (NFO) data that includes "Total Younger Smokers (14-17)."

10 503542726-2729 at 2726 (U.S. Ex. 50,407).

This 1975 document is three years after the prior documents I cited showing a concern for
14-year olds and it shows that R.J. Reynolds is continuing to study their behavior.

Fifth, in an August 12, 1976 memorandum to T.L. Ogburn entitled "Share of Smokers by Age Group," Tim Key of R.J. Reynolds Marketing Research Department wrote that "Winston King's share among this 14-17 year age group is off two points. . . ." and "Salem King appears to have retained most of the share gain seen during 1975 among 14-17 year olds." 500234050-4051 at 4050 (U.S. Ex. 48,071).

This shows R.J. Reynolds tracking the performance of two of its brands among 14-17 year olds. R.J. Reynolds specifically is gathering data so it can see how well or poorly it is doing among these teenagers. R.J. Reynolds knew that performance with this group would significantly impact future performance for the company due to the brand loyalty phenomenon.

1	Sixth, in an October 31, 1977 memorandum to T.L. Ogburn entitled "Share of Smokers by
2	Age Group," Jeffrey Durgee, R.J. Reynolds Product Design employee, examined brand share
3	among "Total Younger Smokers (14-17)." 501380878-0889 at 0881-0889 (U.S. Ex. 48,844).
4	This shows continuation of a focus on the behavior of teenagers. During 1977, there was
5	also other tracking of Salem's share of the 14-17 year old group.
6	Seventh, R.J. Reynolds's "Salem 1977 Annual Marketing Plan" noted under "Situation
7	Analysis" that Salem had a "41% Menthol category share among 14-17 year olds." 501162045-
8	2134 at 2048 (U.S. Ex. 48,730).
9	Eighth, R.J. Reynolds's "Total Salem Brand Marketing Plan" from 1977 pointed out that
10	"[t]he brand's SOM [share of market] among 14-17 year old smokers is in excess of 10% and
11	growing rapidly." 501156901-6934 at 6904 (U.S. Ex. 48,727).
12	Here R.J. Reynolds is noting the success that the Salem brand is having with 14-17 year olds
13	in growing its market share.
14	Ninth, a February 1, 1980 memorandum to Uziel Frydman, written by Stephen R. Perry,
15	both R.J. Reynolds Marketing Research Department employees, entitled "Teenage Smokers (14-17)
16	and New Adult Smokers and Quitters" noted that "this report examines the demographics and
17	smoking behavior fo [sic] 14-17 year old smokers." 501293693-3702 at 3693 (U.S. Ex. 66,335).
18	This shows the continuation of R.J. Reynolds's tracking of teenagers into 1980. This is also
19	shown in another 1980 document.
20	Finally, a July 22, 1980 R.J. Reynolds memorandum from G.H. Long, R.J. Reynolds
21	Executive Vice President, to Edward A. Horrigan, Jr., R.J. Reynolds's CEO, entitled "MDD
22	[Marketing Development Department] Report on Teenage Smokers (14-17)," stated: "Philip Morris
23	had a total share of 59 among 14-17 year old smokers." 508453894-3894 at 3894 (U.S. Ex. 20,811).

Q. As a group, do these R.J. Reynolds documents have any significance to your conclusion that Defendants collected extensive data on teenagers' smoking behavior?

3 A. These ten R.J. Reynolds documents, covering a long period of time, unambiguously show

4 that R.J. Reynolds is studying the behavior of teenagers as young as 14 years of age.

5 Q. Did companies other than R.J. Reynolds collect data on teenagers?

6 A. Yes, for example Philip Morris did so.

7 Q. Could you provide an example?

8 A. Yes. A May 23, 1969 memorandum from Myron E. Johnston, Senior Economist for

9 Research and Development at Philip Morris, to Robert S. Seligman, Director of Commercial

10 Development, Tobacco Products at Philip Morris, was entitled "Marlboro Market Pentration [sic]

by Age and Sex." It included a chart that tracked share of the market, separated out by age group

12 for teenagers as young as 15. 1000306237-6239 at 6238 (U.S. Ex. 20,091).

13 Q. How is this memorandum important?

A. A senior economist at Philip Morris was collecting data on 15, 16, and 17 year olds and the
brands they smoked at a time when the company claimed no interest in these people.

16 Q. Was this the only instance of a document in which Philip Morris collected data on

- 17 teenagers?
- 18 A. No.

19 Q. Can you provide other examples of such documents and briefly explain the significance
20 of each one?

21 A. Yes. I offer these documents as illustrative examples:

22 First, Philip Morris's "Tobacco Marketing: Five Year Plan" dated June 1973 tracked 15-19

23 year olds: "[h]owever, the new-smoker age group (15-19) will increase only 1.9% over the total

period. . ." and quoted a smoking incidence rate of 18% for 12-17 year olds from another study.
 1005159031-9168 at 9034, 9044 (U.S. Ex. 26,207).

Here, Philip Morris was referencing how many adolescents and teenagers as young as 12
were smoking. It refers to those 15, 16, 17, 18 and 19 years old as the "new-smoker age group"
showing they clearly understood that the starting population was largely teenagers.
Second, a July 1974 research report written by the Roper organization for Philip Morris

7 entitled "The New Competition for Marlboro's Franchise" stated that the study was undertaken

8 "with the intention of probing the dynamics of the market among smokers below the age of 24.

9 (This was not the 'usual' sample of age 18-24; in this study, no lower age limit was set.)"

10 Respondents were sought out at: "drive-ins, bowling alleys, near military bases, at beaches, etc.,"

and the sample obtained included 693 people aged "18 & less." 2022245802-5823 at 5803, 5804,
5811 (U.S. Ex. 26,748).

13 This shows that data on teenagers was of such importance to Philip Morris that it went to 14 unusual methods to obtain the data. Philip Morris knew that a telephone sample of households 15 would not yield enough respondents of the age they wanted so they went to beaches and bowling 16 alleys. Almost 700 people age 18 and less were found and guizzed about their smoking behavior. 17 Third, in a May 21, 1975 memorandum to Robert B. Seligman, Director of Commercial 18 Development, Tobacco Products at Philip Morris, entitled "The Decline in the Rate of Growth of 19 Marlboro Red," Myron Johnston, Senior Economist for Research and Development at Philip 20 Morris, stated "my own data, which includes younger teenagers, shows even higher Marlboro 21 market penetration among 15-17 year olds." 1003285497-5502 at 5497 (U.S. Ex. 20,160).

1		This is a second memorandum from Johnston in which he cites data which the company
2	collect	ted (i.e. the "my own data" rather than data from a government agency for example) on the
3	behavi	for of teenagers as young as 15.
4		Fourth, a March 29, 1979 Philip Morris internal memorandum entitled "Marlboro" stated:
5	"Marl	boro dominates in the 17 and younger age category." 20483828174-8176 at 8174 (U.S. Ex.
6	21,517	7).
7		This is similar to R.J. Reynolds tracking the share that its brands held in young age groups.
8	Here,	Philip Morris is examining how Marlboro is performing in the 17 and younger group.
9		Fifth, March 31, 1981 Philip Morris research report written by Myron Johnston entitled
10	"Your	g Smokers: Prevalence, Trends, Implications, and Related Demographic Trends," found that
11	"between 1968 and 1974, the number of 12-18 year-olds who smoked ten or more cigarettes per day	
12	double	ed." 1000390803-0855 at 0808 (U.S. Ex. 22,334).
13		Here, Philip Morris is examining the behavior of those as young as 12. Collectively, these
14	docum	nents show unambiguously a long-term interest in teenagers and their smoking behavior.
15	Q.	Did companies other than Philip Morris also collect data on teenagers?
16	A.	Yes. For example, a November, 1964 marketing plan prepared for Lorillard by Grey
17	Advertising entitled "Old Gold Spin Filters 1965 Marketing Plan," found that "46% of all adults 16	
18	years a	and older smoke." 84443158-5001 at 3189 (U.S. Ex. 67,524).
19	Q.	What is significant about this Lorillard plan?
20	A.	It shows that Lorillard was also interested in teenagers as young as 16 and their smoking
21	behavi	lor.
22		
23		

1

4. Defendants Know That Smokers Are Very Brand Loyal

2 Q. Why did Defendants focus on these "new smokers" or "starters" or "entry level" 3 teenagers?

4 A. They regarded young people as vital to their long term success. The tobacco companies

5 understood them to be critical to their long term success because of the phenomenon of brand

6 loyalty. Defendants knew that once someone started with a brand they were likely to stick with it.

7 Q. How did cigarette manufacturers know this?

8 A. They were well aware of studies documenting the loyalty in the product category and its9 implications.

10 Q. What is your basis for this conclusion?

11 A. I have reviewed Defendants' internal documents which show that they collect data on12 loyalty.

13 Q. Can you provide an example of such a document?

A. Yes. In an April 13, 1984 memorandum entitled "Strategies and Segments" to R.J. Nordine
of the R.J. Reynolds Product Design Department, E.C. Fackelman noted that "[i]t is relatively easy
for a brand to retain 18-year-old smokers once it has attracted them. Conversely, it is very difficult
to attract a smoker that has been won over by a different brand." 502033156-3157 at 3156 (U.S.
Ex. 49,017).

19 Q. What does this document tell you about R.J. Reynolds's understanding of brand

20 loyalty?

A. It is pretty clear what the belief was at R.J. Reynolds. R.J. Reynolds had done many

22 investigations of youth behavior and here concluded that it was "relatively easy for a brand to

retain" (i.e. keep brand loyal) while it was "very difficult to attract . . . from a different brand" (i.e.

induce brand switching). Thus, if you could get a starter, that person was likely to be your customer
for years to come. For as much as the tobacco companies publicly said their marketing was to
induce brand switching, they recognized that switching did not happen much.

4 **Q**.

Can you provide another example?

A. Yes. Another R.J. Reynolds memorandum from February 2, 1984 entitled "A Perspective
on Appealing to Younger Adult Smokers," from R.J. Harden of the R.J. Reynolds Marketing
Development Department to A.M. Curry stated: "[a] cigarette brand's (and the associated
company's) long-term vitality is strongly influenced by its ability to attract young adult smokers."
502034940-4943 at 4940 (U.S. Ex. 20,695).

10 **Q.** Why do you point to this document?

A. This is similar to the last document. The reason that ability to attract new smokers is key to
long-term vitality is because of the phenomenon of brand loyalty. This shows the overall strategy
companies follow. Recognizing that long-term success came from attracting starters, they pursued
them.

15 Q. Can you provide another example?

A. Yes. A July 18, 1984 R.J. Reynolds presentation entitled "Marketing Workshop for Law
Department," pointed out that "[t]he cigarette market is quite loyal. Only a small portion of
smokers switch outside their brand families." 501893936-4129 at 3952 (U.S. Ex. 66,350).

19 **Q.**

How is this presentation relevant?

A. It shows the same general recognition of brand loyalty in the cigarette category. Only a
"small portion" switch. So, if you get a person to start with your brand you are likely to have them
smoking your brand for years to come.

23 Q. Can you provide another example?

A. Yes. An R.J. Reynolds "Strategic Plan" for 1990-1992 stated that "[l]oyalty, not switching,
 is the major factor driving any tobacco company's business." The plan also noted that the market
 generally shows "[h]igh brand loyalty (only 2-3% switch per year)." 507533003-3035 at 3010
 (U.S. Ex. 51,220).

5 **O**.

What is important about this plan?

A. This is important because, for all of the companies' statements about marketing being about
brand switching, here is an internal document saying that switching does not happen much and it
quantifies an estimate. Only 2-3% per year switch; over 97% stay loyal. Thus, the key was
attracting new smokers.

10 Q. Can you provide another example?

A. Yes. A June 21, 1990 R.J. Reynolds report entitled "U.S. Cigarette Market in the 1990s,"
stated that "[c]igarettes are the most brand loyal category in the U.S. Our customers are much more
likely to exclusively adopt 1 brand. Smokers also stay loyal to their brand over time." 5077981378230 at 8141 (U.S. Ex. 20,789).

15 Q. How is this report significant?

A. Here R.J. Reynolds is saying that cigarettes are characterized by more loyalty than a category such as toothpaste, soap or soda. Customers tend to "exclusively adopt one brand." It is not like a situation where a customer drinks Pepsi one day and Coke the next, or buys a Bic pen one day and a Papermate the next time. Smokers tend to devote all the purchasing to one brand rather than use a variety of brands at a given time. And they pick a brand when they start and stick with it over time. Getting a starter when they enter the market means a long series of purchases.

22 Q. Can you provide another example of a company examining the brand loyalty

23 phenomenon?

1	A.	Yes. A May 1, 1985 report entitled "Smoking Behavior and Attitudes" prepared by the
2	Roper	Organization for Philip Morris noted that "10.7% switched packings or began smoking in
3	past 12	2 months." 2042255883-5935 at 5912 (U.S. Ex. 66,713).
4	Q.	Why do you cite to this report?
5	A.	This is again reinforcing that Defendants know that brand loyalty is the main behavior
6	pheno	menon. According to the data discussed by Philip Morris, switching cannot occur for more
7	than 10.7% of people because that number is the percent who either switched or began smoking.	
8	Recall that earlier I cited an R.J. Reynolds estimate of 2-3% switching in a year.	
9	Q.	Can you provide another example?
10	A.	Yes. A March 20, 1984 Philip Morris report entitled "The Cigarette Consumer" found that
11	"Smokers [are] extremely brand loyal," and they exhibit "strong habitual behavior." 2500002189-	
12	2207 at 2199 (U.S. Ex. 21,460).	
13	Q.	How is this report important?
14	A.	It's another recognition of brand loyalty, characterizing smokers as "extremely" loyal. The
15	pheno	menon of brand loyalty was critical to how the tobacco companies marketed their products.
16 17		5. <u>Defendants Believe That Capturing the Teenage Market Is Important to</u> <u>Their Long Term Financial Success</u>
18 19	Q.	How did the brand loyalty phenomenon impact Defendants' focus on teenagers?
20	A.	The route to long-term success for a brand and a company was well understood by the
21	tobacc	co companies. If you got someone to start smoking your brand, they typically dedicated all
22	their purchases to you from then on. First, on a given day they did not seek variety by jumping	
23	around from one brand to the next. You did not have to share them with anybody. Second, they	
24	picked	a brand and stuck with it over time. Given the dynamics of the cigarette market, Defendants

1 didn't attract a good share of these starters, whom you could count on to be loyal to you, you were

2 in trouble long-term. This was the key dynamic of the business and a driver of companies'

3 planning.

4 Q. Is this reflected in R.J. Reynolds's documents?

5 A. Yes, it is shown in the market plan documents, which typically set out a brand's strategy for
6 the upcoming year.

Q. Can you provide an example of a R.J. Reynolds's marketing plan that shows its belief
about the importance of teenagers?

9 A. Yes. R.J. Reynolds's "1969 Camel Filter Marketing Plan" pointed out that "[i]mprovement

10 must be made among younger smokers if we are to be successful," and that the company "must . . .

11 improve performance among younger smokers who can assure the brand's longevity." 502324051-

12 4079 at 4054, 4063 (U.S. Ex. 49,120).

13 Q. What does this plan show?

A. R.J. Reynolds saw that the key to success – a "brand's longevity," meaning its long term
performance – was tied to how the brand was doing with teenagers. Bring young people to the
brand, you get to keep them for the long-run, and that is the key to success.

17 Q. Did other R.J. Reynolds's marketing plans and internal documents show its belief

18 **about the importance of teenagers?**

19 A. Yes.

20 Q. Could you provide examples and briefly explain the importance of each one?

21 A. Yes. For example, R.J. Reynolds's "Salem 1971 Annual Marketing Plan" indicated that

22 "[y]ounger adults must be recruited for trial and subsequent long-term loyalty." 501140435-0494 at

23 0453 (U.S. Ex. 48,724).

This plan shows the two factors which combine for success in the company's mind.
 "Recruit" the young for the brand and then rely on "long-term loyalty." This strategy was
 elaborated upon a few years later for the company as a whole.

4 On September 30, 1974, R.J. Reynolds held a "1975 Marketing Plans Presentation" at Hilton 5 Head. This presentation noted "the growing importance of the young people in the cigarette 6 market" and specifically defined the young adult market as the "14-24 age group." Note that just 7 above, I discussed R.J. Reynolds's tracking of 14 year olds during this time period. At the Hilton 8 Head meeting, Reynolds's first of four key "opportunity areas" was to "increase our young adult 9 franchise" as they "represent tomorrow's cigarette business." The presentation reported on 10 Reynolds's tracking of share within the 14-24 year old group: 38% for Philip Morris and 21% for 11 R.J. Reynolds. At the time, R.J. Reynolds held a weak competitive position with 14-24 year olds as 12 Winston held only a 14% share versus competitor Marlboro's 33% and its Salem brand in the 13 "freshness" or menthol segment trailed Kool among 14-24 year olds, where Salem held 9% share 14 versus Kool's 17%. Based on these analyses R.J. Reynolds concluded: "our strategy becomes clear. 15 ... direct advertising appeal to the younger smokers."

This strategy was to be achieved via new advertising campaigns and increased advertising spending "with more target efforts against young adults to more fully exploit this potential." The media plan included "increased advertising insertions in traditional young adult magazines like Sports Illustrated, Playboy and Ms." Other elements of the marketing program were developed to "reach young adults where they work, play, and where they purchase their cigarettes." 500746950-6976 at 6951, 6952, 6953, 6956, 6959 (U.S. Ex. 21,609).

Several months later, the importance of the 14-24 year old group was again emphasized
within R.J. Reynolds. James Hind wrote in a January 23, 1975 memorandum to a senior executive:

1 "[t]o ensure increases and longer-term growth for Camel Filter, the brand must increase its share 2 penetration among the 14-24 age group. ..." 505775557-5557 at 5557 (U.S. Ex. 50,861).

3

These documents show that R.J. Reynolds had a clear view of how to be successful. It had 4 to get those who were "tomorrow's business." The age group including teenagers as young as 14 5 was key to R.J. Reynolds and was directly targeted by the company with its marketing.

6 Q. Did R.J. Reynolds continue to focus on young people?

7 A. Yes.

8 Could you provide examples and briefly explain the importance of each one? 0.

9 A. Yes. First, a March 15, 1976 report prepared by the R.J. Reynolds Marketing Research 10 Department entitled "Planning Assumptions and Forecast for the Period 1977-1986" states: "[t]he 11 brands which these beginning smokers accept and use will become the dominant brands in future 12 years . . . the 14 to 18 year old group is an increasing segment of the smoking population, RJR-T 13 must soon establish a successful new brand in this market if our position in the Industry is to be 14 maintained over the long term." 501630269-0288 at 0283 (U.S. Ex. 60,642).

15 Again, the key strategy for cigarettes is described. R.J. Reynolds equates the brands of 16 today's "beginning smokers" with those which will be "dominant" in future years. Long-term 17 success meant first getting teenagers – here explicitly stated as the 14-18 year old group – and 18 second, keeping them brand loyal. It was well known that the second of these (i.e. keeping them 19 brand loyal) was pretty easy to accomplish.

20 Second, a 1984 Research Report entitled "Younger Adult Smokers: Strategies and 21 Opportunities" was written by Diane Burrows, R.J. Reynolds Marketing Development Department 22 researcher, and widely distributed throughout upper management at R.J. Reynolds. It did define "younger adult smokers" as being 18-24 years old in contrast to the 14-24 year old group named in 23

the 1975 Hilton Head presentation. It did, however, report data on age of beginning smoking
showing the median "starting age" of males to be 16.7 years old and noted that 69% of smokers
started by age 18. The report noted that the "renewal" of the market "stems almost entirely from
18-year-old smokers." It said that "younger adult smokers are the only source of <u>replacement</u>
smokers." 501928562-8550 at 8526, 8465 (U.S. Ex. 76,187) (emphasis added).

6 The only way to be a "replacement" for someone who stops smoking is to be a non-smoker 7 who starts smoking. The document uses phrases to avoid language about "starters" or "new 8 smokers" but it is clear that what is being talked about is getting new people to come into the 9 market and adopt your brand. Each year brings an influx of "18-year old smokers" to a brand and the report distinguishes these from "switchers." Burrows pointed out that: "In every sense, 10 11 companies with strong younger adult brands hold the high ground. ..." Burrows also stated that 12 "Once a brand becomes well-developed among younger adult smokers, aging and brand loyalty will 13 eventually transmit that strength to older age brackets." 501928562-8550 at 8466, 8472 (U.S. Ex. 14 76,187).

This report reconfirms the tobacco companies' general theory of success for a brand: attract starters, i.e. draw in the young people to replace those smokers who die or quit, attract them to your brand and "aging and brand loyalty" will take care of the rest. This is the route to success which all the tobacco companies well understood.

A third relevant R.J. Reynolds document is a February 2, 1984 R.J. Reynolds memorandum
entitled "A Perspective on Appealing to Younger Adult Smokers." In this memorandum, R.J.

21 Harden of the R.J. Reynolds Marketing Development Department wrote to A.M. Curry: "A

22 cigarette brand's (and the associated company's) long-term vitality is strongly influenced by its

23 ability to attract younger adult smokers" 502034940-4943 at 4940 (U.S. Ex. 20,695).

1	This memorandum is similar to those documents above linking long-term success to the
2	tobacco companies' ability to get young smokers. It is very hard to switch people away from
3	brands once they adopted them, so the key is to get entrants and attract them to your brand.
4	Fourth, a July 18, 1984 R.J. Reynolds presentation entitled "Marketing Workshop for Law
5	Department" stated that "[b]ecause smoker loyalty is so high, younger adults are more important in
6	cigarettes than in other businesses." The report also pointed out that "[t]he most successful brands
7	of the last half century have derived their strength from high younger adult smoker development
8	Younger adult smoker gains have been a long term indicator of the brand's total market share
9	gains." 501893936-4129 at 3953, 3955 (U.S. Ex. 66,350).
10	Fifth, in an April 13, 1984 R.J. Reynolds memorandum entitled "Strategies and Segments"
11	to R.J. Nordine of the R.J. Reynolds Product Design Department, E.C. Fackelman suggested the
12	following principle: "Attract a smoker at the earliest opportunity and let brand loyalty turn that
13	smoker into a valuable asset." 502033156-3157 at 3157 (U.S. Ex. 49,017).
14	This is perhaps the most succinct statement of how to be successful. Get someone "at the
15	earliest" and then let the brand loyalty phenomenon work in your favor.
16	Sixth, in 1986, R.J. Reynolds's "Camel Advertising Development 'White Paper'" stated that
17	"[t]he future success of any cigarette brand is driven by its ability to attract younger adult smokers
18	The aging of younger adult smokers combined with their brand loyalty guarantees the growth
19	of a brand for decades." 506768775-8784 at 8777 (U.S. Ex. 20,764).
20	Finally, R.J. Reynolds's "Camel Y&R Orientation" from 1988 stated: "Each year 1.0MM
21	new adult smokers enter the cigarette market YAS are the only source of replacement smokers
22	- Less than one-third of smokers start after age 18 The value of FUBYAS compounds over

time due to extreme brand loyalty and rate per day increases." 507241613-1838 at 1617 (U.S. Ex.
 20,774).

This is significant because it shows that R.J. Reynolds knew the majority of starters were teenagers. It coined the term FUBYAS – "First Usual Brand Young Adult Smokers" – as a substitute for saying new smoker. But the key to success R.J. Reynolds is setting out is clear. Get the young entrants, have brand loyalty work in your favor, and have them smoke more as they grow old, that is the way to build a successful brand.

8 Q. What conclusions do you draw from the R.J. Reynolds documents above?

A. They show that R.J. Reynolds recognized that attracting teenagers to its brands – before they
were smoking a competitive brand – was key. R.J. Reynolds also recognized that the majority of
people who would eventually be smokers were already "taken" by one brand or another by the time
they reached age 18. As just mentioned, less than one-third of smokers start after 18, so to tap the
market a tobacco company had to follow a principle R.J. Reynolds suggested in 1984: "attract a
smoker at the earliest opportunity. ..." 502033136-3157 (U.S. Ex. 49,017).

15 Q. Did other tobacco companies hold similar views about the importance of the teenager?

A. Yes. Philip Morris recognized that success with teenagers today positioned the brand well
for the future. In a March 31, 1981 research report entitled "Young Smokers: Prevalence, Trends,
Implications, and Related Demographic Trends," Myron Johnston stated "[t]oday's teenager is
tomorrow's potential regular customer, and the overwhelming majority of smokers first begin to
smoke while still in their teens." He also noted the origin of the "success of Marlboro Red . . . [it]
became the brand of choice among teenagers who then stuck with it as they grew older. . ."
1000390803-0855 at 0808 (U.S. Ex. 22,334).

23 Q. What is the importance of this document?

A. It shows that Philip Morris recognized that the "overwhelming majority" of smokers began
 while "in their teens." Thus a focus on starters meant a focus on a group with an "overwhelming
 majority" of teenagers.

4

Defendants Target Teenagers

5 Q. Did the tobacco companies undertake efforts directed at teenagers?

6 A. Yes they did. Internal documents show Defendants specifically targeted teenagers.

7 Q. Can you provide an example of such a document?

- 8 A. Yes. In a September 15, 1964 memorandum entitled "Lorillard Sales Position" to Morgan J.
- 9 Cramer, Lorillard President and Chief Executive Officer, Manuel Yellen, Vice President at

10 Lorillard, wrote that Newport is marketed to a "certain type' of person . . . [it] obtained a youthful

11 group as well as immature group of smokers." 01124257-4265 at 4262 (U.S. Ex. 34,485).

12 Q. What does this memorandum show?

6.

A. It does not mention an age level explicitly but noted Newport was marketed to and was
successful with a group described by the adjectives "youthful" and "immature."

15 Q. Can you provide another example?

16 A. Yes. An August 24, 1971 Report prepared by the William Esty Co. for R.J. Reynolds

17 entitled "Winston 1972 Media Objectives and Spending Strategy" stated that "the major markets [to

18 be pursued via media spending] must also contain greater numbers of younger smokers (14-20)."

- 19 500729229-9238 at 9235 (U.S. Ex. 48,355).
- 20 Q. How is this document important?

21 A. Here there is a reference to a specific age group -14 to 20 year olds. It shows that R.J.

Reynolds was directing its advertising dollars to teenagers, including those as young as 14 yearsold.

1 Q. Can you provide other examples?

A. Yes. An R.J. Reynolds document from 1972 entitled "Young Adult Male Market" included
a section entitled "Camel Filter and the Young Adult Male," where it noted that "Camel Filter's
marketing efforts are currently targeted to this group" and that Camel filter has "a favorable position
from which to take an offensive posture against the young adult male market." 501496947-6983 at
6951, 6952 (U.S. Ex. 48,902).

Similarly, R.J. Reynolds's "Camel Filter 1973 Annual Marketing Plans" stated that
"[r]ecognizing the growing importance of the young adult market, virtually all aspects of our
marketing program are geared toward this segment." Under the heading "Strategies," the plan
listed: "1. Target all marketing efforts against young adult males." 500781016-1089 at 1026, 1044
(U.S. Ex. 48,386).

Another R.J. Reynolds document from December 4, 1973, a memorandum entitled
"Cigarette Concept to Assure RJR a Larger Segment of the Youth Market" from Frank G. Colby,
Associate Director of Scientific Information at R.J. Reynolds, to R.A. Blevins, Director of
Marketing Planning at R.J. Reynolds, suggested developing "a new RJR youth-appeal brand."
501166152-6153 at 6152 (U.S. Ex. 23,051).
A November 26, 1974 R.J. Reynolds memorandum entitled "R.J. Reynolds Tobacco

Company Domestic Operating Goals" stated that the R.J. Reynolds's Growth Objective for 1975
would be achieved by: "Increase our Young Adult Franchise: 14-24 age group . . . We will direct
advertising appeal to this young adult group." 500796928-6934 at 6928 (U.S. Ex. 22,363).
While some of the just cited R.J. Reynolds documents use terms like the "young market"
without stating the specific age group, this one does define "young adult" as including those as
young as 14. These goals were formalized after the Hilton Head Conference discussed above where

1 a youth focus was described and the "young adult" market was defined as 14-24 year olds. For 2 example, the Hilton Head presentation stated for Winston: "New 'Candid' Advertising Campaign ... 3 . especially design [sic] to appeal to young adults"; for Salem: "Significant improvements have been 4 made in the advertising, designed for more young adult appeal"; for Camel Filter: "Prime Prospects: 5 Young Adult Males ... A new marketing program was put into test market, targeted at young 6 adults"; and for Vantage: "Ad spending has increased in 1975 with more targeted efforts against 7 young adults." The presentation also stated about special events: "each of our major special events 8 is directed against young adults" and "[w]e will continue our special sampling programs on 9 beaches, resort areas and sports areas – where there are large congregations of young adults." 10 500746950-6976 at 6953, 6955, 6957, 6960 (U.S. Ex. 21,609). 11 What do these documents show? Q.

A. They show R.J. Reynolds's focus on the "young" and at least a couple documents are
specific in setting the age of the "young adult" market as 14-24.

14 **Q.**

How about other Defendants?

A. A 1976 Brown & Williamson document entitled "Viceroy Agency Orientation Outline"
identified the "target audience" as: "1. Full taste cigarette smokers; 2. Males 16-35 primarily."
680116947-6968 at 6959 (U.S. Ex. 21,877).

- 18 Q. What does this document show?
- 19 A. Brown & Williamson is targeting teenagers as young as 16.

20 Q. Can you provide another example?

- 21 A. Yes. A June 16, 1977 marketing plan prepared by the Ted Bates Agency for Brown &
- 22 Williamson entitled "Kool 1978 Marketing Plan" listed "Target Audience by Demographics: Kool

Kings and Box – Young adult males, 16-25, young blacks (both sexes), 16-25, and some females
 16-25." 674150758-0776 at 0771 (U.S. Ex. 53,900).

3 Q. What does this plan show?

4 A. As with Viceroy in 1976, Brown & Williamson was targeting teenagers as young as 16.

5 Q. Can you provide another example for another Defendant?

A. Yes. An August 30, 1978 Lorillard memorandum from Ted Achey, Lorillard's Director of
Sales in the Midwest, to company President Curtis H. Judge entitled "Product Information" stated:
"The success of Newport has been fantastic during the past few years. . . . the base of our business
is the high school student." 03537131-7132 at 7131 (U.S. Ex. 22,499).

10 Q. What is your interpretation of this document?

A. As R.J. Reynolds counsel pointed out in his opening statement in this litigation, Mr. Achey
was not a senior executive of the company. But he was a regional director of sales for R.J.
Reynolds, and thus a person very close to what was happening at the point-of sale. From the

14 vantage point of observing what was happening out-in-field on a regular basis, he wrote to senior

15 management noting the foundational importance of the high school student.

16 Q. Can you provide another example?

A. Yes. A Philip Morris "Product Testing Short Course" from January 23-24, 1984 noted that "[t]hose brands [Marlboro, etc.] experienced a second share-growth period. . . . those second-growth periods are probably due mostly to new smokers," and that "Marlboro floundered for eight years and then hit a responsive chord among post-war baby-boom teenages [sic] with the theme from the Magnificent Seven and an image uncalculatedly right for the wave of teenages [sic] coming of smoking age." 2028817401-7575 at 7500, 7504 (U.S. Ex. 76,180).

23 Q. How do you read this document?

A. Philip Morris was attributing Marlboro's success to how the Marlboro advertising campaign
 did with teenagers.

3 Q. What do you conclude from these documents about the importance of starters to 4 Defendants?

A. The documents establish quite clearly that two phenomena were critical. First, as a document noted, the "overwhelming majority" of starters were teenagers. Second, these starters were very brand loyal. Putting these two things together, companies saw their long term success was tied to their ability to attract starters who were teenagers. As I showed, contrary to their public statements, they did target starters. They knew who these starters were. Quite clearly, an intent and impact of their marketing was to contribute to bringing starters into the marketplace. In addition to impacting brand choice, the tobacco companies' marketing had this impact as well.

12

13

E. <u>Defendants Market to Deter Smokers from Quitting</u>

1. Defendants Collect Data on Smokers' Desires to Quit

14 Q. You testified that one of the purposes that Defendants used marketing for was to deter

15 people from quitting smoking. Can you explain this further?

16 A. Yes. The tobacco companies used marketing to keep smokers smoking. They sought to 17 deter people from quitting and to decrease the number of people who quit. They understood that 18 many people wanted to quit and they sought to limit this phenomenon.

19 Q. Did Defendants admit that this was one purpose of their marketing efforts?

A. No. They denied this was ever a purpose of their marketing. Again, they maintained that the one and only purpose of their marketing was to influence the brand choice of smokers. They continually denied that their marketing was designed to or did have any impact on the number of people who smoked at a given time.

1 Q. What is your basis for your conclusion?

A. Contrary to their public statements, Defendants used marketing to decrease the number of people who quit smoking. My review of tobacco company documents shows that they were well aware that most people wanted to quit. The tobacco companies tracked how much business was lost to quitting and they devised programs to deter smokers from quitting. They were aware of how prevalent smokers' desire to quit was. The tobacco companies regularly collected data on this while claiming quitting was a phenomenon they had no interest in impacting.

8 Q. Can you provide an example of such a document?

9 A. Yes. A November 1964 Lorillard plan entitled "Old Gold Spin Filters 1965 Marketing
10 Plan" noted that "[o]nly about one-half of smokers say they really enjoy smoking." 84443158-3221
11 at 3190 (U.S. Ex. 67,524).

12 Q. What does this plan show?

A. It shows that cigarette companies faced an unusual challenge. About one-half of the users of
their product did not really enjoy using it. It's obvious that if the situation developed such that you
don't enjoy something and you have to pay to do it, you will consider giving it up. The cigarette
companies did not want this to happen.

17 Q. Can you provide another example showing that Defendants researched smokers'

18 **desires to quit?**

19 A. Yes. A May 1978 study performed by the Roper Organization for Philip Morris entitled "A

20 Study of Public Attitudes Toward Cigarette Smoking and the Tobacco Industry in 1978" found,

21 when smokers were asked: "How much do you want to quit?" that "[s]ixty-six percent of smokers

22 would like to quit." 501565967-6019 at 6009 (U.S. Ex. 21,866).

23 Q. Why is this study important?

A. This shows that Philip Morris knew the majority of smokers would like to quit. It would have been a great threat to the companies' financial performance if anything near this number of people quit smoking. The companies also believed that the more people who smoked, the greater was the likelihood someone would start. So that was an important reason as well for wanting to deter people from quitting.

6 **O.** Can you

Can you provide another example and briefly explain its importance?

A. Yes. An April 23, 1979 BATCo Research Report found that "most smokers wish to quit
smoking." 105562110-2189 at 2114 (U.S. Ex. 21,516).

9 This BATCo report has essentially the same kind of research data collected by Philip Morris
10 showing the vast magnitude of potential business loss due to quitting.

11 Q. Can you provide another example and briefly explain its significance?

12 A. Yes. An April 1983 Report to BATUS Board of Directors on Smoking and Health indicated

that "[t]hirty-three percent of smokers would 'very much like to quit." 512106944-6964 at 6959

14 (U.S. Ex. 51,618).

15 This gives an indication of the strength of the desire to quit. The tobacco companies knew16 that one third of smokers had a very strong desire to quit.

17 Q. How are these documents important?

A. Defendants maintain that they never cared if someone stopped smoking or not. But these
data show that many people who smoked eventually came to a point when they wanted to quit and
Defendants were well aware of this fact. Marketing was the process via which the companies could
address smokers' reservations and concerns, thereby keeping more people in the market.

22 Q. Can you provide another example and briefly explain its significance?

1	A. A September 28, 1987 inter-office memorandum written by Carolyn Levy, then Assistant		
2	Director of Consumer Research, and sent to David Dangoor, Executive Vice President at Philip		
3	Morris, outlined "smoker dynamics" and "the most important consumer-related questions which		
4	should be addressed," among them: (1) "What are the factors which influence brand choice of		
5	smokers reentering the market? Can we capitalize on these?"; (2) "Which new product options will		
6	appeal to former smokers?"; and "Can we determine the relative importance of various factors		
7	which influence quitting? Are there segments which can be characterized?" Carolyn Levy, long-		
8	time Philip Morris executive testified that the "umbrella reason" Philip Morris studied the factors		
9	that influence quitting smoking, and conducted a study on quitting smoking, was to learn the		
10	reasons why people quit that can be addressed with a new product feature. She further		
11	acknowledged that "people quit because of health concerns." 2080009516-9522 at 9517, 9520		
12	(U.S. Ex. 45,291); Deposition of Carolyn Levy, United States v. Philip Morris, et al., April 26,		
13	2002, 518:25-519:13.		
14	This document shows that Philip Morris did regard understanding the drivers of quitting as		
15	one of the "most important" questions to be addressed in research. This was at the same time as the		
16	company claimed to have no interest in influencing the rate of quitting.		
17	2. <u>Defendants Track Quitters and Quit Attempts</u>		
18	Q. You testified that Defendants tracked quitters and potential quitters. Can you explain		
19	further?		
20	A. Yes. Above, I talked about the data companies had on how much people enjoyed smoking		
21	(or did not) and how much individuals would like to quit. Companies also did research to assess		
22	how many people acted on their desires to quit and how successful they were with those attempts.		
23	Q. Can you provide examples of such documents?		

A. Yes. First, a February 7, 1984 Philip Morris memorandum to Leo Meyer from Myron
 Johnston included a chart which showed that 60.4% of white males had "made a serious attempt to
 quit." 2001255595-5615 at 5597 (U.S. Ex. 36,470).

4 Second, a 1988 memorandum from Carolyn Levy to John Zoler, then Director of Market 5 Research, further explains the research conducted by Philip Morris that was discussed in the earlier 6 memorandum of September 28, 1987. Under "Smoker Dynamics," the document states "Conducted 7 a major study on quitting, showing demographics of quitters, quitting by brand, reasons for quitting, 8 methods used to quit, substitutes used for cigarettes." Carolyn Levy testified at her deposition in 9 this case that the Philip Morris study researched as many as 300,000 to 500,000 people and revealed 10 that "the number one reason for people quitting smoking were health concerns." 2080009523-9529 11 (U.S. Ex. 45,292); Deposition of Carolyn Levy, United States v. Philip Morris, et al., April 26, 12 2002, 519:14-526:13.

Third, in a July 20, 1988 memorandum entitled "Quitting," Andrew Schwartz, a Philip
Morris Manager, wrote: "About one quarter of adults who smoked in the past year report having
tried to quit (27%)... among those ... about one-third report having successfully quit."

16 2043898156-8166 at 8156 (U.S. Ex. 69,923).

Fourth, a June 21, 1990 R.J. Reynolds report entitled "U.S. Cigarette Market in the 1990s" stated "[t]he number of smokers attempting to quit also increased in the 1980s" and included a chart detailing the percentage of "smokers who tried to quit in past year" which showed that 13% tried to quit in 1978 and 32% tried to quit in 1986. 507798137-8230 at 8144 (U.S. Ex. 20,789).

Fifth, a March 1993 Philip Morris document entitled "Quitting Dynamics" showed statistics
from "Smoker Tracking" that indicated that the percentage of Low Tar smokers not making a quit

1 attempt was greater than the percentage of Full Flavor smokers not making a quit attempt.

2 2062362453-2474 at 2473 (U.S. Ex. 39,555).

3 Q. Why did such a large percentage of people wish to quit?

A. Basically it is because the value or benefit they now perceived in continuing to smoke was
less than the costs they perceived. The majority of smokers started smoking before the age of 18
and perhaps the motivation to start then (e.g. to be one of the crowd, look grown-up or feel like the
independent Marlboro Man) no longer operated. For some, health concerns had become an issue.

8 Q. How did Defendants react, if at all, to potential quitting?

9 A. The tobacco companies perceived a significant threat from the potential quitting

10 phenomenon. Consider the collection of facts that I just have related. They knew that only about

11 half of those who were spending a significant portion of their disposable income on the smoking

12 habit stated that they really enjoyed smoking any longer. Most people who smoked wanted to quit

13 and the majority tried to quit at some point.

14 Q. Did the companies understand why people wished to quit?

A. Yes. They understood that the main reason was due to health concerns. Sometimes, these
health concerns were raised to the smoker by family and friends. Thus, the smoker was made to
feel guilty about continuing to smoke.

- 18 Q. Did Defendants' marketing address these concerns?
- 19 A. Yes, and I believe Defendants' marketing was successful in this.
- 20 21

22

3. <u>Defendants' "Continuing Controversy" Campaign Was Intended to Be An</u> <u>Effective Marketing Tool in Deterring Smokers From Quitting</u>

Q. What were the major marketing approaches used by the companies to deter quitting?
A. Their marketing in general attempted to enhance the perceived value of smoking in the mind

25 of the consumer. But, two very specific activities directed at deterring quitting were: (1) the

fostering of a "continuing controversy" denying that any negative health impacts had been proven
 and (2) the introduction of low tar and nicotine brands as "health reassurance brands."

3 Q. Let's focus first on the "continuing controversy." What was this?

4 А This was the strategy adopted by the cigarette companies to deal with the health issues 5 related to smoking. The strategy was not to deny that smoking possibly carried health risks. 6 Instead, the tobacco companies went the route of saying that such risks have "not been proven" and 7 that the whole issue of whether or not smoking caused disease required more scientific 8 investigation. The impact of this was to place doubt about negative health impacts in the smoker's 9 mind and the minds of friends and family. If nothing had actually been proven about the health 10 risks of smoking, perhaps it was okay to continue smoking and not to feel guilty about it. The 11 smoker, facing a difficult withdrawal from an addiction, could find reason not to quit in the 12 "nothing has been proven" rationale.

13 Q. When would you say the "continuing controversy" began?

A. It began at least 50 years ago. The 1954 newspaper advertisement "A Frank Statement to Cigarette Smokers" placed by the industry stated that studies linking smoking to lung cancer "are not regarded as conclusive in the field of cancer research" and "We believe the products we make are not injurious to health." 11309817-9817 at 9817 (U.S. Ex. 20,277). The advertisement announced the formation of a trade group, the Tobacco Industry Research Council, to guide research efforts into "all phases of tobacco use and health."

20 **Q**

Q. Was this advertisement widely distributed?

A. This advertisement was published in 448 newspapers and signed by the Presidents of
American Tobacco, Benson and Hedges, Brown & Williamson, P. Lorillard, Philip Morris, R.J.
Reynolds, and United States Tobacco, among others.

1 Q. Why, from your perspective as a marketing expert, did Defendants create and place 2 this newspaper advertisement?

2 this newspaper advertisement?

3 A. As Defendants stated at the <u>Minnesota</u> tobacco litigation in 1997 and 1998, the companies

4 expected consumers to rely upon these statements. These statements sought to comfort smokers by

5 reassuring them of the companies' public health concerns and their commitment to providing a non-

6 health-threatening product. It provided a mechanism for those smokers who wanted a rationale for

7 continuing to downplay the negative health implications of smoking and counter any guilt feelings.

8 Q. What <u>Minnesota</u> testimony are you referring to in particular?

9 A. I am referring to the deposition and trial testimony of Joseph F. Cullman III; Alexander W.

10 Spears III; Walker P. Merryman; and Eric Gesell.

11 Q. Could you quote the testimony of Mr. Cullman?

12 A. Joseph Cullman III, who was Vice President of Benson & Hedges in 1954 and ultimately

13 became President and Chief Executive Officer of Philip Morris, testified at his deposition in

14 <u>Minnesota</u>:

15	
16 Q.	The cigarette companies intended consumers to rely on the
17	information asserted in this Frank Statement; correct?
18 A.	We would hope people would have read it
19 ****	*
20 Q.	And you hoped people would believe them; right?
21 A.	Yes.
22 Q.	And you hoped people would rely on them; right? Conduct
23	their affairs with the belief that what is asserted herein is true
24	and accurate?
25 A.	I believe it was true and accurate.
26 Q.	And you wanted the people who read this to believe that it was
27	true and accurate; correct?
28 A.	I would expect that was the reason, yes.
29 Q.	Okay. And you wanted them, in conducting their affairs, to
30	rely on the facts asserted herein as being true and accurate;
31	right?
32 A.	They were true and accurate.

1 2 3 4 5 6 7	Depo	Q. A. Q. A. sition of Joseph	 And you wanted people to believe and rely on that; right? I see no reason why they shouldn't We hoped they would And that's what you wanted then; right? Yes. F. Cullman III, <u>State of Minnesota v. Philip Morris Inc.</u>, C1-94-8565, June 11,
8	1997,	, 88:12-89:20 (ol	ojections omitted).
9	Q.	Could you qu	ote the testimony of Dr. Spears?
10	A.	Alexander Spe	ears, Lorillard's CEO, testified at his deposition in Minnesota:
11 12 13		Q. A. ****	Do you believe that smoking has been proved to cause lung cancer? No, I do not.
14 15 16		Q.	And to the extent that the Tobacco Institute has made that statement publicly in the past, do you believe that smokers have the right to rely upon that statement?
17 18 19		А.	I believe they should have they should rely on information that's provided along with other information that they have.
20	Depo	sition of Alexan	der W. Spears III, State of Minnesota v. Philip Morris Inc., C1-94-8565,
21	Septe	mber 25, 1997, :	558:25-559:2; 559:9-15.
22	Q.	Could you qu	ote the testimony of Mr. Merryman?
23	A.	Walker Merry	man, spokesperson for the Tobacco Institute, testified at his deposition in
24	<u>Minn</u>	<u>esota</u> :	
25 26 27 28 29 30 31 32 33 34 35		Q. A. Q. A. Q.	And it is true, isn't it, that the Tobacco Institute has consistently in its public statements on smoking and health taken the position that no scientific proof had been found to convince – to convict smoking as a hazard to health? We have said that from time to time. And in fact you intended people who received this publication and read it to believe what was being said; correct? Correct. And sir, the sentence – the paragraph goes on to say, quote, "The statistical, clinical and experimental findings have not established smoking as a cause of any disease," close quote.
36		А.	That – that is correct.

1 2 3 4		
5 6		Inc., C1-94-8565, July 15,
7	1997, 110:13-111:13 (objections omitted).	
8	Q. Could you quote the testimony of Mr. Gesell?	
9	A. Eric Gesell of American Tobacco testified at his deposition in <u>Mi</u>	nnesota that:
10 11	on behalf of the American Tobacco Company; cor	• • •
12 13		
13		
15		sales;
16		
17		
18		
19	Deposition of Eric Gesell, State of Minnesota v. Philip Morris Inc., C1-9	4-8565, September 18,
20	1997, 22:8-22:20 (objections omitted).	
21	Q. Did Defendants continue to publicly create a "continuing cont	troversy" beyond the
22	1954 Frank Statement?	
23	A. Yes. A September 27, 1960 TIRC press release entitled "New Ex	vidence Shows
24	Complexities of Lung Cancer, Scientist Says" quoted Clarence Cook Litt	le, Scientific Director of
25	TIRC as saying: "Charges that smoking causes lung cancer 'have not bee	n proved in the scientific
26	laboratory No one really knows what part, if any, smoking plays in c	ausing lung cancer. But
27	new evidence tends to throw doubt on, rather than support, the charges ag	gainst smoking as a major
28	causative factor in this disease." 500518873-8875 at 8873 (U.S. Ex. 20,	635).
29	Q. What is important about this statement?	

A. Clarence Cook Little was a noted cancer researcher. He was offering reassurance to
 smokers that things "have not been proven" and that "doubt" is the current state of affairs. Thus, a
 smoker looking for a rationale to continuing smoking rather than go through a painful withdrawal
 from an addictive product found one in the tobacco companies' false statements.

- 5 Q. Can you provide further examples of instances where Defendants created a
- 6 "continuing controversy"?

A. Yes. In a November 18, 1962 radio broadcast interview with George V. Allen, President of
the Tobacco Institute, entitled "The Smoking Question Part II," Allen was asked "Does the Institute,
or does anybody in the industry feel that a case has been established that smoking is connected with
lung cancer?" Allen's answer was: "No. The industry – and you say anybody in the industry- as far
as I have heard anybody express himself, it is that the matter needs thorough and energetic scientific
investigation." 500062010-2018 at 2011 (U. S. Ex. 20,619).

13 Q. What were the Defendants communicating to the public?

A. The tobacco companies were again saying that nothing had been decided about possible
negative health consequences; we need to do more research. In the meantime, one should not
assume a connection between lung cancer and smoking.

17 Q. Can you provide another example?

A. Yes. An April 23, 1968 distributed report entitled "The Cigarette Controversy: An
Examination of the Facts by the Tobacco Institute" asked: "Do cigarettes cause disease?" and
answered: "This is the central question in the continuing cigarette controversy that concerns
millions of Americans. The debate has not been closed; it has really only begun." The report noted
"there is still no proof that cigarette smoking is a cause of lung cancer – or any other disease." The
conclusion of the report again asked the question "Do cigarettes cause disease?" and answered "In

spite of all the debate – in spite of all the research – that questions [sic] is still unanswered. The
 industry will continue to seek the truth in the continuing cigarette controversy." 502644592-4616 at
 4594, 4596, 4615 (U.S. Ex. 20,703).

4

Q. What was the purpose of this Tobacco Institute report?

5 A. Consider the difference to a smoker between two scenarios. In scenario #1, the companies 6 collectively and in unison state: "we believe smoking is harmful to your health." Scenario #2 is 7 what the tobacco companies did in the "continuing controversy." They stated: the health of our 8 consumers is our paramount interest. Because of that, we are rigorously investigating the situation, 9 and so far there were no proven negative health consequences. We will continue our quest for the 10 truth in an energetic way. Scenario #2 has a significantly different impact on smokers' attitudes and 11 thoughts about quitting from the truth scenario of scenario #1. Deception is at the root of the 12 "continuing controversy," and it was effective in giving smokers a reason not to endure the painful 13 process of discontinuing use of an addictive product.

14

Q. Can you provide another example?

A. Yes. An October 18, 1968 Hill and Knowlton, Inc. memorandum to the Tobacco Institute
described the desired content for the Tobacco Institute's writing and production of tobacco and
health research. In a section on "Criteria for Selection" of material to be published, the
memorandum listed: "The most important type of story is that which casts doubt on the cause and
effect theory of disease and smoking." TI3890-3893 at 3891 (U.S. Ex. 21,614).

20 **Q.**

How is this memorandum significant?

A. The tobacco companies and the Tobacco Institute had promised consumers they would
conduct research to find the answer to key health questions. But this document shows they really
were not trying to provide truthful information. Rather, they were trying to find a way to distort the

facts of the situation to continually bring the health impact of smoking into question and sow seeds
 of doubt in the smoker's mind about negative health impacts.

3 Q. Can you provide another example?

4 A. Yes. The headline of a December 1, 1970 advertisement by the Tobacco Institute read:

5 "After millions of dollars and over 20 years of research: The question about smoking and health is

6 still a question." TIMN0081352-81352 (U.S. Ex. 21,305).

7 Q. How, if at all, is this statement part of Defendants' marketing campaign?

A. This paid advertisement of the collective voice of the industry continues the "doubt"
campaign into its 16th year since the Frank Statement. It says the tobacco companies have looked at
the question a great deal – through 20 years of research – and still have found nothing definitive.
The question is unanswered.

12 Q. Can you provide another example?

A. Yes. In a January 3, 1971 interview on a CBS Television and Radio Broadcast of "Face the
Nation," Joseph F. Cullman, III, Chairman of the Board for Philip Morris, Inc., stated "We do not
believe that cigarettes are hazardous; we don't accept that." 1002605545-5564 at 5560 (U.S. Ex.
35,622).

17 Q. How, if at all, is this statement part of a marketing campaign?

A. This is part of the tobacco companies' overall strategy of reassuring smokers. This
appearance by a top Philip Morris executive on a television show is an element of the public
relations campaign. It sets out the position that much research has been conducted so the question
of whether or not cigarettes are hazardous has been closely examined. Based on that extensive
examination, a person who really should know (as an executive at the maker of the product) states

he does not believe cigarettes are "hazardous." This statement assures the smoker that the key
 question has been rigorously analyzed and that investigation surfaced no need for concern.

3 Q. Can you provide another example?

A. Yes. In a May 1, 1972 memorandum to Horace Kornegay, Tobacco Institute Chairman,
Fred Panzer, Vice President of the Tobacco Institute, described the "cigarette controversy" strategy
as "brilliantly conceived and executed" by "creating doubt about the health charge without actually
denving it." 87657703-7706 at 7703 (U.S. Ex. 79,218).

8 Q. How, if at all, is this statement indicative of the impact of Defendants' "continuing
9 controversy" marketing campaign?

A. It shows that looking back on 18 years of experience the Tobacco Institute regarded the
"continuing controversy" begun in 1954 as brilliant in both its concept and execution. The industry
knew that flat out denial of any health issues was not credible. The strategy of creating doubt was
brilliant because it offered the reassurance necessary to someone looking for a justification for not
quitting. The Tobacco Institute's judgment that the campaign had been brilliantly executed as well
shows it was having the desired effect.

16 Q. Can you provide another example?

A. Yes. In a July 18, 1973 television interview on "60 Minutes," James C. Bowling, Vice
President and Director of Sales at Philip Morris, Inc., stated: "As moral people we want to know
whether or not the charges against cigarettes are true. We spend more money on cigarette and
health research than anybody in an attempt to find the answers to that, because we want to find the
answers." He also stated, "it doesn't seem to me to serve a scientific cause to act as if the case is
proven when it is still very much a controversy." 503665744-5757 at 5745, 5746 (U.S. Ex. 66,413).

23 Q. How, if at all, is this statement part of Defendants' marketing campaign?

1 A. This is an example of how the industry seized the mantle of authority setting itself up as the 2 expert who should be relied upon for the vital information about whether one's health and life are at 3 risk or not. This message gives the smoker two important and related reasons to rely on the 4 cigarette manufacturers. First, according to Bowling, the foundation is one of basic morality. He 5 reassures smokers that the manufacturers are "moral people" dedicated to finding the truth. So, 6 there is no need to question the intent or integrity of their investigation. Second, the manufacturers 7 should be considered the source of truth and wisdom on the issue because, combined with their 8 highest integrity, is the fact that they simply have examined the question in more depth and with 9 more rigor than anyone, by saying "we spend more money" on research than anyone else. The end 10 result is that manufacturers are the most credible source of information on this issue – due to their 11 morality and thoroughness of their investigations. This most credible source then tells smokers that the smoking and health issue is still "very much a controversy." 12

13

Q. Can you provide another example?

A. Yes. In an October 20, 1983 television interview on a "20/20" show entitled "Growing Up
in Smoke," Anne Browder, a representative of the Tobacco Institute, stated: "The case is still open.
The jury has not come in." When asked "It may not be harmful? You're not convinced?" Browder
answered: "It may be or it may not be. We don't know." 690149518-9531 at 9519-9520 (U.S. Ex.
21,046).

19 Q. How, if at all, is this statement part of Defendants' marketing campaign?

A. In 1983 it was almost 30 years since the Frank Statement and the story remains the same. It is remarkably consistent across companies, individuals, and media. It is in published pamphlets and paid advertising. This statement is part of the public relations effort. The industry positions itself as caring, moral and competent. They seize the position of the most credible, authoritative source of information. They say they have looked high and low for definitive proof, but the only thing
 they can say is "We don't know."

3 Q. Did Defendants continue to make such statements?

4 A. Yes, the story continued into a fourth decade.

5 Q. Can you provide some examples, and briefly explain the purpose of these statements?

6 A. A January 17, 1984 R.J. Reynolds internal memorandum concerning how to answer

7 questions on R.J. Reynolds advertisements relating to smoking and health stated, "We believe, for

8 example, that the case against smoking is not a closed case but an open controversy, as yet

9 unresolved. . . . Much more research is necessary before we will know whether or not smoking

10 causes diseases. Until we do, the issue remains an open controversy." 502276627-6637 at 6627-

11 6628 (U.S. Ex. 20,698).

In a February 2, 1984 television interview with Ted Koppel on the ABC News program 'Nightline," Edward Horrigan, Chairman of the Board for R.J. Reynolds, stated "... science has still failed to establish a causal link ... it is not a closed case we continue to believe that it is

15 an open case and not a closed case It is not known whether cigarettes cause cancer."

16 502371212-1223 at 1215-1216 (U.S. Ex. 20,699).

R.J. Reynolds's advertisement copies contained in a "Public Issues Overview" Presentation
from July 8, 1988 noted: "We at R.J. Reynolds think you will find such evidence very interesting.
Because we think reasonable people who analyze it may come to see this issue not as a closed case,
but as an open controversy.... Like any controversy, this one has more than one side. We hope the
debate will be an open one." 506646968-7008 at 6992 (U.S. Ex. 66,461).
A March 13, 1990 letter from the R.J. Reynolds public relations department (in answer to a

23 letter from an individual with questions about advertising) stated: "The answers to the many

unanswered controversies surrounding smoking- and the fundamental causes of the diseases often
 statistically associated with smoking- we believe can only be determined through much more
 scientific research." 507706398-6399 at 6398 (U.S. Ex. 66,487).

4 This doubt creation campaign was consistently carried out, continuing even to the time of
5 Geoffrey Bible's testimony in the <u>Minnesota</u> trial in 1998.

6 Q. What was the purpose of Defendants' campaign?

7 A. The "continuing controversy" campaign was intended to be an effective marketing tool in 8 deterring people from quitting. Clearly the intent was to create doubt in the mind of smokers 9 making them feel less guilty about smoking and less anxious to guit. The goal of doubt creation 10 was accomplished by using a wide variety of media and public relations efforts. Over the years, the 11 same basic themes were stressed in a consistent fashion. The first theme for the tobacco companies 12 was to tell the public and smokers in particular that: you can trust us. We are "moral people." We 13 want to know truth and we will share our findings with you. The second theme was that the 14 examination of the question was undertaken with vigor. We are spending more than anyone and 15 rigorously seeking the truth. The implication of such extensive, rigorous inquiry was that if there 16 really was a link we would have found it. The third theme was that despite the commitment to the 17 task and the research spending undertaken by the manufacturers on behalf of the smoking public, 18 we just don't know vet. We will keep looking but for now nothing has been proven. These three 19 themes were the foundation of the tobacco companies' extensive campaign to reassure smokers and 20 deter quitting.

21 Q. Was the campaign an effective marketing tool?

A. Yes, and as noted above the tobacco companies recognized it as such, being "brilliantly
conceived and executed."

1 2 3

4

Q.

4.

Defendants Intend Low Tar Brands to Offer "Health Reassurance" To Deter Quitters

The second specific method of deterring quitting you mention was the introduction of

- 5 low tar and nicotine brands. Can you explain? 6 A. Yes. Companies introduced a number of brands and brand extensions lower in tar and 7 nicotine and positioned them as "health reassurance" brands to meet health concerns of smokers. 8 But this was one of the great deceptions in the marketing of cigarettes. 9 **Q**. What are some examples of the companies' low tar and nicotine brands? 10 A. The companies introduced many low tar and nicotine brands over the years. Notable among 11 these were Philip Morris's new Merit brand and its line extension of Marlboro to Lights, Ultra 12 Lights, and other varieties. Other companies also introduced such low tar and nicotine brands, e.g. 13 R.J. Reynolds introduced Vantage, Brown & Williamson introduced Carlton, and Lorillard 14 introduced True. 15 Q. Could you explain why you say this was one of the "great deceptions" in the marketing 16 of cigarettes? 17 Yes. In reality, low tar and nicotine cigarettes offered smokers no differential health impact A. 18 as compared to regular cigarettes. The manufacturers understood this – senior executives from 19 Philip Morris (James Morgan) and R.J. Reynolds (Andrew Schindler) both stated this at the 20 Minnesota trial. However, the tobacco companies' marketing had the impact of creating the belief
- among some smokers that there was a differential health impact, i.e. that low tar/nicotine brands
- 22 were "better for you" and less likely to cause health problems.

Q. Can you cite any specific documents which show that Defendants understood how smokers viewed these low tar/nicotine products?

1 A. Yes. For example, there is a December 1976 Lorillard document entitled "SHF [super high 2 filtration] Cigarette Marketplace: Opportunities Search and Situation Analysis: Volume II." The 3 mid-1970s was the time when low tar and nicotine products became extremely popular. This study 4 of consumers' attitudes found that "Health concerns are the usual reason for switching to a low 5 T&N [tar and nicotine] brand. Such cigarettes are 'better for you' – milder and less irritating now 6 as well as less likely to cause serious problems (later)," and "To many SHF smokers, a low T&N 7 cigarette represents a compromise smoke between a more satisfying smoke and not smoking at all." 8 The document further stated: "Those who smoke low tar and nicotine cigarettes do so because they 9 believe such cigarettes are 'better for you'... smoking them helps reduce (physical) dependence 10 on/addiction to smoking/nicotine; and reduces smoking anxiety, guilt." 84053709-3744 at 3712, 11 3719 (U.S. Ex. 21,073).

12 **O**.

What does this internal document show?

13 This document says quite a lot about low tar and nicotine cigarettes and the impression A. 14 created by Defendants' marketing of them. First is the simple point that Lorillard's research on 15 consumers established that those who smoke low tar brands do so because they believe these 16 cigarettes are "better for you." This is an incorrect belief. The companies knew it was a false belief 17 but sought to build on the misperception rather than correct it. Second, the research showed that 18 smoking low tar and nicotine helped a smoker to reduce guilt about smoking and thus made a 19 smoker less likely to quit. Smoking a "health reassurance" product with its low tar was a 20 "compromise" to justify not quitting. This document shows the deep impact on consumers and why 21 these products were important in deterring quitting.

22 Q. Can you provide another example?

A. Yes. Lorillard's Five Year Plan for 1977-1981 stated: "The structure of the market is
 changing in the direction we forecast in 1976 – toward brands responsive to the cigarette
 controversy." The plan further pointed out: "The success rate of new products. . . is again on the
 uptrend with the emergence of products responsive to very specific and tightly focused concerns
 about the cigarette controversy." 04100641-0706 at 0642, 0646 (U.S. Ex. 74,853).

6 **Q**.

How is this plan important?

A. It shows that in the mid-1970s, Lorillard believed that low tar and nicotine products, being perceived by smokers as responsive to their health concerns, were changing the entire structure of the market. As just discussed, cigarette manufacturers were perpetuating the controversy. They were not denying cigarettes carried negative health impacts, just saying that "we don't know" if they do or not. Now, with the low tar cigarettes, in case you as a smoker are concerned, here is a way to address that concern. These brands were "responsive" to consumers' health concerns and this ability to address these concerns was behind the success of new products.

14

Q. Can you provide another example?

A. Yes. A July 25, 1977 Brown & Williamson study prepared by Hawkins, McCain and
Blumenthal Advertising entitled "Low 'Tar' Satisfaction" found that "[a]lmost all smokers agree
that the primary reason for the acceptance of low 'tar' brands is based on the health reassurance
they seem to offer." 775036039-6067 at 6047 (U.S. Ex. 21,053).

19

Q. Why is this study important?

A. Again, it shows that Defendants knew that smokers accepted the low tar and nicotine brands
due to the "health reassurance" they offered. This was a complement to the doubt creation
campaign. Companies could not prove their product was safe so reassurance was offered by these
"health reassurance" cigarettes.

1 Q. Did this continue?

A. Yes. A November, 1976 study entitled "Lorillard 1976 Switching Study Summary,"
prepared for Lorillard by Marketing Corporation of America found that "low T&N [tar and
nicotine] brands, seem to be satisfying smokers' intellectual T&N concerns." The study noted that
the results "fully support the Lorillard strategy in the 5-year plan (updated 11/15/76) to: 1. Focus
marketing and R&D efforts against brands responsive to the cigarette controversy." 032964826544 at 6485, 6498 (U.S. Ex. 46,455).

8 Q. How do you interpret this study summary?

9 A. It shows that smokers had "intellectual" concerns about tar/nicotine. There were many
10 messages in the environment about the health consequences of cigarettes. As discussed above,
11 many people wanted to quit because of their concerns over health. The Lorillard study showed the
12 role of low tar and nicotine brands in addressing these concerns. It also shows that in 1976,
13 Lorillard planned to focus its marketing on the low tar brands with the foundation of a false premise
14 of being more responsive to consumers' health concerns.

15 **O**

Q. Can you provide another example?

A. Yes. A BATCo memorandum entitled "Year 2000" dated April 4, 1979 forecast that: "Low
tar products will eventually and substantially define the tobacco business. This will serve as an
important mechanism for reassuring smokers." 109883101-3103 (U.S. Ex. 21,518).

19

Q. What is the significance of this document?

20 A. It shows that the false reassurance about health became a fundamental driver of the cigarette

21 market. This creation of a misperception – its "important mechanism for reassuring smokers" – was

so important that BATCO saw the deceptively marketed low tar products as the products which

23 "substantially define the tobacco business."

1 Q. Can you provide another example?

A. Yes. An August 5, 1980 R.J. Reynolds memorandum entitled "Project HR" and marked
"RJR SECRET" from M. D. Shannon to Dr. W. M. Henly and Dr. R. A. Lloyd, all R.J. Reynolds
researchers, described smokers of very low-tar brands as follows: "Victims of pressure from peers
and loved ones to quit or reduce smoking"; "Feelings of guilt about smoking are very strong. . .";
"Many would like to quit but cannot. This tends to fuel their low self-esteem"; "do not feel good
about themselves." 500251567-1570 at 1567-1569 (U.S. Ex. 21,563).

8 Q. What is the significance of this document?

9 A. This document shows that R.J. Reynolds understood that smokers had strong guilt feelings
10 and low tar brands were a way of trying to deal with this guilt, while they were not able to quit
11 smoking.

12 Q. Can you provide other examples?

13 A. Yes. A Brown & Williamson document entitled "Kool Family Utopian Objectives 1979-

14 1985" stated under the heading "Share Objectives" that "Kool must move into the health

15 reassurance segment. . ." 680559149-9162 at 9149 (U.S. Ex. 54,048).

16 A January 23-24, 1984 report by Daniel M. Ennis, John E. Tindall and Lisa Eby, all

17 employees in Philip Morris's Product Evaluation Division, entitled "Product Testing Short Course"

18 noted: "susceptibility to our traditional response to anti-smoking publicity – lower tar – is . . .

decreasing." 2028817401-7576 at 7506 (U.S. Ex. 20,016). This shows that Philip Morris regarded

- 20 low tar brands as a way to deal with negative information about the effects of smoking.
- 21 Q. Can you provide other examples?

22 A. Yes. A March 20, 1984 Philip Morris marketing report entitled "The Cigarette Consumer"

23 described the reason for the success of the low-tar brands: "... motivation [to switch to them] has

1	come	from health issue. People willing to stick with lower tar because they feel are doing
2	thems	selves a favor. Most successful new brands have had low tar/health motivation: Merit."
3	2500	002189-2207 at 2199 (U.S. Ex. 21,460).
4	Q.	What is the significance of this document?
5	A.	This document indicates that Philip Morris's own consumer research showed that those who
6	smok	ed low tar and nicotine cigarettes did so because they perceived them as a way to address the
7	healtl	issue. As of 1984, Philip Morris saw that the reason for most new brands' success was this
8	healtl	n motivation.
9 10 11		5. <u>Defendants Market Low Tar Brands to Offer "Health Reassurance" To</u> <u>Deter Quitters</u>
12	Q.	How did Defendants market low tar and nicotine brands?
13	A.	Defendants marketed them in such a way that customers were reassured these brands were
14	better	for their health than regular cigarettes. In some instances, low tar cigarettes were specifically
15	mark	eted as a substitute for quitting.
16	Q.	Can you provide an example?
17	A.	Yes. A November 29, 1976 Brown & Williamson memorandum from F.E. Latimer to B.L.
18	Broed	eker and M.J. McCue, all Brown & Williamson marketing employees, stated: "Good cigarette
19	adver	tising in the past has given the average smoker a means of justification." 680086039-6044 at
20	6039-	-6040 (U.S. Ex. 20,984).
21	Q.	Can you provide some specific examples of advertisements?
22	A.	Tar levels were trumpeted in advertising and both new brands and line extensions such as
23	Light	s and Ultra-Lights were introduced. Virtually every major brand undertook line extensions
24	and b	y 1980 over 50% of cigarettes sold were "low-tar" (by industry definition "low-tar" was less
25	than	15 milligrams tar on the FTC Method).

1	For example, in 1976 Philip Morris introduced a new brand, Merit, at 9 milligrams Tar with
2	"enriched flavor." Merit formed the basis for line extensions to Merit Ultra at 4 milligrams and
3	later Merit Ultima at 1 milligrams. The three were jointly advertised in a "low, lower, lowest"
4	presentation of the product line. 1002325022-5022 (U.S. Ex. 21,510); (U.S. Ex. 5,087).
5	Similarly, R.J. Reynolds introduced the low-tar Vantage brand in 1971 and later brought out
6	Now with advertising proclaiming it "significantly lower than 98% of all cigarettes sold." (U.S. Ex.
7	3,545); (U.S. Ex. 5,852).
8	Advertisements in the late 1940s and early 1950s were relatively explicit in their health
9	claims. For example, Lorillard advertised Kent with its Micronite filter as removing "7 times more
10	nicotine and tars" and offered demonstrations so "you could see the proof of Kent's health
11	protection." (U.S. Ex. 87,186); (U.S. Ex. 87,187).
12	American Tobacco labeled its Carlton brand as an "unusual new cigarette" which is "so low
13	in 'tar' and nicotine we print test results on all packs and cartons." In 1968, Carlton advertising
14	stressed the fact that it was found lowest in 'tar' by U.S. Government testing and cited its "unique
15	Air-Stream Filter" as the source of its ability to reduce tar down to 4 milligrams (as compared to a
16	then industry average of over 20 milligrams). ATX40397140-7141 (U.S. Ex. 85,020);
17	MNAT00386652-6652 (U.S. Ex. 85,112); (U.S. Ex. 3,028); (U.S. Ex. 88,689).
18	A True cigarette magazine advertisement positioned True as a means of making not only
19	smokers but also those concerned about a smoker's health feel better. For example, a True
20	advertisement copy stated: "My wife bugged me into it, would you believe it? It seemed every time
21	I'd light up a cigarette, my wife would put on that look So, we had one of our little talks
22	Look hon, I said would it make you feel better if I changed to a low tar and nicotine cigarette?
23	She smiled. So I bought a pack of True next morning." 01767161-7161 (U.S. Ex. 74,702).

Another True cigarette advertisement specifically offered True as an alternative to quitting stating:
 "I thought about all I'd read and said to myself, either quit or smoke True. I smoke True."
 03061394-1394 (U.S. Ex. 21,700); (U.S. Ex. 10,447); (U.S. Ex. 4,853). Another True cigarette

4 advertisement copy stated: "I'd heard enough to make me decide one of two things; quit or smoke

5 True. I smoke True." 01408237-8237 (U.S. Ex. 21,808) (U.S. Ex. 87,462).

6 Q. How significant were low tar and nicotine cigarettes to the market?

A. The tobacco companies thought that low tar and nicotine cigarettes were an important
phenomenon in the market. As I mentioned, in 1976, one firm saw these products bringing about a
change in the "structure of the market." Later, another company said these products "will
eventually and substantially define the tobacco business." Thus, a set of products predicated on the
false premise that they are better for you were seen to be a key driver of the market.

12

0.

Were Defendants correct?

A. Yes these two tobacco companies were correct in their judgments that these products would substantially reshape and define the cigarette market. The chart below, labeled as Demonstrative #11, shows the growth of products built on the false premise of being better for you from 1967 to 1996. It shows the percentage of cigarettes sold in the United States of the low tar and nicotine variety, namely those with 15 milligrams or less of tar on the FTC Method. It also shows the percentage of the tobacco companies' advertising and promotional spending dedicated to these brands.

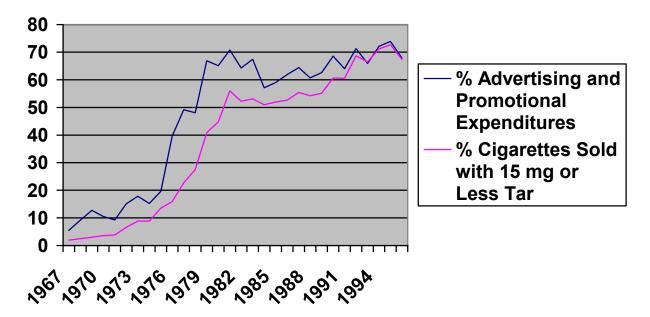
As shown in the chart, the real "boom" time for these cigarettes is the late 1970s. In 1974, manufacturers devoted about 15% of their advertising and promotion dollars to these products. By 1979, this spending grew to 67%. At the time, the percent of sales represented by low tar was only 30%, so spending was disproportionately high on these "health reassurance" brands. These

products, which accounted for less than 15% of cigarette sales in 1975 came to hold the majority of 1

- 2 the market by 1981. As shown, by the mid-1990s both percentage of sales held by low tar brands
- 3 and spending on them were about 70% of the industry total.

4 **Demonstrative #11: Percentage of Low/Tar Nicotine Cigarettes Sold in the United States**

- 5 (1967-1996) and Defendant's Advertising and Promotional Expenditures on These Brands 6
 - (Source: FTC Report to Congress for 1997, pp 24-27 (1999)) (U.S. Exhibit 76,080)



7 8

O. Considering the internal documents and the advertisements you have discussed above,

what is the purpose of Defendants' low tar/nicotine cigarette marketing? 9

10 A. Along with the "continuing controversy" campaign, this is another major effort by the 11 tobacco companies to use marketing for a purpose other than brand switching. Companies' research 12 showed they were successful in creating the false impression among consumers that these products 13 offered a health benefit. The advertising and promotional support behind health reassurance brands 14 was designed to deter smokers from quitting. As referenced above, the tobacco companies knew 15 these products were a mechanism via which a smoker could assuage guilt; smokers saw them as a 16 viable alternative to quitting.

1	Publicly, the tobacco companies often stated the <u>only</u> purpose of their cigarette marketing
2	was to impact adult smokers' brand choice. The tobacco companies contended that their marketing
3	never was intended to impact the number of people smoking at any time. Contrary to these
4	statements, the companies did knowingly influence the number of smokers – both by influencing
5	the starting rate as discussed earlier and quitting rates as set out in this section. Not only did they
6	seek to deter people from quitting – contrary to their public statements – but this health reassurance
7	program was also built on what they knew was a false premise, i.e. that these low tar and nicotine
8	products offered smokers a health benefit.
9	F. <u>Defendants Market to Increase the Consumption Rate</u>
9 10	F.Defendants Market to Increase the Consumption Rate1.Defendants Fought "Negative" Forces to Increase Cigarette Consumption
10	1. <u>Defendants Fought "Negative" Forces to Increase Cigarette Consumption</u>
10 11	1.Defendants Fought "Negative" Forces to Increase Cigarette ConsumptionQ.Let's turn now to another purpose of Defendants' marketing activities. You have
10 11 12	I. Defendants Fought "Negative" Forces to Increase Cigarette Consumption Q. Let's turn now to another purpose of Defendants' marketing activities. You have testified that one of the purposes of Defendants' marketing activities was to impact the

16 influence brand choice, and not how much people smoked.

17 Q. What is the "consumption rate"?

18 A. The consumption rate is the average number of cigarettes smoked in a day by a smoker.

19 Q. What were Defendants' marketing efforts that impacted the consumption rate?

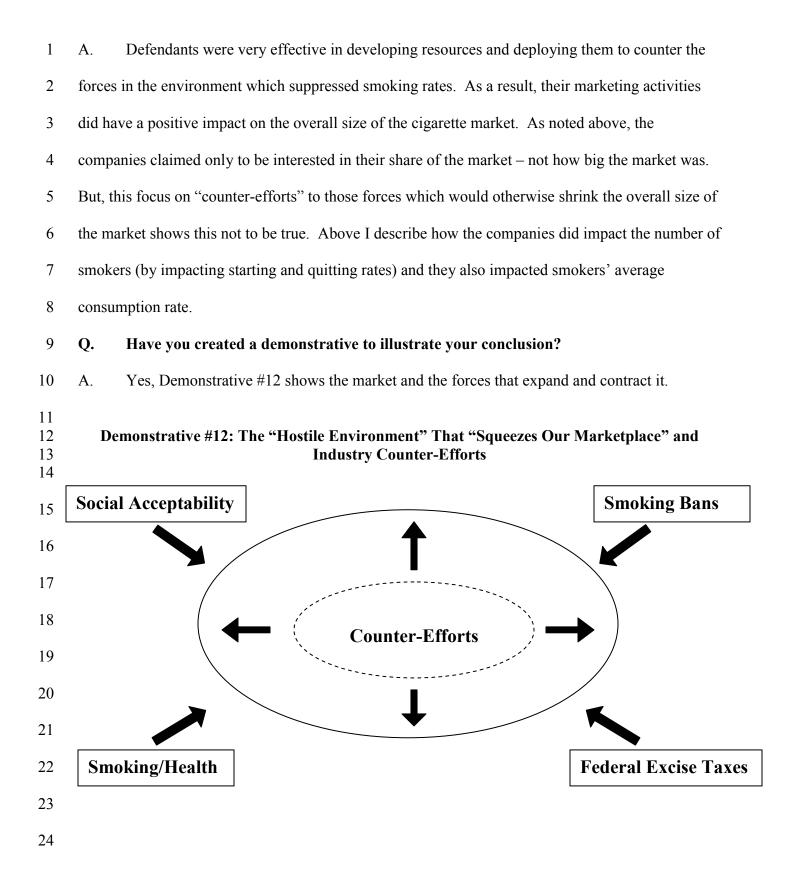
20 A. There were a number of them and I have already described some in relation to other

21 purposes of marketing. As discussed, the tobacco companies sought to decrease smokers' concerns

22 about smoking. There were messages, e.g. from public health authorities, in the environment about

23 negative health consequences. The tobacco companies sought to counter those messages. Smoking

1	bans made it harder for smokers to smoke cigarettes. The tobacco companies fought these. They			
2	also knew from studies that any increase in prices consumers had to pay decreased consumption.			
3	So, they vigorously fought any tax increases. Generally, they tried to make the environment more			
4	accep	oting of smokers.		
5	Q.	What is your support for this conclusion?		
6	A.	Tobacco company documents provide evidence of this effort and impact.		
7	Q.	Has the market for cigarettes grown or declined over time?		
8	A.	Generally, per capita consumption in the United States has been declining. It was		
9	reaso	nably stable from 1963 to 1979. But from 1980 to the late 1990s, it declined pretty steadily to		
10	only	60% of what it was in 1980.		
11	Q.	Does that fact undermine the conclusion that you have stated, that Defendants		
12	atten	npted to and did increase the rate of consumption by smokers?		
13	A.	No.		
14	Q.	Why not?		
15	A.	Because sales would have decreased at an even greater rate if the companies did not		
16	under	rtake their efforts to impact consumption. The key issue is not sales from one year to the next.		
17	Rathe	er, it is to assess the impact the companies' marketing did have. Comparing sales from one		
18	time	period to the next does not really address the question of whether the companies' efforts to		
19	incre	ase the average consumption rate were successful. Overall sales were decreasing over time		
20	due t	o a number of factors such as more information about health issues, increasing retail prices,		
21	and n	nore smoking restrictions. But, given these factors, the marketing activities of the Defendants		
22	still b	poosted consumption rates.		
23	Q.	Did Defendants' marketing effect the size of the cigarette market?		



1

Q. Could you generally explain Demonstrative #12?

2 Α The solid-lined outer oval conceptually represents the size of the market. Based on my 3 review of the tobacco companies' documents, I specify four types of forces perceived by the 4 tobacco companies as "hostile" to their products and smokers' rate of consumption of them. These 5 forces push on or squeeze the outer solid oval making it smaller; contracting it into the inner 6 broken-lined oval unless these forces pressing in are met by counter-efforts pushing out. Looking 7 first at the "hostile" forces, the greater are the health concerns of smokers (shown at the lower left), 8 the less a smoker will smoke and the smaller the market will be. Similarly, moving around the 9 Demonstrative in a clockwise direction, the more negative feedback or decreased social 10 acceptability smokers feel, the greater the number of bans on where and when people can smoke, 11 and the higher the price (due to increased taxes) consumers have to pay, the less a smoker will 12 smoke and the smaller the overall market will be. The tobacco companies' documents show they 13 understood this and wished to counteract each of these "hostile" forces.

Q. Can you provide an example of the "smoking/health" contracting force you show on Demonstrative #12?

A. Yes. For example, a November, 1964 marketing plan prepared by Grey Advertising for
Lorillard entitled "Old Gold Spin Filters 1965 Marketing Plan" noted that "[t]otal dealer purchases
of cigarettes for the first eight months of 1964 totaled 220.2 billion units, 3.7% below year ago sales
... Bi-monthly sales registered their lowest 1964 volume in January-February, reflecting the full
effects of the Surgeon General's Report." 84443158-3221 at 3163 (U.S. Ex. 67,524) (emphasis
added).

22 Q. How is this marketing plan significant?

A. It shows both that Lorillard was concerned about the total volume of cigarettes sold and that
 they saw the negative health messages in the 1964 Report of the Surgeon General as responsible for
 driving sales down.

4 (

Q. Can you provide an example of the "social acceptability" force?

A. Yes, Philip Morris's "R&D Strategic Plan 1971-1975" dated July 15, 1970 cautioned that
"[w]ithout an effective counter-effort by cigaret [sic] makers, there is likely to be an erosion of the
social acceptability of smoking." 1000837808-7813 at 7809 (U.S. Ex. 20,110).

8 Q. What does Philip Morris mean when it refers to the "social acceptability of smoking"?

9 A. It refers to how welcomed cigarette smoking would be in society. Would the public accept 10 smoking as the right of an individual or would some actively discourage the smoking of others? In 11 the early 1970s, a number of people were advocating bans on where smoking could take place. The 12 "social acceptability" of smoking was likely to erode – meaning that it would be less enjoyable for 13 smokers to smoke and the occasions on which they would be inclined to smoke would be fewer.

Q. Does Philip Morris's strategic plan direct what must be done about the "erosion of the social acceptability of smoking"?

A. Yes. Philip Morris specifically sets out that "cigaret makers" had to engage in mounting an
"effective counter-effort."

18 Q. Why would an erosion of "social acceptability" of smoking be of concern to the 19 cigarette manufacturers?

A. Because it had a big impact on their sales revenue. The manufacturers knew this impact in
quantitative terms. At a Brown & Williamson National Sales Management Meeting, Wilson W.
Wyatt, Jr., Manager of Corporate Affairs at Brown & Williamson, remarked: "We must analyze and
combat the hostile environment that surrounds and squeezes our marketplace . . . if we don't have a

positive program, those environmental forces are sure to shrink the marketplace. . ." and "If public
 smoking regulations forced each smoker in this country to reduce consumption by one cigarette per
 day, the loss to our industry would be \$500,000,000 per year." 690144372-4388 at 4374, 4377
 (U.S. Ex. 69,189).

5 **O.** What

What does this statement show?

A. It shows that manufacturers viewed it as a \$500 million per year problem if each smoker
smoked even <u>one less</u> cigarette per day. It also showed that the tobacco companies used the
terminology of a "hostile environment" that "squeezes our marketplace." Demonstrative #12 shows
the conceptualization of the tobacco market being squeezed by four hostile forces.

10 Q. Can you provide another example of Defendants' belief that the "hostile environment"

11 would cause overall industry sales to go down if not effectively countered?

12 A. Yes. A March 29, 1985 Philip Morris document entitled "The Perspective of PM

13 International on Smoking and Health Issues (Text of discussion document used at meeting of top

14 management)" stated: ". . . we must attack the anti-smoking groups. . ." and "While marketing

15 restrictions and public and passive smoking do depress volume, in our experience taxation

16 depresses it much more severely." 2023268329-8337 at 8334, 8336 (U.S. Ex. 26,784);

17 2023268339-8339 (U.S. Ex. 36,997).

18 Q. What is important about this document?

A. It clearly states the view of Philip Morris that restrictions on how they can market their
products, restriction on smoking, and excise taxes "do depress volume." In answer to this, to
protect against this depression in volume, Philip Morris planned to "attack."

22 Q. Did Philip Morris follow up on these "attack" plans?

A. Yes. In a January 6, 1987 memorandum to Stanley Scott, Vice President and Director of
 Corporate Affairs for Philip Morris, entitled "1987-1991 Five Year Plan: Corporate
 Communications," George Knox wrote: "Our primary objective is to affect the context within
 which Philip Morris is considered . . . A collateral responsibility is to neutralize the media as an
 effective delivery vehicle for opposing points of view." 2046874134-4138 at 4134 (U.S. Ex.
 38,562).

7

Q. How does this memorandum inform your conclusions?

8 A. It shows that Philip Morris Corporate Affairs saw its job as influencing the environment for 9 smokers. In short, the attempt was to make the environment less "hostile" to smokers. Corporate 10 Affairs viewed one of its responsibilities to use its influence with the media to make it difficult for 11 opposing views about smoking to be expressed.

12 Q. Is this consistent with other documents?

A. Yes it is. A month later, Philip Morris stated the magnitude of the stakes. The Philip Morris
U.S.A. Five Year Plan 1987-1991 dated February 1987 noted that "[w]hile the anti-tobacco
movement continues to pose an industrywide threat, PM-USA enters the Plan period with
formidable internal assets. . . . These assets position us to achieve long-term volume and profit
growth." The plan also pointed out that: "Importantly, the major threat to PM-USA's long-term
volume and profit growth is the potential impact of anti-smoking initiatives on industry volume."
2024465760-5786 at 5763, 5766 (U.S. Ex. 37,142).

20 **Q.** How is this five year marketing plan significant?

21 A. It shows that the market leader, Philip Morris, did not view fellow tobacco companies as the

22 main threat to achieving its goals. Marketers of competitive cigarettes were not the key problem.

23 Rather, Philip Morris viewed the activity of parties on "anti-smoking initiatives" as the "major

threat" and understood it was critical for them to use their "formidable internal assets" to counter
these forces. Philip Morris felt these assets in which it had invested "positioned" Philip Morris to
be successful in achieving its volume goals. The document shows a specific concern about
"industry volume" which the company publicly professed having no desire or intent to impact.

5

Q. Can you provide an example of smoking bans as a contractive force shown on the upper right of Demonstrative #12?

7 A. Yes. There is an example of both the tobacco companies' concern about smoking bans and 8 how they felt they effectively countered it. The Philip Morris U.S.A. Five Year Plan 1980-1984, 9 dated March 1980, pointed out that "An essential parameter of Philip Morris U.S.A.'s plan is the 10 forecasted stability in total U.S. cigarette industry volume during the 1980-84 period. . . . One of the 11 major negative factors which might affect demand is the continued efforts by antismoking forces 12 In recent years, the tobacco industry has taken a more active stance toward anti-smoking 13 groups.... This approach has met with some success. In 1979, 113 bills were introduced 14 throughout the country which sought to curtail smoking in public places . . . only 8 enacted." 15 2026316735-6797 at 6752 (U.S. Ex. 37,340).

Here is a specific statement that smoking bans are a "negative" factor which could depress
volume. In terms of Demonstrative #12, it shows how the bans pressed inward on the market.
Second, however, it shows the "tobacco industry" (not just Philip Morris) mounted counter-efforts
to reduce the impact of bans. Third, it shows that these industry efforts were very successful as less
than 8% of introduced smoking bans were enacted during 1979.

21 Q. Did other Defendants fight smoking bans?

A. Yes. The R.J. Reynolds Strategic Plan for 1997-1999 stated as one goal of its "External
 Relations/R&D/Marketing Plan" to (among other things) "defend against restrictive, exclusionary
 smoking bans." 520218899-8928 at 8922 (U.S. Ex. 52,500).

4 Q. Can you provide an example of the last contractive force you show at the lower right of
5 the oval in Demonstrative #12 – excise taxes?

6 A. Yes. The Philip Morris PM-USA 1985-1989 Five Year Plan dated January 31, 1985

7 indicated that consumption should stay stable at "25 cigarettes per day," and then listed five

8 "Downside Risks," which were: "Excise taxes"; "Social Acceptability"; "Ambient Smoke Issue";

9 "Smoking in Public Places"; and "Smoking in Work Place." The plan stated: "Strategy and Tactics:

10 The Anti-Smoking Movement: Stem the growing social unacceptability of smoking; Communicate

11 our side of the story – aggressively; Put anti-smoking groups on the defensive." 2043535401-5503

12 at 5415 (U.S. Ex. 38,301).

13 Q. Is there evidence that Philip Morris fought excise tax increases?

A. Yes. A July 8, 1994 Philip Morris draft presentation entitled "CAC Presentation #4"
pointed out that "[t]he immediate implications for our business are clear: if our consumers have
fewer opportunities to enjoy our products, they will use them less frequently." The presentation
also noted: "we've never pulled out the stops on an issue the way we did on FET [Federal Excise
Tax]. We approached the FET the way the Allies approached Normandy Beach on D-Day, as a 'door-die' coordinated assault." 2041183751-3790 at 3752, 3770 (U.S. Ex. 37,924).

20

Q. What does this document show?

A. First, it shows that Defendants knew that smoking bans, meaning fewer opportunities to
smoke, would mean a reduction in the consumption rate. Second, it showed the focus the tobacco
companies put on defeating excise tax increases. Above, I cited a 1985 Philip Morris document in

1 which it noted that excise taxes depress volume "much more severely" than other hostile forces. 2 This document is from 1994 but reflects the belief that, because of the importance to its business, 3 excise taxes were fought with a vigor comparable to the Normandy invasion -a "do-or-die" 4 coordinated assault. 5 О. Is this consistent with other documents? 6 Yes. The PM-USA Five Year Plan Summary for 1995-1999 indicated that: "On the external A. 7 front, PM-USA will mobilize all resources to defeat excise tax increases and anti-tobacco 8 legislation and regulation." 2079001669-1701 at 1671 (U.S. Ex. 45,232). 9 **Q**. Did Philip Morris continue its efforts to impact the size of the market beyond 1995? 10 Yes. The PM-USA Five Year Plan Summary for 1996-2000 stated "we will continue to A. 11 work to defeat excise tax increases at both the State and Federal levels." 2047892284-2451 at 2286 12 (U.S. Ex. 27,011). 13 At the core of your Demonstrative #12, you use the term "counter-efforts." What do 0. 14 you mean by that? 15 A. As the documents cited above show, the companies engaged in a number of activities to respond to and counter the impact of the "hostile" forces as they put it. First, as discussed above, 16 17 they used the "continuing controversy" to create doubt about smoking and health claims. Second, 18 they tried to induce others not to transmit negative health messages. Third, they pressed for 19 "smokers' rights" and accommodation of smoking to boost the social acceptability of smoking -

20 both in the minds of the smokers and other people. Fourth, they fought smoking bans. Fifth, they

21 made "Normandy Invasion" type efforts to defeat excise tax increases.

22 Q. Did the Defendants ever publicly state that these "counter-efforts" to impact industry

23 volume were one purpose of their marketing?

1 A. No. Again, Defendants regularly state that there was one and only one purpose to their 2 marketing – to impact the brand choice of those who already had decided to smoke. Defendants 3 maintain that none of their marketing efforts in any way impact the consumption rate of smokers or 4 the overall size of the cigarette market. They profess they have no concern about the overall size of 5 the market – merely their share of it. But, it is notable above that Philip Morris saw the main 6 challenge to its achievement of its goals not being the other tobacco companies with which it 7 contended for market share, but rather those external forces that could impact industry and Philip 8 Morris volume.

9

2. <u>Defendants Sought to Maximize Industry Volume</u>

10 Q. Is there any other evidence that Defendants attempted to impact the size of the 11 market?

12 A. Yes, the tobacco companies' highest level planning documents show that they were 13 concerned about volume growth as well as share growth. Share refers to the percentage of the total 14 number of cigarettes sold by a firm. Industry volume for a year is the number of people smoking 15 multiplied by the average number of cigarettes smoked by an individual smoker in a year. A 16 company's sales volume is the number of cigarettes it sells and consequently gets revenue from. 17 So, volume sold is the driver of the firms' profits. A concern about volume is a concern about the 18 number of people who are smoking and how much they smoke. While the Defendants publicly 19 claim that they are interested only in share, not the absolute number of cigarettes sold, internal 20 tobacco company documents actually do show a concern with volume i.e. the number of smokers 21 and how much they smoke, as well as share.

Q. Can you give an example of a document showing Defendants' concern with volumegrowth?

A. Yes. R.J. Reynolds's "Salem 1971 Annual Marketing Plan" noted that the "MRD
 [Marketing Research Division] forecasts a 1.6% year ago decline in industry volume during 1971
 ... Salem's business objectives are to generate a volume gain of more than 3.0% and to increase the
 Brand's total share of market by 0.4 share points." 501140435-0494 at 0438 (U.S. Ex. 48,724)
 (emphasis added).

Q. Why do you emphasize the portion of the plan that refers to the "volume gain"?
A. It shows that R.J. Reynolds is not concerned solely about share. Its market research group is
projecting the overall size of the market and Salem's first objective is to increase volume (i.e. the
number of Salem cigarettes sold) by over 3%.

10 Q. Can you provide another example of Defendants' objective to increase volume?

A. Yes. A Philip Morris U.S.A. Tobacco Marketing Five Year Plan dated June 1973
emphasized that "[m]aintaining the momentum of our profit and <u>unit sales growth</u> is our primary
strategic concern." 1005159031-9168 at 9033 (U.S. Ex. 26,207) (emphasis added).

14 Q. How does this plan support your conclusion?

A. Here the company says "unit sales growth" is their "primary" concern. This continued into the next year, when the "Tobacco Strategy" in the Philip Morris U.S.A. 5 Year Plan 1974-1979 dated July 1974 was: "Maintaining the momentum of our <u>unit sales growth</u> and managing our resources to provide increased profit growth is our <u>primary strategic concern.</u>" 2043577432-7492 at 7438 (U.S. Ex. 38,314) (emphasis added). So, contrary, to the tobacco company public statements, which said market share was the only concern, here internally the "primary strategic concern" is "unit sales."

22 Q. Can you provide other examples?

1 A. Yes. The PM-USA 1985-1989 Five Year Plan, dated January 31, 1985 listed as one of the

2 "1985-1989 Five Year Plan Objectives. . . Total <u>volume</u> growth of at least 30 billion units."

3 2043535401-5503 at 3405 (U.S. Ex. 38,301) (emphasis added).

4 And in a September 16, 1986 Philip Morris memorandum entitled "Benson & Hedges 1987

5 Marketing Plan" from Renee V.H. Simons, Brand Manager for Benson & Hedges, to Bob Roper,

6 International Vice President of Marketing at Philip Morris and Rick Stirlen, Director and Brand

7 Manager at Philip Morris, Simons emphasized that "[t]he 1987 Plan was developed specifically to

8 address and moderate the long standing volume weakness on Benson & Hedges." 2043641067-

- 9 1083 at 1067 (U.S. Ex. 38,325) (emphasis added).
- 10 Q. Can you provide another example?

A. Yes. R.J. Reynolds's "1974 Winston Annual Marketing Plan" stated that "[t]he major thrust
of Winston marketing efforts in 1974 will be to establish <u>volume momentum</u> for Winston."

13 502365820-5988 at 5844 (U.S. Ex. 49,126) (emphasis added).

14 **Q.**

What is important about this plan?

A. The "major thrust" of R.J. Reynolds's market efforts is volume not simply market share. So,
their marketing purpose is broader than they state in public. A concern about volume is a concern
about the number of people who are smoking and how many cigarettes they are smoking.

18 Q. Can you provide another example of Defendants' concern with increasing volume?

19 A. Yes. Another R.J. Reynolds Winston Marketing Plan from 1974 listed as the number one

20 objective: "Generate volume momentum for Winston King (Soft Pack/Box) and increase volume

21 momentum for Winston Super King." 501316412-6421 at 6413 (U.S. Ex. 48,831).

22 Q. Can you provide another example of Defendants' concern with increasing volume?

1 Yes. An R.J. Reynolds document entitled "Salem Brand Black Market Promotion Plan" A. 2 from April 1984 planned that the company "[u]tilize in-store retail displays in pack-action outlets to 3 increase national volume" and "[u]tilize targeted black media delivered couponing programs 4 designed to generate volume." 503911939-1949 at 1942 (U.S. Ex. 50,528) (emphasis added). 5 Also, R.J. Reynolds's Salem 1985 Marketing Plan stated that "[i]n 1985, Salem's marketing 6 plan is designed to maximize volume . . . " 503938209-8347 at 8210 (U.S. Ex. 50,529) (emphasis 7 added). 8 **Q**. How are these statements significant? 9 A. Here we see R.J. Reynolds specifying specific marketing actions with an explicitly stated 10 volume goal. 11 0. Can you provide another example of Defendants' concern with increasing volume? 12 A. Switching to Lorillard, its "Newport 1992 Strategic Marketing Plan," dated August 15, 1991 13 listed "To sell incremental volume" as an "Objective" and "Introduce Newport Halfpack" as a 14 "Strategy" to reach this objective. 92011118-1156 at 1147 (U.S. Ex. 22,352) (emphasis added). 15 **Q**. Is it logical for a company to have a volume goal? 16 A. Yes, it is generally. 17 What have you concluded about Defendants' volume goals? **Q**. 18 Defendants continually claimed that their marketing was neither directed to nor impacted the A. 19 number of people who smoked at a given time or how much they smoked. This public position was 20 important for litigation and public relations purposes. But it is contradicted by their internal 21 documents. These quotes just cited are samples from some of their most important planning 22 documents. These plans show that tobacco companies specifically undertook efforts to increase or

prevent a decrease in these volume numbers. Their internal documents stated goals as volume goals
 as well as share goals.

3 4

G. <u>Defendants Use Marketing to Increase Public Perceptions of Corporate</u> <u>"Responsibility"</u>

5 6 **Q.**

2. Can you describe briefly Philip Morris's current Responsible Marketer and

7 Manufacturer Campaign?

8 Basically, this is a Corporate Responsibility campaign. As stated by Thomas Dudreck, A. 9 corporate designee for Leo Burnett, Philip Morris's advertising agency, in his deposition in this 10 case, Philip Morris refers to the Responsible Marketer and Manufacturer Campaign as the 11 "Corporate Responsibility Campaign." The objective was to improve the public's and customers' 12 perceptions of Philip Morris as a company to do business with. Philip Morris saw this as essential 13 for the "success of the business." So, the campaign was directed to business results and its success. 14 Deposition of Thomas Dudreck, United States v. Philip Morris, et al., August 26, 2003, 478:10-15. 15 Q. Dr. Dolan, what is the purpose of Philip Morris's current Responsible Marketer and 16 **Manufacturer Campaign?** 17 A. The purpose of Philip Morris's Responsible Marketer and Manufacturer Campaign is stated 18 clearly in their planning document, i.e. the "communication objective" is "credibility." Philip 19 Morris hoped to create the perception that it was dealing responsibly with its business. As Philip 20 Morris' advertising agency Leo Burnett discussed in its "RMM 2002 Pre-Planning Discussion 21 Work Session" September 21, 2001 memorandum which had the purpose "to develop the 2002 22 RMM communications plan." In this memorandum, Leo Burnett expressed that establishing such 23 credibility and a perception among the public that "things are changing" was necessary "for the 24 sustainability of the business." LB0078164-8179 at 8166 (U.S. Exhibit 58,935).

1	While the campaign did address issues such as "there is no such thing as a safe cigarette"					
2	and information on how to discourage kids from smoking, the objective of the campaign was not to					
3	decrease smoking rates by encouraging people to consider the health consequences or preventing					
4	kids from starting. Discussing these issues was seen by Philip Morris as a means to the end of					
5	establishing credibility for Philip Morris. It is similar to the efforts the tobacco companies made i	n				
6	the continuing controversy to establish the industry as the most credible source of smoking and					
7	health data.					
8	Q. Did Philip Morris stop making public statements that it markets only to adults as par	t				
9	of its Responsible Marketer and Manufacturer Campaign?					
10	A. No.					
11	Q. Did Philip Morris stop making public statements that it has only one purpose for					
12	marketing – to impact brand switching – as part of its Responsible Marketer and					
13	Manufacturer Campaign?					
14	A. No.					
15	Q. What conclusions do you draw from these facts about Philip Morris's Responsible					
16	Marketer and Manufacturer campaign?					
17	A. The Responsible Marketer and Manufacturer Campaign was designed with a business					
18	purpose in mind. In a "PMUSA Communications Strategy" memorandum that identifies the					
19	timeframe as January 2002 through June 2003, the first group that Philip Morris' advertising agen	cy				
20	Leo Burnett lists under "Who" – meaning the target audience for its message of credibility and					
21	responsibility – is "Policy Makers." The second group is "Employees/Families." The third is the					
22	"Media." Philip Morris is trying to boost its reputation with policy makers as a way to influence t	he				
23	future course of the industry and the context in which business is conducted. While the campaign					

included messages on the health impact of cigarettes and youth prevention, the primary desired
 impact of this campaign was neither on smokers or young people. As clearly stated in the internal
 documents, Philip Morris's primary objective was to create credibility for Philip Morris with policy
 makers. LB0078150-8163 at 8150 (U.S. Exhibit 33,165).

5 V. DEFENDANTS' ADAPTATION OF MARKETING PROGRAMS AS MARKET 6 CONDITIONS CHANGE

7 8

Q. Has Defendants' fundamental approach to marketing changed over the years?

9 A. The fundamental approach has been the same, i.e. to use marketing not only to impact brand

10 choice but also to make smoking attractive to "starters," including teenagers, deter smokers from

11 quitting, and boost the consumption rate of smokers. However, the tobacco companies monitored

12 changes in the market and adopted their marketing programs to them. The tobacco companies

13 changed specific elements of their marketing programs, and significantly increased their marketing

14 spending over time.

15 Q. Could you explain how these programs changed?

16 A. Yes. Data from the FTC Report to Congress for 1997 (issued in 1999) provide a good

17 summary of the general trend. This data is shown below in Demonstrative #13.

- 18
- 19

Demonstrative #13: Defendant' Marketing Expenditures

Year	Total Industry	Advertising				Promotions*
	Advertising and	TV	Magazines	Newspaper	Outdoor	
	Promotion Spending in					
	Millions (\$)					
1970	\$361	57%	13.9%	3.9%	2.0%	9.4%
1975	\$491	0%	26.6%	21.3%	17.2%	14.7%
1980	\$1,242	0%	21.4%	24.5%	15.6%	14.4%
1985	\$2,476	0%	16.0%	8.2%	12.1%	22.2%
1990	\$3,992	0%	8.2%	1.8%	9.4%	55.2%
1995	\$4,895	0%	5.1%	.4%	5.6%	65.6%

20 *This is Promotional Allowances + Coupons + Retail Value Added

This chart shows spending from 1970 to 1995 in five-year intervals. It shows total dollars
 spent by the industry and the breakdown by type of spending. Several observations are worth
 making.

First, the tobacco companies' total spending increased dramatically over time. Their
spending of \$4.9 billion in 1995 was ten times the spending of 1975.

6 Second, one can see how dramatically money was moved from one medium to another over 7 time. On January 1, 1971, cigarette advertising was banned from television. In 1970, the tobacco 8 companies spent \$207 million or 57% of the total industry spending on television advertising. The 9 television ban did not cause tobacco company marketing spending to go down however. Rather 10 than reduce overall spending, the tobacco companies reallocated their television budgets to other 11 media. Magazines, Newspaper, and Outdoor (primarily billboards) represented only 19.8% of 12 spending in 1970 when television advertising was permitted. By 1975, this percentage had grown 13 to 65.1%. Despite the television ban, overall spending went up one-third from 1970 to 1975. 14 A Philip Morris executive, James Morgan, noted at the Minnesota trial how the ban on

15 television gave rise to great outdoor advertising on billboards as Philip Morris innovated in the 16 quality of billboard images. The industry's spending on billboards went from \$7 million in 1970 17 when television advertising was permitted to \$84 million in 1975; by 1981, spending for outdoor 18 advertising on billboards was \$228 million, topping the amount spent on television in 1970.

Magazines, Newspaper, and Outdoor were the major areas of investment by manufacturers through 1980. Beginning in 1980, there came to be heavier reliance on promotional activity. This included cents-off coupons, free cigarette deals such as "buy one pack, get one free" and item giveaways such as a free key chain with the purchase of cigarettes. This reliance has grown over time.

Also, the nature of the product changed over time, as the "health reassurance" low tar and 1 2 nicotine brands came to dominate the market.

3 0. What conclusions do you draw from Defendants' evolving marketing as you just have 4 described it?

5 A. The companies were very sophisticated in their marketing, changing all elements of the 6 marketing program. As I noted above, the third stage of a comprehensive marketing program was 7 to adapt continuously as market conditions changed. If one marketing medium was gone, 8 Defendants adeptly moved to another and often increased spending on that new medium 9

10 Are you aware of the agreement Defendants entered with numerous states known as **Q**. 11 the Master Settlement Agreement (MSA)?

12 A. Yes.

exponentially.

13 Did the MSA impact Defendants' marketing practices? 0.

14 A. Yes. Defendants agreed to a number of restrictions on marketing practices. For example, 15 they agreed to stop advertising on billboards. They agreed to stop using cartoons characters in their 16 cigarette brand advertising. Sponsorships were limited. They agreed that retail signs could only be 17 a certain size. Retail establishments selling cigarettes could have advertisements facing outside as 18 long as they were not larger than 14 square feet. Despite these rules, lots of marketing still takes 19 place at the point-of-sale. Such signs and retail promotions and displays are seen by youth today.

20 **Q**.

Under the MSA, did the Defendants agree to any restrictions on the total amount of

21 money that they would spend on marketing?

22 No. In fact, tobacco companies have dramatically increased spending on advertising and A. 23 promotion, and particularly on promotion, since they signed the MSA.

Q. Under the MSA, did Defendants agree to reduce youth smoking by any number or
 percentage?

3 A. No.

4 Q. How would you describe the nature of the limitations Defendants did agree to under
5 the MSA?

A. The tobacco companies agreed to provisions on inputs to the marketing system, i.e. their
marketing activities, but not on the outputs or end results of their marketing efforts, e.g. youth
smoking rates. By inputs, I am referring to the tobacco companies' inputs into the marketing
system – their marketing programs such as point of purchase, product lines, their advertising
communications, and so forth. Outputs would include things like sales and adoption rates by new
customers, the percent of people who have been quitting, who come back into the system, and so
forth.

13 The MSA's restrictions on inputs, i.e. the way companies can engage in marketing, does 14 present challenges to the companies. Because of the MSA, the companies did modify their 15 marketing practices. As they had in the past, however, they were able to draw on their marketing 16 expertise to come up with a revised marketing approach to achieve their objectives or outputs. 17 As James Morgan said in his testimony in Minnesota, the real story of the ban on television 18 advertising is that it was a stimulus to the development of the greatest outdoor campaign ever. If an 19 agreed-to restriction on marketing practices makes marketing less efficient, Defendants could 20 simply substitute additional dollars or effort to compensate for this, as they have in the past. 21 Neither the tobacco companies' spending levels nor outcomes such as the number of teenagers who

continue to take up smoking were addressed by the MSA.

23 Q. Have Defendants continued to market to youth following the Master Settlement

Written Direct: Robert J. Dolan, Ph.D.: US v. PM, 99-cv-02496 (D.D.C.) (GK)

Page 146 of 149

1 Agreement?

2 A. Yes.

3	Q.	Please explain the ways that Defendants continue to market to youth.
4	A.	Youth continued to be exposed to the marketing efforts of Defendants through
5	comn	nunications and promotions at the point of purchase, media advertising for some brands, and
6	mailii	ngs made to people whose age was not verified by a government issued identification on file.
7	Progr	ams such as the Bar Program have a direct impact on 21-and-older people but also had the
8	objec	tive of creating "buzz" which would be felt throughout the population including those of prime
9	smok	ing initiation age.
10	Q.	Does Defendants' marketing impact teenage smoking, including teenagers starting to
11	smok	e and continuing to smoke?
12	A.	Yes.
13	Q.	According to the most recent data you have, at what average age do people start
14	smok	ing?
15	A.	According to the National Survey of Drug Use and Health, in 2001, the average age for
16	startir	ng to smoke was 16.1 years of age. Thus, while specific practices were restricted, there was no
17	chang	ge in a fundamental dynamic of the industry. The majority of beginning smokers were still
18	teena	gers.
19	Q.	According to the most recent data you have, how many teenagers smoke?
20	A.	As of 2003, 24.4% of teenagers smoked. One source of data for smoking by teenagers is the
21	Moni	toring the Future Study from the University of Michigan which tracks the prevalence of

fluctuated, reaching a high of 38.8% in 1976, then dropping to 28.6% in 1989, rising to 36.5% in
 1997, and then falling to 24.4% in 2003.

3 0. Can you take us up to the present day in describing Defendants' marketing over time? 4 А Yes. The trend in tobacco companies' spending on marketing has continued to increase 5 dramatically. Tobacco industry spending of \$2 billion on advertising and promotion in 1980 6 reached \$4 billion in 1988 and then \$6 billion in 1994. After four years around the \$6 billion mark, 7 spending shot up \$11.2 billion by 2001. In 2002, the last year for which data is available, the 8 tobacco companies spent \$12.47 billion, an increase of 11.61% over 2001. The fundamental 9 dynamic of the industry has not changed though. The tobacco companies knew that brand loyalty is 10 a key phenomenon and if someone doesn't start smoking as a teenager, he or she is unlikely to start. 11 The tobacco companies have publicly cited marketing activities such as the Bar Program 12 held in over-21 outlets and using direct mail as ways they can correspond only with current adult 13 customers. But, internal documents show an objective of Philip Morris' Bar Programs was to create 14 a "street buzz" so the impact was to be felt outside the bar on the street. 2070802716-2770 at 2728 15 (U.S. Ex. 89,172). Philip Morris defined this type of marketing as Grassroots marketing and noted 16 its ability "to create face value and 'buzz' on the streets." 2085154625-4626 at 4625 (U.S. Ex.

In addition, tobacco companies' spending on direct mail went from \$39 million to \$134 million over the 1996 to 2001 time period. While the tobacco companies publicly professed that this was a mechanism to address only current customers over the age of 21, they sent many mail pieces to people whose age they really did not know for sure, i.e. they sent mailings to people without a Government issued identification, such as driver's licenses, on file as verification of their age. From 1989 to 2003, Philip Morris sent mailings to 18,847,776 such individuals, including

Written Direct: Robert J. Dolan, Ph.D.: US v. PM, 99-cv-02496 (D.D.C.) (GK)

17

89,173).

9	Q. Thank you, Dr. Dolan.
8	market and deterring others from quitting.
7	increase the value potential customers see in smoking – attracting people including teenagers to the
6	objective of marketing is impacting brand choice while they implement marketing programs which
5	The basics of the business have not changed. Defendants still represent that the only
4	3.2 million such people. (U.S. Ex. 90,002).
3	Williamson sent many pieces of mail to many such people and Lorillard sent 9 million mailings to
2	Morris sent 61 million pieces of mail to 16.6 million such individuals (U.S. Ex. 23,056); Brown &
1	60,973,164 marketing mailings. 3000196023-6025 at 6023 (U.S. Ex. 23,056). In 2002 alone, Philip